

Race 1: SEVEN NEWS Maiden Plate - 800m



Ipswichturfcl

13 January 2024 - 13:24

Track Rating: Soft 5, Weather: Overcast, Rail Position: +4.5m Entire

Section Field		5				Overall 0:45.39 (0:12.99)	600m 0:32.40 (0:10.23)	400m 0:22.17 (0:10.73)	200m 0:11.44 (0:11.44)		Last 600m 0:32.40	
Rank	TAE	B Horse/Jockey	Barrier	Top Speed [km/h]	Fastest Section					Margin		Distance Travelled [m]
1	5	RUNAROUND SUE	1	72.3	0:10.19	0:45.39 [1]	0:32.36 [2]	0:22.17 [1]	0:11.44 [1]	0:45.39	0:32.36	
		Sariah Champkin		600m	600m	(0:13.03)	(0:10.19)	(0:10.73)	(0:11.44)			
2	9	TERMAGANT	9	70.3	0:10.47	0:45.46 [2]	0:31.87 [8]	0:21.40 [6]	0:10.79 [5]	0.3L	0:31.87	+3
		Emily Lang		600m	600m	(0:13.59)	(0:10.47)	(0:10.61)	(0:10.79)			
3	1	MEAN APPROACH	10	70.8	0:10.45	0:45.48 [3]	0:31.90 [7]	0:21.45 [5]	0:10.78 [6]	0.4L	0:31.90	+5
		Scott Galloway		600m	600m	(0:13.58)	(0:10.45)	(0:10.67)	(0:10.78)			
4	6	SO IT BEGINS	5	69.0	0:10.62	0:45.53 [4]	0:32.27 [4]	0:21.65 [4]	0:10.93 [4]	0.6L	0:32.27	+1
		Karl Zechner		600m	600m	(0:13.26)	(0:10.62)	(0:10.72)	(0:10.93)			
5	3	PRIDE OF NALA	3	71.0	0:10.39	0:45.62 [5]	0:32.40 [3]	0:22.01 [3]	0:11.17 [3]	1.1L	0:32.40	-2
		Heidi Gillie		Overall	600m	(0:13.22)	(0:10.39)	(0:10.84)	(0:11.17)			
6	7	VIENNESE LOVER	7	71.3	0:10.43	0:45.78 [6]	0:32.79 [1]	0:22.36 [2]	0:11.48 [2]	1.9L	0:32.79	+0
		Luke Tarrant		600m	600m	(0:12.99)	(0:10.43)	(0:10.88)	(0:11.48)			
7	4	PRINNIE MISS	6	69.6	0:10.59	0:46.08 [7]	0:32.58 [6]	0:21.99 [7]	0:11.26 [7]	3.7L	0:32.58	+3
		Wanderson D'Avila		600m	600m	(0:13.50)	(0:10.59)	(0:10.73)	(0:11.26)			
8	10	RARE AND RELIABLE	4	70.0	0:10.53	0:46.22 [8]	0:32.55 [9]	0:22.02 [8]	0:11.11 [8]	4.5L	0:32.55	+0
		Sean Cormack		600m	600m	(0:13.67)	(0:10.53)	(0:10.91)	(0:11.11)			
9	8	ALLEZBEC	8	69.2	0:10.53	0:46.42 [9]	0:32.37 [10]	0:21.84 [10]	0:11.07 [9]	5.5L	0:32.37	+1
		Micheal Hellyer		400m	600m	(0:14.05)	(0:10.53)	(0:10.77)	(0:11.07)			
10	2	ICEY	2	69.0	0:10.88	0:47.53 [10]	0:34.12 [5]	0:23.24 [9]	0:11.78 [10]	12L	0:34.12	-1
		Kenji Yoshida		600m	600m	(0:13.41)	(0:10.88)	(0:11.46)	(0:11.78)			

Report Created: Sat 13 January 2024 18:12 GMT+1 (Note: Timing is based on position data)

[] Ranking at each section and finish .:-..- No data available at this section

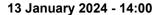
NA

No data available at this section No data available





Race 2: BARRIER REEF POOLS Maiden Handicap - 1680m





Track Rating: Soft 5, Weather: Overcast, Rail Position: +4.5m Entire

Section Field		5				Overall 1:44.37 (0:19.13)	1400m 1:25.24 (0:11.46)	1200m 1:13.78 (0:12.08)	1000m 1:01.70 (0:12.51)	800m 0:49.19 (0:12.32)	600m 0:36.87 (0:12.27)	400m 0:24.60 (0:12.53)	Last 600m 0:36.87	
Rank	TAB	B Horse/Jockey	Barrier	Top Speed [km/h]	Fastest Section									Distance Travelled [m]
1	11	DARK THINKER	11	62.4	0:11.92	1:44.37 [1]	1:24.83 [7]	1:12.87 [9]	1:00.80 [10]	0:48.15 [10]	0:35.87 [9]	0:23.93 [8]	0:35.87	
		Jag Guthmann-Chester		600m	200m	(0:19.54)	(0:11.96)	(0:12.07)	(0:12.65)	(0:12.28)	(0:11.94)	(0:12.01)		
2	3	NEVER BIRD	12	63.5	0:11.68	1:44.38 [2]	1:25.16 [2]	1:13.48 [3]	1:01.34 [3]	0:48.77 [3]	0:36.49 [3]	0:24.29 [3]	0:36.49	-1
		Corey Bayliss		Overall	1400m	(0:19.22)	(0:11.68)	(0:12.14)	(0:12.57)	(0:12.28)	(0:12.20)	(0:12.31)		
3	17	VISCOUNT SYDNEY	5	61.9	0:11.86	1:44.57 [3]	1:24.78 [10]	1:12.91 [10]	1:01.05 [9]	0:48.40 [9]	0:36.07 [10]	0:24.11 [9]	0:36.07	-4
		Savannah McCann		1200m	1200m	(0:19.79)	(0:11.87)	(0:11.86)	(0:12.65)	(0:12.33)	(0:11.96)	(0:12.18)		
4	4	IDEELIC	3	62.6	0:11.71	1:44.62 [4]	1:25.27 [4]	1:13.56 [4]	1:01.52 [5]	0:48.96 [5]	0:36.56 [5]	0:24.34 [6]	0:36.56	-3
		Wanderson D'Avila		Overall	1400m	(0:19.35)	(0:11.71)	(0:12.04)	(0:12.56)	(0:12.40)	(0:12.22)	(0:12.31)		
5	9	SISTINE CHAPEL	6	64.2	0:11.46	1:44.72 [5]	1:25.59 [1]	1:14.13 [1]	1:02.05 [1]	0:49.54 [1]	0:37.22 [1]	0:24.95 [1]	0:37.22	-8
		Casey Waddell		1400m	1400m	(0:19.13)	(0:11.46)	(0:12.08)	(0:12.51)	(0:12.32)	(0:12.27)	(0:12.53)		
6	13	KEEP CALM	7	62.2	0:11.85	1:44.78 [6]	1:24.74 [11]	1:12.87 [11]	1:01.02 [11]	0:48.29 [12]	0:35.99 [12]	0:24.09 [12]	0:35.99	+1
		Elione Chaves		600m	1200m	(0:20.04)	(0:11.87)	(0:11.85)	(0:12.73)	(0:12.30)	(0:11.90)	(0:12.08)		
7	18	ENTERPRISE FUSE	14	62.6	0:11.77	1:44.81 [7]	1:25.32 [6]	1:13.55 [6]	1:01.43 [8]	0:48.84 [8]	0:36.44 [8]	0:24.18 [10]	0:36.44	+2
		Sariah Champkin		Overall	1400m	(0:19.49)	(0:11.77)	(0:12.12)	(0:12.59)	(0:12.40)	(0:12.26)	(0:12.10)		
8	8	NIGHT RULER	8	61.7	0:11.87	1:44.91 [8]	1:24.84 [12]	1:12.97 [12]	1:01.02 [12]	0:48.42 [11]	0:36.15 [11]	0:24.23 [11]	0:36.15	-5
		Chris Whiteley		600m	1400m	(0:20.07)	(0:11.87)	(0:11.95)	(0:12.60)	(0:12.27)	(0:11.92)	(0:12.00)		
9	2	MORE SUCCESS	20	62.8	0:11.65	1:44.96 [9]	1:24.58 [14]	1:12.68 [14]	1:00.72 [14]	0:48.05 [14]	0:35.91 [14]	0:24.26 [13]	0:35.91	-5
		Karl Zechner		600m	600m	(0:20.38)	(0:11.90)	(0:11.96)	(0:12.67)	(0:12.14)	(0:11.65)	(0:12.20)		
10	10	CONNECTIONS	4	62.5	0:11.73	1:45.03 [10]	1:25.44 [8]	1:13.71 [7]	1:01.73 [6]	0:49.13 [7]	0:36.82 [7]	0:24.88 [4]	0:36.82	-2
		Nozi Tomizawa		1200m	1400m	(0:19.59)	(0:11.73)	(0:11.98)	(0:12.60)	(0:12.31)	(0:11.94)	(0:12.27)		

Scratched: Blagny (#6), Sharman Pete (#1), Marlee's Zander (#7), Italian Award (#16), Grandcoeur (#12), Saloon Girl (#19), Another Dime (#15)

Report Created: Sat 13 January 2024 18:12 GMT+1 (Note: Timing is based on position data)

[] Ranking at each section and finish .:-..- No data available at this section

NA No data available





Race 2: BARRIER REEF POOLS Maiden Handicap - 1680m



13 January 2024 - 14:00

Track Rating: Soft 5, Weather: Overcast, Rail Position: +4.5m Entire

Section Field		5				Overall 1:44.37 (0:19.13)	1400m 1:25.24 (0:11.46)	1200m 1:13.78 (0:12.08)	1000m 1:01.70 (0:12.51)	800m 0:49.19 (0:12.32)	600m 0:36.87 (0:12.27)	400m 0:24.60 (0:12.53)	Last 600m 0:36.87	
Rank	TAB	B Horse/Jockey	Barrier	Top Speed [km/h]	Fastest Section									Distance Travelled [m]
11	20	IMPOSING TIGER	17	62.2	0:11.90	1:45.23 [11]	1:24.99 [13]	1:13.06 [13]	1:01.16 [13]	0:48.51 [13]	0:36.24 [13]	0:24.33 [14]	0:36.24	+0
		Kenji Yoshida		600m	1200m	(0:20.24)	(0:11.93)	(0:11.90)	(0:12.65)	(0:12.27)	(0:11.91)	(0:12.13)		
12	21	MICK'S PASSION	1	61.9	0:11.69	1:45.31 [12]	1:25.62 [9]	1:13.93 [8]	1:02.00 [7]	0:49.46 [6]	0:37.14 [6]	0:24.94 [7]	0:37.14	-9
		Noriyuki Masuda		1400m	1400m	(0:19.69)	(0:11.69)	(0:11.93)	(0:12.54)	(0:12.32)	(0:12.20)	(0:12.43)		
13	5	KOTONI	15	64.6	0:11.36	1:45.44 [13]	1:26.12 [3]	1:14.76 [2]	1:02.60 [2]	0:50.02 [2]	0:37.64 [2]	0:25.37 [2]	0:37.64	-4
		Kirk Matheson		1400m	1400m	(0:19.32)	(0:11.36)	(0:12.16)	(0:12.58)	(0:12.38)	(0:12.27)	(0:12.53)		
14	14	TOUCHE	2	62.9	0:11.66	1:46.77 [14]	1:27.37 [5]	1:15.71 [5]	1:03.70 [4]	0:51.15 [4]	0:38.81 [4]	0:26.57 [5]	0:38.81	-9
		Luke Tarrant		1400m	1400m	(0:19.40)	(0:11.66)	(0:12.01)	(0:12.55)	(0:12.34)	(0:12.24)	(0:12.68)		

Scratched: Blagny (#6), Sharman Pete (#1), Marlee's Zander (#7), Italian Award (#16), Grandcoeur (#12), Saloon Girl (#19), Another Dime (#15)







Race 2: BARRIER REEF POOLS Maiden Handicap - 1680m



13 January 2024 - 14:00

Track Rating: Soft 5, Weather: Overcast, Rail Position: +4.5m Entire

 Section
 200m
 Last 600m

 Field Times
 0:12.07 (0:12.07)
 0:36.87

						(0.12.07)				
Rank	TAB	Horse/Jockey	Barrier	Top Speed [km/h]	Fastest Section		Margin			Distance Travelled [n
1	11	DARK THINKER	11	62.4	0:11.92	0:11.92 [4]	1:44.37		0:35.87	
		Jag Guthmann-Chester		600m	200m	(0:11.92)				
2	3	NEVER BIRD	12	63.5	0:11.68	0:11.98 [2]	0.1L		0:36.49	-1
		Corey Bayliss		Overall	1400m	(0:11.98)				
3	17	VISCOUNT SYDNEY	5	61.9	0:11.86	0:11.93 [7]	1.1L		0:36.07	-4
		Savannah McCann		1200m	1200m	(0:11.93)				
4	4	IDEELIC	3	62.6	0:11.71	0:12.03 [5]	1.3L		0:36.56	-3
		Wanderson D'Avila		Overall	1400m	(0:12.03)				
5	9	SISTINE CHAPEL	6	64.2	0:11.46	0:12.42 [1]	1.8L		0:37.22	-8
		Casey Waddell		1400m	1400m	(0:12.42)				
6	13	KEEP CALM	7	62.2	0:11.85	0:12.01 [10]	2.1L		0:35.99	+1
		Elione Chaves		600m	1200m	(0:12.01)				
7	18	ENTERPRISE FUSE	14	62.6	0:11.77	0:12.08 [9]	2.2L		0:36.44	+2
		Sariah Champkin		Overall	1400m	(0:12.08)				
8	8	NIGHT RULER	8	61.7	0:11.87	0:12.23 [8]	2.7L		0:36.15	-5
		Chris Whiteley		600m	1400m	(0:12.23)				
9	2	MORE SUCCESS	20	62.8	0:11.65	0:12.06 [13]	2.9L		0:35.91	-5
		Karl Zechner		600m	600m	(0:12.06)				
10	10	CONNECTIONS	4	62.5	0:11.73	0:12.61 [3]	3.3L		0:36.82	-2
		Nozi Tomizawa		1200m	1400m	(0:12.61)				

Scratched: Blagny (#6), Sharman Pete (#1), Marlee's Zander (#7), Italian Award (#16), Grandcoeur (#12), Saloon Girl (#19), Another Dime (#15)

Report Created: Sat 13 January 2024 18:12 GMT+1 (Note: Timing is based on position data)

[] Ranking at each section and finish .:-..- No data available at this section

NA No data available





Luke Tarrant

Ipswich QLD Professional

Race 2: BARRIER REEF POOLS Maiden Handicap - 1680m



13 January 2024 - 14:00

Track Rating: Soft 5, Weather: Overcast, Rail Position: +4.5m Entire

Section Field		;				200m 0:12.07 (0:12.07)			0:36.87	
Rank	TAB	Horse/Jockey	Barrier	Top Speed [km/h]	Fastest Section		Margin			Distance Travelled [m]
11	20	IMPOSING TIGER	17	62.2	0:11.90	0:12.20 [14]	4.3L		0:36.24	+0
		Kenji Yoshida		600m	1200m	(0:12.20)				
12	21	MICK'S PASSION	1	61.9	0:11.69	0:12.51 [11]	4.7L		0:37.14	-9
		Noriyuki Masuda		1400m	1400m	(0:12.51)				
13	5	KOTONI	15	64.6	0:11.36	0:12.84 [6]	5.5L		0:37.64	-4
		Kirk Matheson		1400m	1400m	(0:12.84)				
14	14	TOUCHE	2	62.9	0:11.66	0:13.89 [12]	13.3L		0:38.81	-9

Scratched: Blagny (#6), Sharman Pete (#1), Marlee's Zander (#7), Italian Award (#16), Grandcoeur (#12), Saloon Girl (#19), Another Dime (#15)

(0:13.89)

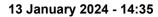
1400m

1400m





Race 3: TAB BENCHMARK 62 Handicap - 1680m





Track Rating: Soft 5, Weather: Overcast, Rail Position: +4.5m Entire

Section Field						Overall 1:41.92 (0:18.56)	1400m 1:23.36 (0:11.54)	1200m 1:11.82 (0:11.51)	1000m 1:00.31 (0:11.89)	800m 0:48.42 (0:12.36)	600m 0:36.06 (0:11.93)	400m 0:24.13 (0:11.89)	Last 600m 0:36.06	
Rank	TAB	Horse/Jockey	Barrier	Top Speed [km/h]	Fastest Section									Distance Travelled [m]
1	12	GRACIE BLUE	1	64.4	0:11.54	1:41.92 [1]	1:22.45 [5]	1:10.91 [5]	0:59.19 [5]	0:47.52 [5]	0:35.59 [5]	0:23.77 [4]	0:35.59	
		Micheal Hellyer		Overall	1400m	(0:19.47)	(0:11.54)	(0:11.72)	(0:11.67)	(0:11.93)	(0:11.82)	(0:11.67)		
2	5	SPIRIT OF BEANS	6	63.6	0:11.51	1:42.07 [2]	1:23.06 [2]	1:11.55 [3]	0:59.92 [3]	0:48.18 [3]	0:35.98 [3]	0:24.16 [2]	0:35.98	+0
		Andrew Mallyon		Overall	1400m	(0:19.01)	(0:11.51)	(0:11.63)	(0:11.74)	(0:12.20)	(0:11.82)	(0:11.77)		
3	4	WEST CORK	5	65.4	0:11.51	1:42.15 [3]	1:23.59 [1]	1:12.05 [1]	1:00.54 [1]	0:48.65 [1]	0:36.29 [1]	0:24.36 [1]	0:36.29	-1
		Nathan Evans		Overall	1200m	(0:18.56)	(0:11.54)	(0:11.51)	(0:11.89)	(0:12.36)	(0:11.93)	(0:12.00)		
4	10	MY WHISTLEBLOWER	13	63.5	0:11.59	1:42.24 [4]	1:21.90 [12]	1:10.30 [12]	0:58.53 [12]	0:46.82 [12]	0:35.14 [12]	0:23.39 [9]	0:35.14	+7
		Boris Thornton		400m	400m	(0:20.34)	(0:11.60)	(0:11.77)	(0:11.71)	(0:11.68)	(0:11.75)	(0:11.59)		
5	2	BETTER YET	7	63.4	0:11.63	1:42.27 [5]	1:23.04 [4]	1:11.41 [4]	0:59.65 [4]	0:47.90 [4]	0:35.98 [4]	0:24.07 [5]	0:35.98	+5
		Emily Lang		Overall	1400m	(0:19.23)	(0:11.63)	(0:11.76)	(0:11.75)	(0:11.92)	(0:11.91)	(0:11.95)		
6	3	IRONSIDE	2	63.3	0:11.62	1:42.48 [6]	1:22.98 [7]	1:11.36 [7]	0:59.62 [7]	0:47.89 [7]	0:35.93 [6]	0:24.08 [6]	0:35.93	+4
		Jake Molloy		1400m	1400m	(0:19.50)	(0:11.62)	(0:11.74)	(0:11.73)	(0:11.96)	(0:11.85)	(0:11.89)		
7	9	ISLA'S DAY	11	63.4	0:11.56	1:42.53 [7]	1:22.76 [8]	1:11.20 [8]	0:59.46 [8]	0:47.76 [8]	0:35.93 [8]	0:24.12 [7]	0:35.93	-1
		Kirk Matheson		Overall	1400m	(0:19.77)	(0:11.56)	(0:11.74)	(0:11.70)	(0:11.83)	(0:11.81)	(0:11.78)		
8	6	THE GOLDEN SOUL	9	63.0	0:11.61	1:42.81 [8]	1:22.98 [10]	1:11.37 [10]	0:59.48 [10]	0:47.67 [10]	0:35.84 [10]	0:23.81 [11]	0:35.84	+4
		Sean Cormack		1400m	1400m	(0:19.83)	(0:11.61)	(0:11.89)	(0:11.81)	(0:11.83)	(0:12.03)	(0:11.73)		
9	7	ALIRAAJ	10	63.5	0:11.55	1:42.86 [9]	1:23.05 [9]	1:11.50 [9]	0:59.76 [9]	0:47.96 [9]	0:36.09 [9]	0:24.16 [8]	0:36.09	+4
		Chris Whiteley		1400m	1400m	(0:19.81)	(0:11.55)	(0:11.74)	(0:11.80)	(0:11.87)	(0:11.93)	(0:11.92)		
10	8	FLASH ZARIZ	8	66.5	0:11.41	1:43.07 [10]	1:24.06 [3]	1:12.65 [2]	1:01.04 [2]	0:49.26 [2]	0:36.99 [2]	0:25.01 [3]	0:36.99	+5
		Montanna Savva		Overall	1400m	(0:19.01)	(0:11.41)	(0:11.61)	(0:11.78)	(0:12.27)	(0:11.98)	(0:12.25)		

Scratched: Sir Randolph (#1)

NA

Report Created: Sat 13 January 2024 18:12 GMT+1 (Note: Timing is based on position data)

[] Ranking at each section and finish No data available at this section

No data available

SCN Saddle cloth number DNF Did not finish Did not track

DNT



Race 3: TAB BENCHMARK 62 Handicap - 1680m

13 January 2024 - 14:35



Track Rating: Soft 5, Weather: Overcast, Rail Position: +4.5m Entire

	Section Field Times Rank TAB Horse/Jockey Barrier Top Speed Fastest					Overall 1:41.92 (0:18.56)	1400m 1:23.36 (0:11.54)	1200m 1:11.82 (0:11.51)	1000m 1:00.31 (0:11.89)	800m 0:48.42 (0:12.36)	600m 0:36.06 (0:11.93)	400m 0:24.13 (0:11.89)	Last 600m 0:36.06	
Rank	TAI	B Horse/Jockey	Barrier	Top Speed [km/h]	Fastest Section									Distance Travelled [m]
11	13	LITTLE JERRY	12	62.6	0:11.59	1:44.09 [11]	1:24.08 [11]	1:12.49 [11]	1:00.62 [11]	0:48.85 [11]	0:37.03 [11]	0:24.90 [12]	0:37.03	+0
		Kenji Yoshida		1400m	1400m	(0:20.01)	(0:11.59)	(0:11.87)	(0:11.77)	(0:11.82)	(0:12.13)	(0:12.24)		
12	11	NICE WATER	3	66.1	0:11.55	1:46.32 [12]	1:26.82 [6]	1:15.27 [6]	1:03.52 [6]	0:51.80 [6]	0:39.72 [7]	0:27.44 [10]	0:39.72	+8
		Yvette Lewis		1400m	1400m	(0:19.50)	(0:11.55)	(0:11.75)	(0:11.72)	(0:12.08)	(0:12.28)	(0:12.70)		

Scratched: Sir Randolph (#1)

Report Created: Sat 13 January 2024 18:12 GMT+1 (Note: Timing is based on position data)

[]

NA

Ranking at each section and finish No data available at this section No data available

SCN DNF





Race 3: TAB BENCHMARK 62 Handicap - 1680m





Track Rating: Soft 5, Weather: Overcast, Rail Position: +4.5m Entire

Section	200m	Last 600m
Field Times	0:12.24	0:36.06
	(0:12.24)	

						,			
Rank	TAB	Horse/Jockey	Barrier	Top Speed [km/h]	Fastest Section		Margin		Distance Travelled [m]
1	12	GRACIE BLUE	1	64.4	0:11.54	0:12.10 [3]	1:41.92	0:35.59	
		Micheal Hellyer		Overall	1400m	(0:12.10)			
2	5	SPIRIT OF BEANS	6	63.6	0:11.51	0:12.39 [1]	0.8L	0:35.98	+0
		Andrew Mallyon		Overall	1400m	(0:12.39)			
3	4	WEST CORK	5	65.4	0:11.51	0:12.36 [2]	1.2L	0:36.29	-1
		Nathan Evans		Overall	1200m	(0:12.36)			
4	10	MY WHISTLEBLOWER	13	63.5	0:11.59	0:11.80 [8]	1.7L	0:35.14	+7
		Boris Thornton		400m	400m	(0:11.80)			
5	2	BETTER YET	7	63.4	0:11.63	0:12.12 [4]	1.9L	0:35.98	+5
		Emily Lang		Overall	1400m	(0:12.12)			
6	3	IRONSIDE	2	63.3	0:11.62	0:12.19 [6]	2.9L	0:35.93	+4
		Jake Molloy		1400m	1400m	(0:12.19)			
7	9	ISLA'S DAY	11	63.4	0:11.56	0:12.34 [5]	3.1L	0:35.93	-1
		Kirk Matheson		Overall	1400m	(0:12.34)			
8	6	THE GOLDEN SOUL	9	63.0	0:11.61	0:12.08 [10]	4.6L	0:35.84	+4
		Sean Cormack		1400m	1400m	(0:12.08)			
9	7	ALIRAAJ	10	63.5	0:11.55	0:12.24 [9]	4.8L	0:36.09	+4
		Chris Whiteley		1400m	1400m	(0:12.24)			
10	8	FLASH ZARIZ	8	66.5	0:11.41	0:12.76 [7]	5.8L	0:36.99	+5
		Montanna Savva		Overall	1400m	(0:12.76)			

Scratched: Sir Randolph (#1)

NA

Report Created: Sat 13 January 2024 18:12 GMT+1 (Note: Timing is based on position data)

[] Ranking at each section and finish
-:---- No data available at this section

No data available at this section No data available





Race 3: TAB BENCHMARK 62 Handicap - 1680m



13 January 2024 - 14:35

Track Rating: Soft 5, Weather: Overcast, Rail Position: +4.5m Entire

Section Field		s				200m 0:12.24 (0:12.24)		Last 600m 0:36.06	
Rank	TAE	B Horse/Jockey	Barrier	Top Speed [km/h]	Fastest Section		Margin		Distance Travelled [m]
11	13	LITTLE JERRY	12	62.6	0:11.59	0:12.66 [11]	11.8L	0:37.03	+0
		Kenji Yoshida		1400m	1400m	(0:12.66)			
12	11	NICE WATER	3	66.1	0:11.55	0:14.74 [12]	24.8L	0:39.72	+8
		Yvette Lewis		1400m	1400m	(0:14.74)			

Scratched: Sir Randolph (#1)

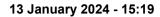
Report Created: Sat 13 January 2024 18:12 GMT+1 (Note: Timing is based on position data)

[] Ranking at each section and finish:---- No data available at this sectionNA No data available





Race 4: GREAT NORTHERN Class 6 Handicap - 1100m





Track Rating: Soft 5, Weather: Overcast, Rail Position: +4.5m Entire

Section Field						Overall 1:03.71 (0:08.18)	1000m 0:55.53 (0:10.49)	800m 0:45.04 (0:10.84)	600m 0:34.20 (0:11.01)	400m 0:23.19 (0:11.22)	200m 0:11.97 (0:11.97)		Last 600m 0:34.20	
Rank	TAB	Horse/Jockey	Barrier	Top Speed [km/h]	Fastest Section							Margin		Distance Travelled [m]
1	4	WIN BURN	3	70.8	0:08.51	1:03.71 [1]	0:55.20 [2]	0:44.76 [2]	0:34.05 [2]	0:23.03 [2]	0:11.77 [2]	1:03.71	0:34.05	
		Jake Molloy		1000m	Overall	(0:08.51)	(0:10.44)	(0:10.71)	(0:11.02)	(0:11.26)	(0:11.77)			
2	2	SHAMROCK LU	1	68.8	0:08.53	1:03.71 [2]	0:55.18 [3]	0:44.48 [4]	0:33.81 [4]	0:22.86 [3]	0:11.67 [3]	0.1L	0:33.81	-3
		Emily Lang		1000m	Overall	(0:08.53)	(0:10.70)	(0:10.67)	(0:10.95)	(0:11.19)	(0:11.67)			
3	9	DESTINY'S REPUBLIC	7	69.8	0:08.18	1:03.71 [3]	0:55.53 [1]	0:45.04 [1]	0:34.20 [1]	0:23.19 [1]	0:11.97 [1]	0.2L	0:34.20	+0
		Micheal Hellyer		1000m	Overall	(0:08.18)	(0:10.49)	(0:10.84)	(0:11.01)	(0:11.22)	(0:11.97)			
4	8	HIDDEN EYES	5	68.5	0:08.54	1:03.87 [4]	0:55.33 [4]	0:44.64 [5]	0:33.80 [6]	0:22.72 [6]	0:11.35 [7]	1L	0:33.80	+1
		Casey Waddell		1000m	Overall	(0:08.54)	(0:10.69)	(0:10.84)	(0:11.08)	(0:11.37)	(0:11.35)			
5	7	COSMIC GOSSIP	2	68.8	0:08.91	1:03.89 [5]	0:54.98 [8]	0:44.12 [7]	0:33.57 [8]	0:22.69 [7]	0:11.52 [5]	1.1L	0:33.57	-4
		Savannah McCann		800m	Overall	(0:08.91)	(0:10.86)	(0:10.55)	(0:10.88)	(0:11.17)	(0:11.52)			
6	5	SPINNING SPIRIT	8	68.9	0:08.58	1:03.98 [6]	0:55.40 [5]	0:44.73 [6]	0:34.01 [5]	0:22.87 [5]	0:11.62 [4]	1.6L	0:34.01	+6
		Alisha Donald		1000m	Overall	(0:08.58)	(0:10.67)	(0:10.72)	(0:11.14)	(0:11.25)	(0:11.62)			
7	1	RENOUF	11	67.9	0:08.89	1:04.26 [7]	0:55.37 [7]	0:44.42 [9]	0:33.74 [9]	0:22.77 [9]	0:11.52 [9]	3.1L	0:33.74	+4
		Sean Cormack		800m	Overall	(0:08.89)	(0:10.95)	(0:10.68)	(0:10.97)	(0:11.25)	(0:11.52)			
8	6	ZOUKINA	4	69.7	0:09.26	1:04.36 [8]	0:55.10 [9]	0:44.54 [8]	0:34.08 [7]	0:23.11 [8]	0:11.76 [8]	3.6L	0:34.08	+3
		Elione Chaves		800m	Overall	(0:09.26)	(0:10.56)	(0:10.46)	(0:10.97)	(0:11.35)	(0:11.76)			
9	11	ZEELUCK	6	71.8	0:08.68	1:04.47 [9]	0:55.79 [6]	0:45.33 [3]	0:34.58 [3]	0:23.54 [4]	0:12.07 [6]	4.1L	0:34.58	+1
		Noriyuki Masuda		1000m	Overall	(0:08.68)	(0:10.46)	(0:10.75)	(0:11.04)	(0:11.47)	(0:12.07)			

Scratched: Kooled (#3), Mehajir (#10)

Report Created: Sat 13 January 2024 18:12 GMT+1 (Note: Timing is based on position data)

[] Ranking at each section and finish .:-..- No data available at this section

No data available

NA





Race 5: SIRROMET QTIS Three-Year-Old BENCHMARK 65 Handicap - 1100m

13 January 2024 - 16:06



Track Rating: Soft 5, Weather: Overcast, Rail Position: +4.5m Entire

Section Field		5				Overall 1:03.47 (0:08.10)	1000m 0:55.37 (0:10.27)	800m 0:45.10 (0:10.64)	600m 0:34.46 (0:11.26)	400m 0:23.20 (0:11.47)	200m 0:11.73 (0:11.73)		Last 600m 0:34.46	
Rank	TAE	B Horse/Jockey	Barrier	Top Speed [km/h]	Fastest Section							Margin		Distance Travelled [m]
1	2	FEMME FATALE	4	70.9	0:08.10	1:03.47 [1]	0:55.37 [1]	0:45.10 [1]	0:34.46 [1]	0:23.20 [1]	0:11.73 [1]	1:03.47	0:34.46	
		Kirk Matheson		1000m	Overall	(0:08.10)	(0:10.27)	(0:10.64)	(0:11.26)	(0:11.47)	(0:11.73)			
2	7	THE PUNISHER	2	69.6	0:08.35	1:03.57 [2]	0:55.22 [5]	0:44.77 [5]	0:34.12 [5]	0:22.95 [5]	0:11.46 [6]	0.5L	0:34.12	+0
		Emily Lang		1000m	Overall	(0:08.35)	(0:10.45)	(0:10.65)	(0:11.17)	(0:11.49)	(0:11.46)			
3	5	HEYOKA	6	70.7	0:08.80	1:03.59 [3]	0:54.79 [9]	0:44.17 [9]	0:33.72 [9]	0:22.64 [9]	0:11.39 [7]	0.6L	0:33.72	+1
		Boris Thornton		1000m	Overall	(0:08.80)	(0:10.62)	(0:10.45)	(0:11.08)	(0:11.25)	(0:11.39)			
4	10	MISS SHU	3	69.0	0:08.55	1:03.70 [4]	0:55.15 [7]	0:44.57 [7]	0:33.97 [7]	0:22.91 [7]	0:11.63 [4]	1.1L	0:33.97	-1
		Scott Galloway		1000m	Overall	(0:08.55)	(0:10.58)	(0:10.60)	(0:11.06)	(0:11.28)	(0:11.63)			
5	14	THE LUCKY ALIEN	1	71.0	0:08.17	1:03.82 [5]	0:55.65 [3]	0:45.35 [3]	0:34.57 [3]	0:23.33 [4]	0:11.90 [2]	1.9L	0:34.57	+0
		Sean Cormack		1000m	Overall	(0:08.17)	(0:10.30)	(0:10.78)	(0:11.24)	(0:11.43)	(0:11.90)			
6	1	BLACK MINTO	11	70.1	0:08.49	1:04.14 [6]	0:55.65 [6]	0:45.11 [6]	0:34.50 [6]	0:23.39 [6]	0:11.82 [8]	3.7L	0:34.50	+4
		Paul Hamblin		800m	Overall	(0:08.49)	(0:10.54)	(0:10.61)	(0:11.11)	(0:11.57)	(0:11.82)			
7	4	BUTT HEADS	9	70.5	0:08.76	1:04.36 [7]	0:55.60 [8]	0:45.01 [8]	0:34.55 [8]	0:23.49 [8]	0:12.03 [9]	5L	0:34.55	+4
		Tahlia Fenlon		1000m	Overall	(0:08.76)	(0:10.59)	(0:10.46)	(0:11.06)	(0:11.46)	(0:12.03)			
8	11	SONG SUNG BLUE	5	70.3	0:08.29	1:04.54 [8]	0:56.25 [4]	0:45.86 [4]	0:35.23 [4]	0:24.08 [3]	0:12.50 [3]	6L	0:35.23	+4
		Shania Willis		1000m	Overall	(0:08.29)	(0:10.39)	(0:10.63)	(0:11.15)	(0:11.58)	(0:12.50)			
9	8	TOUTE SWEET	10	70.3	0:08.99	1:04.59 [9]	0:55.60 [10]	0:44.88 [10]	0:34.53 [10]	0:23.54 [10]	0:12.02 [10]	6.2L	0:34.53	-1
		Luke Tarrant		1000m	Overall	(0:08.99)	(0:10.72)	(0:10.35)	(0:10.99)	(0:11.52)	(0:12.02)			
10	9	PLATINUM LIES	8	71.8	0:08.17	1:04.75 [10]	0:56.58 [2]	0:46.28 [2]	0:35.63 [2]	0:24.38 [2]	0:12.66 [5]	7L	0:35.63	+4
		Tiffani Brooker		1000m	Overall	(0:08.17)	(0:10.30)	(0:10.65)	(0:11.25)	(0:11.72)	(0:12.66)			

Scratched: She's A Rogue (#3), Speedy Grace (#12), In Motion (#6), Revitup Charlie (#13)

Report Created: Sat 13 January 2024 18:12 GMT+1 (Note: Timing is based on position data)

[] Ranking at each section and finish .:-..- No data available at this section

NA No data available

SCN Saddle cloth number
DNF Did not finish

DNT Did not track



Page 11/17



Race 6: SCHWEPPES BENCHMARK 70 Handicap - 1350m





Track Rating: Soft 5, Weather: Overcast, Rail Position: +4.5m Entire

Section Field		.				Overall 1:20.26 (0:11.10)	1200m 1:09.16 (0:11.36)	1000m 0:57.80 (0:11.52)	800m 0:46.28 (0:11.58)	600m 0:34.70 (0:11.49)	400m 0:23.21 (0:11.58)	Last 600m 0:34.70	
Rank	TAB	Horse/Jockey	Barrier	Top Speed [km/h]	Fastest Section								Distance Travelled [m]
1	6	EXPECTANT	13	65.8	0:11.09	1:20.26 [1]	1:08.40 [9]	0:56.54 [9]	0:45.08 [9]	0:33.64 [9]	0:22.42 [8]	0:33.64	
		Georgina Cartwright		400m	400m	(0:11.86)	(0:11.86)	(0:11.46)	(0:11.44)	(0:11.22)	(0:11.09)		
2	12	SLEIGH QUEEN	3	64.6	0:11.28	1:20.32 [2]	1:08.73 [6]	0:57.09 [6]	0:45.63 [6]	0:34.13 [6]	0:22.85 [6]	0:34.13	-5
		Jag Guthmann-Chester		600m	600m	(0:11.59)	(0:11.64)	(0:11.46)	(0:11.50)	(0:11.28)	(0:11.34)		
3	10	TWYFORD	6	65.7	0:11.20	1:20.34 [3]	1:08.82 [5]	0:57.20 [5]	0:45.69 [5]	0:34.17 [5]	0:22.91 [5]	0:34.17	+1
		Andrew Spinks		400m	400m	(0:11.52)	(0:11.62)	(0:11.51)	(0:11.52)	(0:11.26)	(0:11.20)		
4	7	GOLDEEL	2	63.8	0:11.36	1:20.36 [4]	1:09.00 [3]	0:57.43 [4]	0:45.96 [3]	0:34.40 [4]	0:23.02 [4]	0:34.40	-4
		Emily Lang		600m	Overall	(0:11.36)	(0:11.57)	(0:11.47)	(0:11.56)	(0:11.38)	(0:11.47)		
5	13	CRYMENOTEARS	10	64.5	0:11.30	1:20.36 [5]	1:09.06 [2]	0:57.71 [2]	0:46.22 [2]	0:34.67 [2]	0:23.25 [2]	0:34.67	-2
		Luke Tarrant		1200m	Overall	(0:11.30)	(0:11.35)	(0:11.49)	(0:11.55)	(0:11.42)	(0:11.52)		
6	1	NISHIKORI	5	64.0	0:11.36	1:20.68 [6]	1:09.29 [4]	0:57.78 [3]	0:46.27 [4]	0:34.77 [3]	0:23.41 [3]	0:34.77	-2
		Brodie Loy		400m	600m	(0:11.39)	(0:11.51)	(0:11.51)	(0:11.50)	(0:11.36)	(0:11.49)		
7	4	MOTOMISS	12	64.8	0:11.30	1:20.69 [7]	1:08.97 [7]	0:57.22 [7]	0:45.72 [7]	0:34.27 [8]	0:22.97 [7]	0:34.27	+1
		Yvette Lewis		400m	600m	(0:11.72)	(0:11.75)	(0:11.50)	(0:11.45)	(0:11.30)	(0:11.33)		
8	2	LE HEROS	7	64.2	0:11.10	1:20.77 [8]	1:09.67 [1]	0:58.31 [1]	0:46.79 [1]	0:35.21 [1]	0:23.72 [1]	0:35.21	-3
		Heidi Gillie		1200m	Overall	(0:11.10)	(0:11.36)	(0:11.52)	(0:11.58)	(0:11.49)	(0:11.66)		
9	5	WATCH THE CAT	11	63.9	0:11.40	1:21.93 [9]	1:10.07 [8]	0:58.37 [8]	0:46.91 [8]	0:35.51 [7]	0:24.05 [9]	0:35.51	-4
		Elione Chaves		1000m	800m	(0:11.86)	(0:11.70)	(0:11.46)	(0:11.40)	(0:11.46)	(0:11.79)		

Scratched: Hooks (#11), Most Dazzling (#3), Duchess Bree (#14), Crazy Brave (#8), King Of The Desert (#9)

Report Created: Sat 13 January 2024 18:12 GMT+1 (Note: Timing is based on position data)

[] Ranking at each section and finish .:-..- No data available at this section

NA

No data available at this section No data available





Race 6: SCHWEPPES BENCHMARK 70 Handicap - 1350m



13 January 2024 - 16:39

Track Rating: Soft 5, Weather: Overcast, Rail Position: +4.5m Entire

 Section
 200m
 Last 600m

 Field Times
 0:11.63 (0:11.63)
 0:34.70

						(0:11.63)				
Rank	TAB	Horse/Jockey	Barrier	Top Speed [km/h]	Fastest Section		Margin			Distance Travelled [m]
1	6	EXPECTANT	13	65.8	0:11.09	0:11.33 [7]	1:20.26		0:33.64	
		Georgina Cartwright		400m	400m	(0:11.33)				
2	12	SLEIGH QUEEN	3	64.6	0:11.28	0:11.51 [6]	0.3L		0:34.13	-5
		Jag Guthmann-Chester		600m	600m	(0:11.51)				
3	10	TWYFORD	6	65.7	0:11.20	0:11.71 [1]	0.4L		0:34.17	+1
		Andrew Spinks		400m	400m	(0:11.71)				
4	7	GOLDEEL	2	63.8	0:11.36	0:11.55 [5]	0.5L		0:34.40	-4
		Emily Lang		600m	Overall	(0:11.55)				
5	13	CRYMENOTEARS	10	64.5	0:11.30	0:11.73 [2]	0.6L		0:34.67	-2
		Luke Tarrant		1200m	Overall	(0:11.73)				
6	1	NISHIKORI	5	64.0	0:11.36	0:11.92 [4]	2.4L		0:34.77	-2
		Brodie Loy		400m	600m	(0:11.92)				
7	4	MOTOMISS	12	64.8	0:11.30	0:11.64 [8]	2.5L		0:34.27	+1
		Yvette Lewis		400m	600m	(0:11.64)				
8	2	LE HEROS	7	64.2	0:11.10	0:12.06 [3]	3L		0:35.21	-3
		Heidi Gillie		1200m	Overall	(0:12.06)				
9	5	WATCH THE CAT	11	63.9	0:11.40	0:12.26 [9]	9.8L		0:35.51	-4
		Elione Chaves		1000m	800m	(0:12.26)				

Scratched: Hooks (#11), Most Dazzling (#3), Duchess Bree (#14), Crazy Brave (#8), King Of The Desert (#9)

Report Created: Sat 13 January 2024 18:12 GMT+1 (Note: Timing is based on position data)

[] Ranking at each section and finish .:-..- No data available at this section

NA

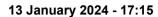
No data available at this section.

No data available





Race 7: RECOVERY RACES 27 JANUARY Class 2 Handicap - 1350m





Track Rating: Soft 5, Weather: Overcast, Rail Position: +4.5m Entire

Section Field		5				Overall 1:19.70 (0:11.22)	1200m 1:08.48 (0:11.14)	1000m 0:57.34 (0:11.47)	800m 0:45.87 (0:11.45)	600m 0:34.42 (0:11.29)	400m 0:23.13 (0:11.26)	Last 600m 0:34.42	
Rank	TAB	Horse/Jockey	Barrier	Top Speed [km/h]	Fastest Section								Distance Travelled [m]
1	8	SMART RECOGNITION	4	66.5	0:11.14	1:19.70 [1]	1:08.48 [1]	0:57.34 [1]	0:45.87 [1]	0:34.42 [1]	0:23.13 [1]	0:34.42	
		Micheal Hellyer		1200m	1200m	(0:11.22)	(0:11.14)	(0:11.47)	(0:11.45)	(0:11.29)	(0:11.26)		
2	14	JENNI INDA JUNGLE	9	65.2	0:11.16	1:19.97 [2]	1:08.66 [3]	0:57.50 [2]	0:46.04 [2]	0:34.56 [2]	0:23.26 [2]	0:34.56	+4
		Georgina Cartwright		1200m	1200m	(0:11.31)	(0:11.16)	(0:11.46)	(0:11.48)	(0:11.30)	(0:11.44)		
3	9	THE PLAYER	11	67.7	0:11.03	1:19.97 [3]	1:08.31 [7]	0:57.28 [4]	0:45.93 [3]	0:34.44 [3]	0:23.18 [3]	0:34.44	+7
		Tahlia Fenlon		1200m	1200m	(0:11.66)	(0:11.03)	(0:11.35)	(0:11.49)	(0:11.26)	(0:11.42)		
4	11	SPIRIT OF GIVING	2	65.3	0:11.25	1:20.02 [4]	1:08.31 [10]	0:56.96 [9]	0:45.61 [8]	0:34.13 [8]	0:22.88 [7]	0:34.13	+2
		Dale Smith		1000m	600m	(0:11.71)	(0:11.35)	(0:11.35)	(0:11.48)	(0:11.25)	(0:11.31)		
5	7	CAVAUP	3	64.6	0:11.28	1:20.29 [5]	1:09.01 [2]	0:57.71 [3]	0:46.22 [4]	0:34.67 [5]	0:23.36 [4]	0:34.67	+5
		Andrew Mallyon		1200m	Overall	(0:11.28)	(0:11.30)	(0:11.49)	(0:11.55)	(0:11.31)	(0:11.41)		
6	5	OZARCH	17	65.2	0:11.32	1:20.31 [6]	1:08.61 [9]	0:57.27 [8]	0:45.70 [9]	0:34.27 [9]	0:22.95 [9]	0:34.27	+12
		Kenji Yoshida		1200m	600m	(0:11.70)	(0:11.34)	(0:11.57)	(0:11.43)	(0:11.32)	(0:11.36)		
7	6	BEAN ROCKING	5	65.0	0:11.26	1:20.46 [7]	1:08.97 [5]	0:57.57 [7]	0:46.08 [6]	0:34.59 [7]	0:23.33 [6]	0:34.59	+6
		Boris Thornton		600m	600m	(0:11.49)	(0:11.40)	(0:11.49)	(0:11.49)	(0:11.26)	(0:11.51)		
8	15	DUCHESS BREE	6	64.6	0:11.31	1:20.92 [8]	1:09.21 [10]	0:57.83 [10]	0:46.29 [10]	0:34.81 [10]	0:23.50 [10]	0:34.81	+5
		Karl Zechner		1000m	600m	(0:11.71)	(0:11.38)	(0:11.54)	(0:11.48)	(0:11.31)	(0:11.43)		
9	10	SARSEN	14	64.5	0:11.32	1:21.16 [9]	1:09.60 [6]	0:58.28 [6]	0:46.76 [7]	0:35.33 [6]	0:23.90 [8]	0:35.33	+7
		Taylor Marshall		1200m	1200m	(0:11.56)	(0:11.32)	(0:11.52)	(0:11.43)	(0:11.43)	(0:11.70)		
10	16	AQUARIUS	8	64.6	0:11.38	1:21.55 [10]	1:09.87 [8]	0:58.38 [11]	0:46.64 [11]	0:35.26 [11]	0:23.81 [11]	0:35.26	+4
		Noriyuki Masuda		800m	800m	(0:11.68)	(0:11.49)	(0:11.74)	(0:11.38)	(0:11.45)	(0:11.63)		

Scratched: Nickelback (#1), Roconono (#3), Dutch Gold (#4), Crazy Brave (#2), Birkin Black (#17), Gleefilly (#13)

Report Created: Sat 13 January 2024 18:12 GMT+1 (Note: Timing is based on position data)

[] Ranking at each section and finish .:-..- No data available at this section

NA No data available

SCN Saddle cloth number
DNF Did not finish
DNT Did not track



Page 14/17



Race 7: RECOVERY RACES 27 JANUARY Class 2 Handicap - 1350m



13 January 2024 - 17:15

Track Rating: Soft 5, Weather: Overcast, Rail Position: +4.5m Entire

Section Field		s				Overall 1:19.70 (0:11.22)	1200m 1:08.48 (0:11.14)	1000m 0:57.34 (0:11.47)	800m 0:45.87 (0:11.45)	600m 0:34.42 (0:11.29)	400m 0:23.13 (0:11.26)	Last 600m 0:34.42	
Rank	TAE	B Horse/Jockey	Barrier	Top Speed [km/h]	Fastest Section								Distance Travelled [m]
11	12	BACK 'EM BLACK	1	65.3	0:11.27	1:21.58 [11]	1:10.14 [4]	0:58.87 [5]	0:47.46 [5]	0:36.02 [4]	0:24.58 [5]	0:36.02	+2
		Wanderson D'Avila		1200m	1200m	(0:11.44)	(0:11.27)	(0:11.41)	(0:11.44)	(0:11.44)	(0:11.94)		

Scratched: Nickelback (#1), Roconono (#3), Dutch Gold (#4), Crazy Brave (#2), Birkin Black (#17), Gleefilly (#13)



NA





Page 15/17



Race 7: RECOVERY RACES 27 JANUARY Class 2 Handicap - 1350m



13 January 2024 - 17:15

Track Rating: Soft 5, Weather: Overcast, Rail Position: +4.5m Entire

Section Field		5				200m 0:11.87 (0:11.87)			Last 600m 0:34.42	
Rank	TAB	B Horse/Jockey	Barrier	Top Speed [km/h]	Fastest Section		Margin			Distance Travelled [m]
1	8	SMART RECOGNITION	4	66.5	0:11.14	0:11.87 [1]	1:19.70		0:34.42	
		Micheal Hellyer		1200m	1200m	(0:11.87)				
2	14	JENNI INDA JUNGLE	9	65.2	0:11.16	0:11.82 [2]	1.6L		0:34.56	+4
		Georgina Cartwright		1200m	1200m	(0:11.82)				
3	9	THE PLAYER	11	67.7	0:11.03	0:11.76 [3]	1.5L		0:34.44	+7
		Tahlia Fenlon		1200m	1200m	(0:11.76)				
4	11	SPIRIT OF GIVING	2	65.3	0:11.25	0:11.57 [5]	1.8L		0:34.13	+2
		Dale Smith		1000m	600m	(0:11.57)				
5	7	CAVAUP	3	64.6	0:11.28	0:11.95 [4]	3.3L		0:34.67	+5
		Andrew Mallyon		1200m	Overall	(0:11.95)				
6	5	OZARCH	17	65.2	0:11.32	0:11.59 [7]	3.4L		0:34.27	+12
		Kenji Yoshida		1200m	600m	(0:11.59)				
7	6	BEAN ROCKING	5	65.0	0:11.26	0:11.82 [6]	4.2L		0:34.59	+6
		Boris Thornton		600m	600m	(0:11.82)				
8	15	DUCHESS BREE	6	64.6	0:11.31	0:12.07 [8]	6.7L		0:34.81	+5
		Karl Zechner		1000m	600m	(0:12.07)				
9	10	SARSEN	14	64.5	0:11.32	0:12.20 [10]	8L		0:35.33	+7
		Taylor Marshall		1200m	1200m	(0:12.20)				
10	16	AQUARIUS	8	64.6	0:11.38	0:12.18 [11]	10.3L		0:35.26	+4
		Noriyuki Masuda		800m	800m	(0:12.18)				

Scratched: Nickelback (#1), Roconono (#3), Dutch Gold (#4), Crazy Brave (#2), Birkin Black (#17), Gleefilly (#13)

Report Created: Sat 13 January 2024 18:12 GMT+1 (Note: Timing is based on position data)

[] Ranking at each section and finish

No data available at this section NA

No data available

SCN Saddle cloth number DNF Did not finish DNT Did not track



Page 16/17



Race 7: RECOVERY RACES 27 JANUARY Class 2 Handicap - 1350m



13 January 2024 - 17:15

Track Rating: Soft 5, Weather: Overcast, Rail Position: +4.5m Entire

Section 200m
Field Times 0:11.87
(0:11.87)

Rank TAB Horse/Jockey Barrier Top Speed Fastest Margin Distance
They had Section

ram	.,	- Horodroodkoy	24	[km/h]	Section				Travelled	
11	12	BACK 'EM BLACK	1	65.3	0:11.27	0:12.64 [9]	10.5L	0:36.02	+2	
		Wanderson D'Avila		1200m	1200m	(0:12.64)				

Scratched: Nickelback (#1), Roconono (#3), Dutch Gold (#4), Crazy Brave (#2), Birkin Black (#17), Gleefilly (#13)





Page 17/17