

Race 1: GIRLS DAY OUT 2 MARCH BENCHMARK 70 Handicap - 1000m



17 February 2024 - 12:48

Track Rating: Soft 7, Weather: Fine, Rail Position: +5m Entire

Sectio Field 1		5				Overall 0:57.68 (0:13.19)	800m 0:44.49 (0:10.83)	600m 0:33.66 (0:10.93)	400m 0:22.73 (0:10.91)	200m 0:11.82 (0:11.82)		Last 600m 0:33.66	
Rank	TAB	B Horse/Jockey	Barrier	Top Speed [km/h]	Fastest Section						Margin		Distance Travelled [m]
1	6	APOPHIS	5	70.2	0:10.56	0:57.68 [1]	0:43.79 [7]	0:33.00 [7]	0:22.33 [6]	0:11.77 [2]	0:57.68	0:33.00	
		Georgina Cartwright		400m	400m	(0:13.89)	(0:10.79)	(0:10.67)	(0:10.56)	(0:11.77)			
2	2	TIKKA READY	9	68.9	0:10.83	0:57.77 [2]	0:44.58 [1]	0:33.75 [1]	0:22.82 [1]	0:11.91 [1]	0.53L	0:33.75	-6
		Yvette Lewis		Overall	800m	(0:13.19)	(0:10.83)	(0:10.93)	(0:10.91)	(0:11.91)			
3	1	HIDDEN WEALTH	7	69.5	0:10.68	0:58.07 [3]	0:44.37 [4]	0:33.62 [4]	0:22.94 [3]	0:12.14 [3]	2.31L	0:33.62	-1
		James Orman		600m	600m	(0:13.70)	(0:10.75)	(0:10.68)	(0:10.80)	(0:12.14)			
4	9	SIR CARTER	3	69.1	0:10.70	0:58.10 [4]	0:44.60 [3]	0:33.90 [2]	0:23.05 [2]	0:12.15 [4]	2.49L	0:33.90	-3
		Mark Du Plessis		800m	800m	(0:13.50)	(0:10.70)	(0:10.85)	(0:10.90)	(0:12.15)			
5	10	INSTAGOOD	6	69.9	0:10.73	0:58.11 [5]	0:44.37 [5]	0:33.54 [5]	0:22.81 [5]	0:12.04 [5]	2.57L	0:33.54	+0
		Angela Jones		600m	600m	(0:13.74)	(0:10.83)	(0:10.73)	(0:10.77)	(0:12.04)			
6	5	ISLAND MAGIC	4	68.5	0:10.77	0:58.37 [6]	0:44.51 [6]	0:33.72 [6]	0:22.95 [7]	0:12.05 [6]	4.09L	0:33.72	-5
		Bailey Wheeler		400m	600m	(0:13.86)	(0:10.79)	(0:10.77)	(0:10.90)	(0:12.05)			
7	8	BAIYKA	8	68.6	0:10.72	0:58.41 [7]	0:44.29 [8]	0:33.47 [8]	0:22.75 [8]	0:11.88 [8]	4.31L	0:33.47	-4
		Nikita Beriman		600m	600m	(0:14.12)	(0:10.82)	(0:10.72)	(0:10.87)	(0:11.88)			
8	3	RUBINOCCHI	2	67.6	0:10.88	0:58.58 [8]	0:45.23 [2]	0:34.35 [3]	0:23.31 [4]	0:12.26 [7]	5.32L	0:34.35	-6
		Cejay Graham		800m	800m	(0:13.35)	(0:10.88)	(0:11.04)	(0:11.05)	(0:12.26)			

Scratched: Hakkai Maru (#4), Another Spirit (#7)

Report Created: Sat 17 February 2024 18:21 GMT+ (Note: Timing is based on position data)

[] Ranking at each section and finish No data available at this section

No data available

NA





Race 2: STRADBROKE SEASON ON SALE NOW Class 3 Handicap - 1825m

17 February 2024 - 13:23



Track Rating: Soft 7, Weather: Fine, Rail Position: +5m Entire

Section Field		s				Overall 1:54.36 (0:16.22)	1600m 1:38.14 (0:12.96)	1400m 1:25.18 (0:13.12)	1200m 1:12.06 (0:13.05)	1000m 0:59.01 (0:12.59)	800m 0:46.42 (0:12.12)	600m 0:34.30 (0:11.42)	Last 600m 0:34.30	
Rank	TAE	3 Horse/Jockey	Barrier	Top Speed [km/h]	Fastest Section									Distance Travelled [m]
1	4	FLEUR DU MONDE	2	66.9	0:11.14	1:54.36 [1]	1:37.83 [2]	1:24.99 [2]	1:11.91 [2]	0:58.90 [2]	0:46.34 [2]	0:34.23 [2]	0:34.23	
		Mark Du Plessis		400m	400m	(0:16.53)	(0:12.84)	(0:13.08)	(0:13.01)	(0:12.56)	(0:12.11)	(0:11.35)		
2	5	BELLA TIVACI	3	66.9	0:11.03	1:54.50 [2]	1:37.81 [3]	1:24.88 [3]	1:11.81 [3]	0:58.84 [3]	0:46.21 [3]	0:34.01 [4]	0:34.01	-9
		Angela Jones		400m	400m	(0:16.69)	(0:12.93)	(0:13.07)	(0:12.97)	(0:12.63)	(0:12.20)	(0:11.42)		
3	1	AIN'T HE GRAND	7	67.2	0:11.02	1:54.69 [3]	1:37.42 [7]	1:24.74 [6]	1:11.54 [7]	0:58.63 [6]	0:46.06 [6]	0:34.04 [6]	0:34.04	+0
		Bailey Wheeler		400m	400m	(0:17.27)	(0:12.68)	(0:13.20)	(0:12.91)	(0:12.57)	(0:12.02)	(0:11.42)		
4	3	ELLA TE AMA	1	66.0	0:11.31	1:54.84 [4]	1:38.62 [1]	1:25.66 [1]	1:12.54 [1]	0:59.49 [1]	0:46.90 [1]	0:34.78 [1]	0:34.78	-11
		Andrew Mallyon		400m	400m	(0:16.22)	(0:12.96)	(0:13.12)	(0:13.05)	(0:12.59)	(0:12.12)	(0:11.53)		
5	7	IRISH KNIGHT	5	66.1	0:11.08	1:54.84 [5]	1:37.88 [5]	1:25.11 [5]	1:12.02 [4]	0:59.03 [5]	0:46.31 [5]	0:34.19 [5]	0:34.19	-7
		Raymond Spokes		400m	400m	(0:16.96)	(0:12.77)	(0:13.09)	(0:12.99)	(0:12.72)	(0:12.12)	(0:11.32)		
6	2	MASCARET	4	66.3	0:11.15	1:54.95 [6]	1:38.01 [4]	1:25.24 [4]	1:12.13 [5]	0:59.19 [4]	0:46.62 [4]	0:34.54 [3]	0:34.54	-1
		Martin Harley		400m	400m	(0:16.94)	(0:12.77)	(0:13.11)	(0:12.94)	(0:12.57)	(0:12.08)	(0:11.45)		
7	8	WILLNOTQUIT	6	67.1	0:10.97	1:55.15 [7]	1:37.89 [6]	1:25.16 [7]	1:12.05 [6]	0:59.01 [7]	0:46.50 [7]	0:34.48 [7]	0:34.48	-6
		Samantha Collett		400m	400m	(0:17.26)	(0:12.73)	(0:13.11)	(0:13.04)	(0:12.51)	(0:12.02)	(0:11.62)		
8	9	IRISH SALLY	9	66.2	0:11.11	1:55.47 [8]	1:38.02 [8]	1:25.27 [8]	1:12.07 [8]	0:59.20 [8]	0:46.64 [8]	0:34.73 [8]	0:34.73	-1
		Karl Zechner		400m	400m	(0:17.45)	(0:12.75)	(0:13.20)	(0:12.87)	(0:12.56)	(0:11.91)	(0:11.48)		

Scratched: Disputed River (#6)

NA

Report Created: Sat 17 February 2024 18:21 GMT+ (Note: Timing is based on position data)

[] Ranking at each section and finish .:-..- No data available at this section

No data available at this s
No data available





Race 2: STRADBROKE SEASON ON SALE NOW Class 3 Handicap - 1825m

17 February 2024 - 13:23



Track Rating: Soft 7, Weather: Fine, Rail Position: +5m Entire

Section Field		S				400m 0:22.88 (0:11.14)	200m 0:11.74 (0:11.74)			Last 600m 0:34.30	
Rank	TAB	B Horse/Jockey	Barrier	Top Speed [km/h]	Fastest Section			Margin			Distance Travelled [m]
1	4	FLEUR DU MONDE	2	66.9	0:11.14	0:22.88 [1]	0:11.74 [1]	1:54.36		0:34.23	
		Mark Du Plessis		400m	400m	(0:11.14)	(0:11.74)				
2	5	BELLA TIVACI	3	66.9	0:11.03	0:22.59 [4]	0:11.56 [3]	0.78L		0:34.01	-9
		Angela Jones		400m	400m	(0:11.03)	(0:11.56)				
3	1	AIN'T HE GRAND	7	67.2	0:11.02	0:22.62 [6]	0:11.60 [6]	1.9L		0:34.04	+0
		Bailey Wheeler		400m	400m	(0:11.02)	(0:11.60)				
4	3	ELLA TE AMA	1	66.0	0:11.31	0:23.25 [2]	0:11.94 [2]	2.77L		0:34.78	-11
		Andrew Mallyon		400m	400m	(0:11.31)	(0:11.94)				
5	7	IRISH KNIGHT	5	66.1	0:11.08	0:22.87 [5]	0:11.79 [5]	2.83L		0:34.19	-7
		Raymond Spokes		400m	400m	(0:11.08)	(0:11.79)				
6	2	MASCARET	4	66.3	0:11.15	0:23.09 [3]	0:11.94 [4]	3.45L		0:34.54	-1
		Martin Harley		400m	400m	(0:11.15)	(0:11.94)				
7	8	WILLNOTQUIT	6	67.1	0:10.97	0:22.86 [8]	0:11.89 [7]	4.63L		0:34.48	-6
		Samantha Collett		400m	400m	(0:10.97)	(0:11.89)				
8	9	IRISH SALLY	9	66.2	0:11.11	0:23.25 [7]	0:12.14 [8]	6.49L		0:34.73	-1
		Karl Zechner		400m	400m	(0:11.11)	(0:12.14)				

Scratched: Disputed River (#6)

NA

Report Created: Sat 17 February 2024 18:21 GMT+ (Note: Timing is based on position data)

[] Ranking at each section and finish
---- No data available at this section

No data available at this section No data available





Race 3: MOUNT FRANKLIN BENCHMARK 78 Handicap - 2200m

17 February 2024 - 13:58



Track Rating: Soft 7, Weather: Fine, Rail Position: +5m Entire

Section Field		:				Overall 2:22.40 (0:16.53)	2000m 2:05.87 (0:13.41)	1800m 1:52.46 (0:13.35)	1600m 1:39.11 (0:13.34)	1400m 1:25.77 (0:12.95)	1200m 1:12.82 (0:12.36)	1000m 1:00.46 (0:12.93)	Last 600m 0:35.54	
Rank	TAB	Horse/Jockey	Barrier	Top Speed [km/h]	Fastest Section									Distance Travelled [m]
1	5	FLYING JOY	4	64.2	0:11.38	2:22.40 [1]	2:05.58 [2]	1:52.33 [3]	1:38.95 [3]	1:25.56 [3]	1:12.61 [4]	1:00.30 [3]	0:35.29	
		Cejay Graham		400m	400m	(0:16.82)	(0:13.25)	(0:13.38)	(0:13.39)	(0:12.95)	(0:12.31)	(0:12.84)		
2	9	CLYDE	8	64.1	0:11.43	2:22.42 [2]	2:04.92 [6]	1:51.70 [7]	1:38.53 [6]	1:25.34 [5]	1:12.79 [2]	1:00.38 [2]	0:35.30	+3
		Marnu Potgieter		400m	400m	(0:17.50)	(0:13.22)	(0:13.17)	(0:13.19)	(0:12.55)	(0:12.41)	(0:12.97)		
3	8	BEDFORD SQUARE	6	64.5	0:11.52	2:22.55 [3]	2:05.61 [3]	1:52.55 [2]	1:39.20 [2]	1:25.78 [2]	1:12.83 [3]	1:00.31 [4]	0:35.51	+6
		Damien Thornton		600m	600m	(0:16.94)	(0:13.06)	(0:13.35)	(0:13.42)	(0:12.95)	(0:12.52)	(0:12.84)		
4	7	UNCOMMON VALOUR	5	65.6	0:11.45	2:22.69 [4]	2:04.00 [11]	1:50.90 [11]	1:37.85 [11]	1:24.80 [11]	1:11.85 [10]	0:59.46 [10]	0:35.15	-1
		Ryan Maloney		600m	400m	(0:18.69)	(0:13.10)	(0:13.05)	(0:13.05)	(0:12.95)	(0:12.39)	(0:12.34)		
5	4	DENILIQUIN	1	64.2	0:11.59	2:22.86 [5]	2:05.24 [7]	1:52.15 [6]	1:38.94 [7]	1:25.64 [7]	1:12.72 [6]	1:00.28 [7]	0:36.00	+3
		Michael Rodd		800m	600m	(0:17.62)	(0:13.09)	(0:13.21)	(0:13.30)	(0:12.92)	(0:12.44)	(0:12.56)		
6	10	DEMARCAY	3	63.8	0:11.63	2:22.96 [6]	2:05.81 [4]	1:52.64 [4]	1:39.17 [5]	1:25.80 [6]	1:12.81 [7]	1:00.39 [6]	0:35.72	-1
		Mark Du Plessis		400m	400m	(0:17.15)	(0:13.17)	(0:13.47)	(0:13.37)	(0:12.99)	(0:12.42)	(0:12.67)		
7	1	IOWA	11	63.5	0:11.60	2:23.00 [7]	2:06.47 [1]	1:53.06 [1]	1:39.71 [1]	1:26.37 [1]	1:13.42 [1]	1:01.06 [1]	0:36.14	-4
		Bailey Wheeler		400m	600m	(0:16.53)	(0:13.41)	(0:13.35)	(0:13.34)	(0:12.95)	(0:12.36)	(0:12.93)		
8	11	AMALGAMATION	2	63.8	0:11.59	2:23.10 [8]	2:05.27 [10]	1:52.06 [9]	1:38.78 [9]	1:25.57 [8]	1:12.41 [9]	0:59.99 [9]	0:35.41	+1
		Robbie Dolan		600m	400m	(0:17.83)	(0:13.21)	(0:13.28)	(0:13.21)	(0:13.16)	(0:12.42)	(0:12.48)		
9	3	CHERNAK	10	64.9	0:11.47	2:23.15 [9]	2:05.39 [8]	1:52.17 [8]	1:38.97 [8]	1:25.59 [9]	1:12.61 [8]	1:00.19 [8]	0:35.50	+11
		James Orman		600m	600m	(0:17.76)	(0:13.22)	(0:13.20)	(0:13.38)	(0:12.98)	(0:12.42)	(0:12.59)		
10	2	CHAYSE 'N' ARTIE	9	64.8	0:11.47	2:23.29 [10]	2:05.51 [9]	1:52.05 [10]	1:38.62 [10]	1:25.41 [10]	1:12.40 [11]	0:59.98 [11]	0:35.42	+7
		Boris Thornton		400m	600m	(0:17.78)	(0:13.46)	(0:13.43)	(0:13.21)	(0:13.01)	(0:12.42)	(0:12.55)		

Report Created: Sat 17 February 2024 18:21 GMT+ (Note: Timing is based on position data)

[] Ranking at each section and finish No data available at this section

NA

No data available

SCN Saddle cloth number DNF Did not finish Did not track

DNT



Page 4/19



Race 3: MOUNT FRANKLIN BENCHMARK 78 Handicap - 2200m

BRISBANE RACING CLUB

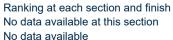
17 February 2024 - 13:58

Track Rating: Soft 7, Weather: Fine, Rail Position: +5m Entire

Sect Field		nes					Overall 2:22.40 (0:16.53)	2000m 2:05.87 (0:13.41)	1800m 1:52.46 (0:13.35)	1600m 1:39.11 (0:13.34)	1400m 1:25.77 (0:12.95)	1200m 1:12.82 (0:12.36)	1000m 1:00.46 (0:12.93)	Last 600m 0:35.54	
Ran	k T	AB	Horse/Jockey	Barrier	Top Speed [km/h]	Fastest Section									Distance Travelled [m]
11		6	SIR LAMORAK	7	64.2	0:11.57	2:24.01 [11]	2:06.70 [5]	1:53.51 [5]	1:40.33 [4]	1:27.02 [4]	1:14.05 [5]	1:01.52 [5]	0:36.69	-2
			Andrew Mallyon		600m	600m	(0:17.31)	(0:13.19)	(0:13.18)	(0:13.31)	(0:12.97)	(0:12.53)	(0:12.88)		







SCN DNF

Saddle cloth number

Did not finish

DNF Did not finishDNT Did not track





Race 3: MOUNT FRANKLIN BENCHMARK 78 Handicap - 2200m

BRISBANE RACING CLUB

17 February 2024 - 13:58

Track Rating: Soft 7, Weather: Fine, Rail Position: +5m Entire

Section Field		s				800m 0:47.53 (0:11.99)	600m 0:35.54 (0:11.59)	400m 0:23.95 (0:11.67)	200m 0:12.28 (0:12.28)		Last 600m 0:35.54	
Rank	TAE	3 Horse/Jockey	Barrier	Top Speed [km/h]	Fastest Section					Margin		Distance Travelled [m]
1	5	FLYING JOY	4	64.2	0:11.38	0:47.46 [2]	0:35.29 [4]	0:23.66 [4]	0:12.28 [1]	2:22.40	0:35.29	
		Cejay Graham		400m	400m	(0:12.17)	(0:11.63)	(0:11.38)	(0:12.28)			
2	9	CLYDE	8	64.1	0:11.43	0:47.41 [3]	0:35.30 [5]	0:23.62 [5]	0:12.19 [4]	0.16L	0:35.30	+3
		Marnu Potgieter		400m	400m	(0:12.11)	(0:11.68)	(0:11.43)	(0:12.19)			
3	8	BEDFORD SQUARE	6	64.5	0:11.52	0:47.47 [4]	0:35.51 [3]	0:23.99 [3]	0:12.29 [5]	0.92L	0:35.51	+6
		Damien Thornton		600m	600m	(0:11.96)	(0:11.52)	(0:11.70)	(0:12.29)			
4	7	UNCOMMON VALOUR	5	65.6	0:11.45	0:47.12 [9]	0:35.15 [8]	0:23.63 [8]	0:12.18 [6]	1.72L	0:35.15	-1
		Ryan Maloney		600m	400m	(0:11.97)	(0:11.52)	(0:11.45)	(0:12.18)			
5	4	DENILIQUIN	1	64.2	0:11.59	0:47.72 [5]	0:36.00 [1]	0:24.41 [1]	0:12.65 [3]	2.7L	0:36.00	+3
		Michael Rodd		800m	600m	(0:11.72)	(0:11.59)	(0:11.76)	(0:12.65)			
6	10	DEMARCAY	3	63.8	0:11.63	0:47.72 [6]	0:35.72 [6]	0:24.08 [6]	0:12.45 [7]	3.33L	0:35.72	-1
		Mark Du Plessis		400m	400m	(0:12.00)	(0:11.64)	(0:11.63)	(0:12.45)			
7	1	IOWA	11	63.5	0:11.60	0:48.13 [1]	0:36.14 [2]	0:24.54 [2]	0:12.80 [2]	3.56L	0:36.14	-4
		Bailey Wheeler		400m	600m	(0:11.99)	(0:11.60)	(0:11.74)	(0:12.80)			
8	11	AMALGAMATION	2	63.8	0:11.59	0:47.51 [10]	0:35.41 [10]	0:23.81 [10]	0:12.22 [10]	4.16L	0:35.41	+1
		Robbie Dolan		600m	400m	(0:12.10)	(0:11.60)	(0:11.59)	(0:12.22)			
9	3	CHERNAK	10	64.9	0:11.47	0:47.60 [8]	0:35.50 [9]	0:24.03 [9]	0:12.39 [8]	4.41L	0:35.50	+11
		James Orman		600m	600m	(0:12.10)	(0:11.47)	(0:11.64)	(0:12.39)			
10	2	CHAYSE 'N' ARTIE	9	64.8	0:11.47	0:47.43 [11]	0:35.42 [11]	0:23.95 [11]	0:12.39 [11]	5.25L	0:35.42	+7
		Boris Thornton		400m	600m	(0:12.01)	(0:11.47)	(0:11.56)	(0:12.39)			

Report Created: Sat 17 February 2024 18:21 GMT+ (Note: Timing is based on position data)

[] Ranking at each section and finish .:-..- No data available at this section

NA No data available





Race 3: MOUNT FRANKLIN BENCHMARK 78 Handicap - 2200m



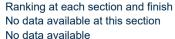
17 February 2024 - 13:58

Track Rating: Soft 7, Weather: Fine, Rail Position: +5m Entire

	ection ield T						800m 0:47.53 (0:11.99)	600m 0:35.54 (0:11.59)	400m 0:23.95 (0:11.67)	200m 0:12.28 (0:12.28)		Last 600m 0:35.54	
ı	Rank	TAB	Horse/Jockey	Barrier	Top Speed [km/h]	Fastest Section					Margin		Distance Travelled [m]
	11	6	SIR LAMORAK	7	64.2	0:11.57	0:48.64 [7]	0:36.69 [7]	0:25.12 [7]	0:13.21 [9]	9.51L	0:36.69	-2
			Andrew Mallyon		600m	600m	(0:11.95)	(0:11.57)	(0:11.91)	(0:13.21)			







SCN Saddle cloth number

DNF Did not finishDNT Did not track





Race 4: XXXX Fillies and Mares BENCHMARK 78 Handicap - 1200m

17 February 2024 - 14:32



Track Rating: Soft 7, Weather: Fine, Rail Position: +5m Entire

Section Field		S				Overall 1:11.01 (0:13.62)	1000m 0:57.39 (0:11.46)	800m 0:45.93 (0:11.73)	600m 0:34.20 (0:11.22)	400m 0:22.98 (0:10.95)	200m 0:12.03 (0:12.03)		Last 600m 0:34.20	
Rank	TAB	B Horse/Jockey	Barrier	Top Speed [km/h]	Fastest Section							Margin		Distance Travelled [m]
1	6	BLUE SPINEL	7	67.4	0:10.96	1:11.01 [1]	0:56.85 [6]	0:45.25 [6]	0:33.83 [6]	0:22.74 [5]	0:11.78 [4]	1:11.01	0:33.83	
		Angela Jones		600m	400m	(0:14.16)	(0:11.60)	(0:11.42)	(0:11.09)	(0:10.96)	(0:11.78)			
2	5	BLACK ON BEAUTY	5	67.1	0:10.95	1:11.10 [2]	0:57.48 [1]	0:46.02 [1]	0:34.29 [1]	0:23.07 [1]	0:12.12 [1]	0.49L	0:34.29	-2
		James Orman		400m	400m	(0:13.62)	(0:11.46)	(0:11.73)	(0:11.22)	(0:10.95)	(0:12.12)			
3	1	BUBBA'S BAY	1	67.3	0:11.02	1:11.20 [3]	0:57.37 [2]	0:45.88 [2]	0:34.06 [5]	0:23.04 [3]	0:12.00 [3]	1.1L	0:34.06	-5
		Andrew Mallyon		600m	600m	(0:13.83)	(0:11.49)	(0:11.82)	(0:11.02)	(0:11.04)	(0:12.00)			
4	7	SABALENKA	2	67.4	0:11.06	1:11.22 [4]	0:57.11 [5]	0:45.79 [4]	0:34.41 [2]	0:23.13 [2]	0:12.07 [2]	1.24L	0:34.41	-4
		Marnu Potgieter		400m	400m	(0:14.11)	(0:11.32)	(0:11.38)	(0:11.28)	(0:11.06)	(0:12.07)			
5	8	BARISTASISTA	8	67.8	0:11.04	1:11.23 [5]	0:57.32 [3]	0:45.90 [3]	0:34.23 [3]	0:22.97 [4]	0:11.93 [5]	1.28L	0:34.23	-3
		Robbie Dolan		400m	400m	(0:13.91)	(0:11.42)	(0:11.67)	(0:11.26)	(0:11.04)	(0:11.93)			
6	2	RENOUF	3	66.0	0:11.16	1:11.54 [6]	0:57.24 [7]	0:45.76 [7]	0:34.25 [7]	0:23.09 [7]	0:11.92 [7]	3.08L	0:34.25	-9
		Jasper Franklin		400m	600m	(0:14.30)	(0:11.48)	(0:11.51)	(0:11.16)	(0:11.17)	(0:11.92)			
7	3	BOLD AND LUCY	4	67.5	0:11.01	1:11.70 [7]	0:57.31 [8]	0:45.79 [8]	0:34.33 [8]	0:23.04 [8]	0:12.03 [8]	4.02L	0:34.33	-1
		Nikita Beriman		400m	400m	(0:14.39)	(0:11.52)	(0:11.46)	(0:11.29)	(0:11.01)	(0:12.03)			
8	4	BONCASSIE	6	66.4	0:11.23	1:12.11 [8]	0:58.15 [4]	0:46.60 [5]	0:35.01 [4]	0:23.75 [6]	0:12.52 [6]	6.43L	0:35.01	-1
		Raymond Spokes		600m	400m	(0:13.96)	(0:11.55)	(0:11.59)	(0:11.26)	(0:11.23)	(0:12.52)			

Report Created: Sat 17 February 2024 18:21 GMT+ (Note: Timing is based on position data)

[] Ranking at each section and finish No data available at this section No data available

NA

SCN Saddle cloth number DNF

DNT

Did not finish Did not track



Page 8/19



Race 5: THANKS BRC MEMBERS Class 1 Handicap - 1200m

17 February 2024 - 15:08



Track Rating: Soft 7, Weather: Fine, Rail Position: +5m Entire

Section Field		5				Overall 1:11.16 (0:13.77)	1000m 0:57.39 (0:11.32)	800m 0:46.07 (0:11.05)	600m 0:35.02 (0:11.53)	400m 0:23.49 (0:11.34)	200m 0:12.15 (0:12.15)		Last 600m 0:35.02	
Rank	TAB	B Horse/Jockey	Barrier	Top Speed [km/h]	Fastest Section							Margin		Distance Travelled [m]
1	10	IRON GRACE	1	66.0	0:11.05	1:11.16 [1]	0:56.95 [8]	0:45.51 [8]	0:34.46 [8]	0:23.15 [8]	0:11.92 [4]	1:11.16	0:34.46	
		Samantha Collett		800m	800m	(0:14.21)	(0:11.44)	(0:11.05)	(0:11.31)	(0:11.23)	(0:11.92)			
2	1	QUARANTINE DREAMS	2	65.9	0:11.12	1:11.21 [2]	0:57.27 [5]	0:45.84 [5]	0:34.72 [5]	0:23.30 [6]	0:11.88 [6]	0.3L	0:34.72	+0
		Andrew Mallyon		800m	800m	(0:13.94)	(0:11.43)	(0:11.12)	(0:11.42)	(0:11.42)	(0:11.88)			
3	14	STELLAR LADY	8	66.9	0:11.01	1:11.24 [3]	0:57.32 [3]	0:45.88 [4]	0:34.87 [4]	0:23.48 [3]	0:12.23 [1]	0.45L	0:34.87	+6
		Nikita Beriman		800m	800m	(0:13.92)	(0:11.44)	(0:11.01)	(0:11.39)	(0:11.25)	(0:12.23)			
4	18	TOUCH OF GRACIE	4	67.5	0:10.98	1:11.31 [4]	0:57.12 [7]	0:45.73 [6]	0:34.75 [6]	0:23.52 [5]	0:12.21 [2]	0.85L	0:34.75	+7
		Mark Du Plessis		800m	800m	(0:14.19)	(0:11.39)	(0:10.98)	(0:11.23)	(0:11.31)	(0:12.21)			
5	4	ANTONITO	3	68.6	0:10.97	1:11.51 [5]	0:57.58 [4]	0:46.34 [2]	0:35.37 [1]	0:23.75 [2]	0:12.29 [3]	2.07L	0:35.37	+9
		Ryan Maloney		800m	800m	(0:13.93)	(0:11.24)	(0:10.97)	(0:11.62)	(0:11.46)	(0:12.29)			
6	3	HOUSTON ROCKET	16	67.2	0:10.96	1:11.58 [6]	0:56.81 [13]	0:45.38 [12]	0:34.31 [12]	0:23.35 [10]	0:12.13 [8]	2.44L	0:34.31	+3
		Tahlia Fenlon		400m	600m	(0:14.77)	(0:11.43)	(0:11.07)	(0:10.96)	(0:11.22)	(0:12.13)			
7	13	HELLO IN THERE	7	66.5	0:11.04	1:11.88 [7]	0:57.56 [9]	0:45.97 [9]	0:34.93 [9]	0:23.74 [9]	0:12.33 [9]	4.2L	0:34.93	+8
		Jim Byrne		800m	800m	(0:14.32)	(0:11.59)	(0:11.04)	(0:11.19)	(0:11.41)	(0:12.33)			
8	19	CLAUDIUS	9	66.8	0:11.06	1:12.15 [8]	0:57.52 [12]	0:46.00 [11]	0:34.94 [11]	0:23.82 [11]	0:12.38 [11]	5.83L	0:34.94	+7
		Casey Waddell		600m	800m	(0:14.63)	(0:11.52)	(0:11.06)	(0:11.12)	(0:11.44)	(0:12.38)			
9	7	MAGIC ISLAND	17	67.5	0:11.01	1:12.22 [9]	0:58.37 [2]	0:47.00 [3]	0:35.99 [3]	0:24.44 [4]	0:12.83 [7]	6.25L	0:35.99	+5
		Michael Rodd		800m	800m	(0:13.85)	(0:11.37)	(0:11.01)	(0:11.55)	(0:11.61)	(0:12.83)			
10	17	ANATINI	15	68.0	0:11.05	1:12.57 [10]	0:58.24 [10]	0:46.63 [10]	0:35.58 [10]	0:24.10 [12]	0:12.50 [12]	8.28L	0:35.58	+12
		Georgina Cartwright		800m	800m	(0:14.33)	(0:11.61)	(0:11.05)	(0:11.48)	(0:11.60)	(0:12.50)			

Scratched: Sonny Daze (#5), Platinum Lies (#16), Sir Carter (#2), Up The Country (#15), Bravely (#6), Laser Beam (#11)

Report Created: Sat 17 February 2024 18:21 GMT+ (Note: Timing is based on position data)

[] Ranking at each section and finish .:-..- No data available at this section

NA No data available

SCN Saddle cloth number
DNF Did not finish
DNT Did not track



Page 9/19



Race 5: THANKS BRC MEMBERS Class 1 Handicap - 1200m

RACING CLUB

17 February 2024 - 15:08

Track Rating: Soft 7, Weather: Fine, Rail Position: +5m Entire

Section Field		S				Overall 1:11.16 (0:13.77)	1000m 0:57.39 (0:11.32)	800m 0:46.07 (0:11.05)	600m 0:35.02 (0:11.53)	400m 0:23.49 (0:11.34)	200m 0:12.15 (0:12.15)		Last 600m 0:35.02	
Rank	TAE	3 Horse/Jockey	Barrier	Top Speed [km/h]	Fastest Section							Margin		Distance Travelled [m]
11	9	PINK THUNDER	14	66.1	0:11.11	1:12.65 [11]	0:58.88 [1]	0:47.56 [1]	0:36.45 [2]	0:24.98 [1]	0:13.34 [5]	8.77L	0:36.45	+4
		Cejay Graham		800m	800m	(0:13.77)	(0:11.32)	(0:11.11)	(0:11.47)	(0:11.64)	(0:13.34)			
12	8	MISS BACALL	11	68.1	0:11.07	1:13.11 [12]	0:58.98 [6]	0:47.52 [7]	0:36.45 [7]	0:25.20 [7]	0:13.38 [10]	11.47L	0:36.45	+12
		Sean Cormack		800m	800m	(0:14.13)	(0:11.46)	(0:11.07)	(0:11.25)	(0:11.82)	(0:13.38)			
13	12	BLAZING LOVE	19	67.5	0:11.16	1:13.56 [13]	0:59.04 [11]	0:47.36 [13]	0:36.20 [13]	0:24.89 [13]	0:13.34 [13]	14.1L	0:36.20	+12
		Robbie Dolan		800m	800m	(0:14.52)	(0:11.68)	(0:11.16)	(0:11.31)	(0:11.55)	(0:13.34)			

Scratched: Sonny Daze (#5), Platinum Lies (#16), Sir Carter (#2), Up The Country (#15), Bravely (#6), Laser Beam (#11)





NA

Ranking at each section and finish No data available at this section No data available





Race 6: MAGIC MILLIONS 11-13 MARCH Colts, Geldings and Entires BENCHMARK 78 Handicap - 1200m

17 February 2024 - 15:44



Track Rating: Soft 7, Weather: Fine, Rail Position: +5m Entire

Section Field		S				Overall 1:10.88 (0:13.74)	1000m 0:57.14 (0:11.05)	800m 0:46.09 (0:11.23)	600m 0:34.86 (0:11.32)	400m 0:23.54 (0:11.36)	200m 0:12.18 (0:12.18)		Last 600m 0:34.86	
Rank	TAB	B Horse/Jockey	Barrier	Top Speed [km/h]	Fastest Section							Margin		Distance Travelled [m]
1	8	MILLANE	5	67.1	0:11.13	1:10.88 [1]	0:56.57 [5]	0:45.38 [6]	0:34.18 [6]	0:23.04 [5]	0:11.91 [3]	1:10.88	0:34.18	
		Ryan Maloney		1000m	400m	(0:14.31)	(0:11.19)	(0:11.20)	(0:11.14)	(0:11.13)	(0:11.91)			
2	6	PLUNDERING	3	66.1	0:11.10	1:10.94 [2]	0:56.80 [4]	0:45.65 [4]	0:34.55 [3]	0:23.21 [3]	0:11.98 [2]	0.38L	0:34.55	-5
		Bailey Wheeler		800m	800m	(0:14.14)	(0:11.15)	(0:11.10)	(0:11.34)	(0:11.23)	(0:11.98)			
3	2	REJOICED	1	66.3	0:11.05	1:10.95 [3]	0:57.21 [1]	0:46.16 [1]	0:34.93 [1]	0:23.61 [1]	0:12.25 [1]	0.41L	0:34.93	-7
		Tahlia Fenlon		1000m	1000m	(0:13.74)	(0:11.05)	(0:11.23)	(0:11.32)	(0:11.36)	(0:12.25)			
4	7	MAJORELLE	4	66.3	0:11.29	1:11.23 [4]	0:57.47 [2]	0:46.17 [2]	0:34.81 [4]	0:23.43 [4]	0:12.14 [5]	2.1L	0:34.81	+1
		Robbie Dolan		Overall	400m	(0:13.76)	(0:11.30)	(0:11.36)	(0:11.38)	(0:11.29)	(0:12.14)			
5	10	ROLL UP	2	66.5	0:11.14	1:11.55 [5]	0:57.45 [3]	0:46.31 [3]	0:35.16 [2]	0:23.88 [2]	0:12.51 [4]	3.95L	0:35.16	-7
		James Orman		1000m	1000m	(0:14.10)	(0:11.14)	(0:11.15)	(0:11.28)	(0:11.37)	(0:12.51)			
6	5	SHAMATON	10	67.3	0:11.10	1:12.18 [6]	0:57.56 [7]	0:46.35 [7]	0:35.25 [7]	0:24.12 [7]	0:12.82 [6]	7.67L	0:35.25	-6
		Jim Byrne		1000m	800m	(0:14.62)	(0:11.21)	(0:11.10)	(0:11.13)	(0:11.30)	(0:12.82)			
7	4	RALPHIE	6	67.3	0:11.03	1:12.57 [7]	0:58.22 [6]	0:47.19 [5]	0:36.01 [5]	0:24.67 [6]	0:13.19 [7]	9.97L	0:36.01	+3
		Boris Thornton		800m	1000m	(0:14.35)	(0:11.03)	(0:11.18)	(0:11.34)	(0:11.48)	(0:13.19)			

Scratched: Perseids (#3), Ned's Gully (#1), Royal Exit (#9)

Report Created: Sat 17 February 2024 18:21 GMT+ (Note: Timing is based on position data)

[] Ra

NA

Ranking at each section and finish No data available at this section

No data available

SCN Saddle cloth number
DNF Did not finish

DNF Did not finishDNT Did not track





Race 7: SKY RACING QTIS Three-Year-Old Handicap - 1600m

17 February 2024 - 16:24



Track Rating: Soft 7, Weather: Fine, Rail Position: +5m Entire

Sectio Field 1		s				Overall 1:36.74 (0:13.56)	1400m 1:23.18 (0:11.10)	1200m 1:12.08 (0:11.88)	1000m 1:00.20 (0:12.15)	800m 0:48.05 (0:12.27)	600m 0:35.78 (0:11.98)	400m 0:23.80 (0:11.72)	Last 600m 0:35.78	
Rank	TAE	3 Horse/Jockey	Barrier	Top Speed [km/h]	Fastest Section									Distance Travelled [m]
1	4	SHARP DAZZLER	4	64.4	0:11.36	1:36.74 [1]	1:22.57 [7]	1:11.12 [6]	0:59.31 [6]	0:47.18 [6]	0:35.08 [6]	0:23.42 [5]	0:35.08	
		Cejay Graham		400m	400m	(0:14.17)	(0:11.45)	(0:11.81)	(0:12.13)	(0:12.10)	(0:11.66)	(0:11.36)		
2	7	TEXAS FIREBALL	2	65.2	0:11.49	1:36.99 [2]	1:23.36 [3]	1:11.86 [3]	1:00.02 [3]	0:47.86 [3]	0:35.69 [3]	0:23.82 [4]	0:35.69	-5
		Martin Harley		Overall	400m	(0:13.63)	(0:11.50)	(0:11.84)	(0:12.16)	(0:12.17)	(0:11.87)	(0:11.49)		
3	10	MEAT PIE ARTIE	3	64.2	0:11.41	1:37.23 [3]	1:23.42 [5]	1:12.01 [4]	1:00.07 [4]	0:47.91 [4]	0:35.81 [4]	0:24.09 [3]	0:35.81	-3
		Jake Bayliss		Overall	1400m	(0:13.81)	(0:11.41)	(0:11.94)	(0:12.16)	(0:12.10)	(0:11.72)	(0:11.56)		
4	3	JUNGLE PRINCE	5	65.4	0:11.29	1:37.29 [4]	1:23.67 [2]	1:12.38 [2]	1:00.69 [2]	0:48.50 [2]	0:36.27 [2]	0:24.28 [2]	0:36.27	+3
		Ryan Maloney		1400m	1400m	(0:13.62)	(0:11.29)	(0:11.69)	(0:12.19)	(0:12.23)	(0:11.99)	(0:11.71)		
5	11	YOU KAY SQUEEZE	7	65.2	0:11.49	1:37.59 [5]	1:23.32 [8]	1:11.79 [8]	0:59.80 [8]	0:47.68 [9]	0:35.53 [9]	0:24.02 [7]	0:35.53	+4
		Samantha Collett		Overall	400m	(0:14.27)	(0:11.53)	(0:11.99)	(0:12.12)	(0:12.15)	(0:11.51)	(0:11.49)		
6	9	JEALOUS	6	64.5	0:11.58	1:37.79 [6]	1:23.72 [6]	1:12.14 [7]	1:00.15 [7]	0:48.00 [7]	0:35.91 [7]	0:24.00 [9]	0:35.91	-1
		Robbie Dolan		Overall	1400m	(0:14.07)	(0:11.58)	(0:11.99)	(0:12.15)	(0:12.09)	(0:11.91)	(0:11.64)		
7	2	THE INFLICTOR	1	64.4	0:11.56	1:38.00 [7]	1:24.22 [4]	1:12.66 [5]	1:00.69 [5]	0:48.54 [5]	0:36.38 [5]	0:24.48 [6]	0:36.38	-1
		Sean Cormack		Overall	1400m	(0:13.78)	(0:11.56)	(0:11.97)	(0:12.15)	(0:12.16)	(0:11.90)	(0:11.71)		
8	6	NO BETTER TIME	8	63.9	0:11.54	1:38.01 [8]	1:23.53 [9]	1:11.99 [9]	1:00.15 [9]	0:48.11 [8]	0:36.02 [8]	0:24.27 [8]	0:36.02	-1
		Tahlia Fenlon		Overall	1400m	(0:14.48)	(0:11.54)	(0:11.84)	(0:12.04)	(0:12.09)	(0:11.75)	(0:11.69)		
9	1	CAPTAIN FENKEL	10	65.5	0:11.10	1:38.05 [9]	1:24.49 [1]	1:13.39 [1]	1:01.51 [1]	0:49.36 [1]	0:37.09 [1]	0:25.11 [1]	0:37.09	-4
		James Orman		1400m	1400m	(0:13.56)	(0:11.10)	(0:11.88)	(0:12.15)	(0:12.27)	(0:11.98)	(0:11.98)		

Scratched: He's For The Girls (#8), Lissaro (#5)

Report Created: Sat 17 February 2024 18:21 GMT+ (Note: Timing is based on position data)

[] Ranking at each section and finish .:-..- No data available at this section

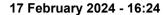
NA

No data available at triis





Race 7: SKY RACING QTIS Three-Year-Old Handicap - 1600m





Track Rating: Soft 7, Weather: Fine, Rail Position: +5m Entire

 Section
 200m
 Last 600m

 Field Times
 0:12.08 (0:12.08)
 0:35.78

Rank	TAB	B Horse/Jockey	Barrier	Top Speed [km/h]	Fastest Section		Margin		Distance Travelled [m]
1	4	SHARP DAZZLER	4	64.4	0:11.36	0:12.06 [2]	1:36.74	0:35.08	
		Cejay Graham		400m	400m	(0:12.06)			
2	7	TEXAS FIREBALL	2	65.2	0:11.49	0:12.33 [1]	1.46L	0:35.69	-5
		Martin Harley		Overall	400m	(0:12.33)			
3	10	MEAT PIE ARTIE	3	64.2	0:11.41	0:12.53 [3]	2.88L	0:35.81	-3
		Jake Bayliss		Overall	1400m	(0:12.53)			
4	3	JUNGLE PRINCE	5	65.4	0:11.29	0:12.57 [4]	3.23L	0:36.27	+3
		Ryan Maloney		1400m	1400m	(0:12.57)			
5	11	YOU KAY SQUEEZE	7	65.2	0:11.49	0:12.53 [6]	4.99L	0:35.53	+4
		Samantha Collett		Overall	400m	(0:12.53)			
6	9	JEALOUS	6	64.5	0:11.58	0:12.36 [8]	6.16L	0:35.91	-1
		Robbie Dolan		Overall	1400m	(0:12.36)			
7	2	THE INFLICTOR	1	64.4	0:11.56	0:12.77 [7]	7.41L	0:36.38	-1
		Sean Cormack		Overall	1400m	(0:12.77)			
8	6	NO BETTER TIME	8	63.9	0:11.54	0:12.58 [8]	7.5L	0:36.02	-1
		Tahlia Fenlon		Overall	1400m	(0:12.58)			
9	1	CAPTAIN FENKEL	10	65.5	0:11.10	0:13.13 [5]	7.72L	0:37.09	-4
		James Orman		1400m	1400m	(0:13.13)			

Scratched: He's For The Girls (#8), Lissaro (#5)

Report Created: Sat 17 February 2024 18:21 GMT+ (Note: Timing is based on position data)

[] Ranking at each section and finish .:-..- No data available at this section

NA

No data available at this sect No data available





Eagle Farm QLD Professional e 8: LADBROKES COMMUNITIES BENCHMARK 68 Handid

Race 8: LADBROKES COMMUNITIES BENCHMARK 68 Handicap - 1400m



17 February 2024 - 17:09

Track Rating: Soft 7, Weather: Fine, Rail Position: +5m Entire

Section Field		5				Overall 1:25.10 (0:14.35)	1200m 1:10.75 (0:11.53)	1000m 0:59.22 (0:12.00)	800m 0:47.22 (0:11.95)	600m 0:35.27 (0:11.75)	400m 0:23.52 (0:11.46)	Last 600m 0:35.27	
Rank	TAB	Horse/Jockey	Barrier	Top Speed [km/h]	Fastest Section								Distance Travelled [m]
1	11	SENESCHAL	5	65.4	0:11.21	1:25.10 [1]	1:10.24 [7]	0:58.61 [7]	0:46.59 [6]	0:34.67 [6]	0:23.17 [6]	0:34.67	
		Robbie Dolan		400m	400m	(0:14.86)	(0:11.63)	(0:12.02)	(0:11.92)	(0:11.50)	(0:11.21)		
2	9	SCHMOOZER	8	65.3	0:11.46	1:25.24 [2]	1:10.89 [1]	0:59.36 [1]	0:47.36 [1]	0:35.41 [1]	0:23.66 [1]	0:35.41	+2
		Jasper Franklin		Overall	400m	(0:14.35)	(0:11.53)	(0:12.00)	(0:11.95)	(0:11.75)	(0:11.46)		
3	14	LADY LE DA	12	65.3	0:11.30	1:25.41 [3]	1:10.21 [11]	0:58.70 [10]	0:46.69 [10]	0:34.74 [9]	0:23.20 [10]	0:34.74	+5
		Jim Byrne		600m	400m	(0:15.20)	(0:11.51)	(0:12.01)	(0:11.95)	(0:11.54)	(0:11.30)		
4	16	PETERSHAM	11	64.6	0:11.31	1:25.44 [4]	1:10.66 [6]	0:58.86 [8]	0:46.83 [8]	0:34.85 [8]	0:23.35 [7]	0:34.85	+11
		Angela Jones		600m	400m	(0:14.78)	(0:11.80)	(0:12.03)	(0:11.98)	(0:11.50)	(0:11.31)		
5	5	THE CULLINAN	2	63.3	0:11.58	1:25.52 [5]	1:10.97 [4]	0:59.37 [4]	0:47.32 [4]	0:35.29 [4]	0:23.63 [5]	0:35.29	+5
		Yvette Lewis		400m	400m	(0:14.55)	(0:11.60)	(0:12.05)	(0:12.03)	(0:11.66)	(0:11.58)		
6	8	CASTILLIAN	1	64.5	0:11.43	1:25.60 [6]	1:11.13 [2]	0:59.50 [3]	0:47.49 [3]	0:35.48 [3]	0:23.79 [4]	0:35.48	+4
		Ryan Maloney		400m	400m	(0:14.47)	(0:11.63)	(0:12.01)	(0:12.01)	(0:11.69)	(0:11.43)		
7	12	ALL'S FAIR	13	65.0	0:11.33	1:25.73 [7]	1:10.50 [12]	0:58.82 [11]	0:46.80 [12]	0:34.86 [12]	0:23.43 [12]	0:34.86	+4
		Andrew Mallyon		600m	400m	(0:15.23)	(0:11.68)	(0:12.02)	(0:11.94)	(0:11.43)	(0:11.33)		
8	13	SIMPLY REFUSE	6	65.2	0:11.39	1:25.75 [8]	1:11.22 [3]	0:59.83 [2]	0:47.77 [2]	0:35.80 [2]	0:24.08 [2]	0:35.80	+3
		Damien Thornton		1200m	1200m	(0:14.53)	(0:11.39)	(0:12.06)	(0:11.97)	(0:11.72)	(0:11.61)		
9	4	RED TOP	10	65.6	0:11.35	1:25.80 [9]	1:10.73 [9]	0:58.85 [12]	0:46.87 [11]	0:35.01 [11]	0:23.55 [11]	0:35.01	+3
		Cejay Graham		400m	400m	(0:15.07)	(0:11.88)	(0:11.98)	(0:11.86)	(0:11.46)	(0:11.35)		
10	2	THE TYLER	9	64.7	0:11.45	1:25.96 [10]	1:11.05 [8]	0:59.55 [6]	0:47.40 [7]	0:35.51 [7]	0:23.86 [8]	0:35.51	+7
		Jake Molloy		400m	400m	(0:14.91)	(0:11.50)	(0:12.15)	(0:11.89)	(0:11.65)	(0:11.45)		

Scratched: Boom Shot (#7), Belle Tycoon (#15), Aton Of Delight (#3), Bandit (#6)

Report Created: Sat 17 February 2024 18:21 GMT+ (Note: Timing is based on position data)

[] Ranking at each section and finish .:-..- No data available at this section

NA No data available

SCN Saddle cloth number
DNF Did not finish

DNT Did not track



Page 14/19



Race 8: LADBROKES COMMUNITIES BENCHMARK 68 Handicap - 1400m

17 February 2024 - 17:09



Track Rating: Soft 7, Weather: Fine, Rail Position: +5m Entire

Section Field		s				Overall 1:25.10 (0:14.35)	1200m 1:10.75 (0:11.53)	1000m 0:59.22 (0:12.00)	800m 0:47.22 (0:11.95)	600m 0:35.27 (0:11.75)	400m 0:23.52 (0:11.46)	Last 600m 0:35.27	
Rank	TAE	B Horse/Jockey	Barrier	Top Speed [km/h]	Fastest Section								Distance Travelled [m]
11	1	MOONAN ME	3	64.4	0:11.48	1:26.06 [11]	1:10.90 [10]	0:59.39 [9]	0:47.38 [9]	0:35.39 [10]	0:23.91 [9]	0:35.39	+3
		Casey Waddell		400m	600m	(0:15.16)	(0:11.51)	(0:12.01)	(0:11.99)	(0:11.48)	(0:11.48)		
12	10	NORTHERN DECREE	7	64.1	0:11.50	1:26.24 [12]	1:11.56 [5]	0:59.93 [5]	0:47.96 [5]	0:36.01 [5]	0:24.51 [3]	0:36.01	+7
		Martin Harley		600m	600m	(0:14.68)	(0:11.63)	(0:11.97)	(0:11.95)	(0:11.50)	(0:11.68)		

Scratched: Boom Shot (#7), Belle Tycoon (#15), Aton Of Delight (#3), Bandit (#6)

Report Created: Sat 17 February 2024 18:21 GMT+ (Note: Timing is based on position data)

[] Ranking at each section and finish:---- No data available at this sectionNo data available





Race 8: LADBROKES COMMUNITIES BENCHMARK 68 Handicap - 1400m

17 February 2024 - 17:09



Track Rating: Soft 7, Weather: Fine, Rail Position: +5m Entire

 Section
 200m
 Last 600m

 Field Times
 0:12.06 (0:12.06)
 0:35.27

						(00000)			
Rank	TAB	Horse/Jockey	Barrier	Top Speed [km/h]	Fastest Section		Margin		Distance Travelled [m]
1	11	SENESCHAL	5	65.4	0:11.21	0:11.96 [2]	1:25.10	0:34.67	
		Robbie Dolan		400m	400m	(0:11.96)			
2	9	SCHMOOZER	8	65.3	0:11.46	0:12.20 [1]	0.87L	0:35.41	+2
		Jasper Franklin		Overall	400m	(0:12.20)			
3	14	LADY LE DA	12	65.3	0:11.30	0:11.90 [8]	1.86L	0:34.74	+5
		Jim Byrne		600m	400m	(0:11.90)			
4	16	PETERSHAM	11	64.6	0:11.31	0:12.04 [5]	2.05L	0:34.85	+11
		Angela Jones		600m	400m	(0:12.04)			
5	5	THE CULLINAN	2	63.3	0:11.58	0:12.05 [7]	2.5L	0:35.29	+5
		Yvette Lewis		400m	400m	(0:12.05)			
6	8	CASTILLIAN	1	64.5	0:11.43	0:12.36 [3]	2.99L	0:35.48	+4
		Ryan Maloney		400m	400m	(0:12.36)			
7	12	ALL'S FAIR	13	65.0	0:11.33	0:12.10 [11]	3.72L	0:34.86	+4
		Andrew Mallyon		600m	400m	(0:12.10)			
8	13	SIMPLY REFUSE	6	65.2	0:11.39	0:12.47 [4]	3.83L	0:35.80	+3
		Damien Thornton		1200m	1200m	(0:12.47)			
9	4	RED TOP	10	65.6	0:11.35	0:12.20 [10]	4.12L	0:35.01	+3
		Cejay Graham		400m	400m	(0:12.20)			
10	2	THE TYLER	9	64.7	0:11.45	0:12.41 [9]	5.1L	0:35.51	+7
		Jake Molloy		400m	400m	(0:12.41)			

Scratched: Boom Shot (#7), Belle Tycoon (#15), Aton Of Delight (#3), Bandit (#6)

Report Created: Sat 17 February 2024 18:21 GMT+ (Note: Timing is based on position data)

[] Ranking at each section and finish

NA No data available at this section

SCN Saddle cloth number
DNF Did not finish
DNT Did not track



Page 16/19



Race 8: LADBROKES COMMUNITIES BENCHMARK 68 Handicap - 1400m

17 February 2024 - 17:09



Track Rating: Soft 7, Weather: Fine, Rail Position: +5m Entire

Section	200m	Last 600m
Field Times	0:12.06	0:35.27
	(0:12.06)	

						(0.12.00)				
Rank	TAE	B Horse/Jockey	Barrier	Top Speed [km/h]	Fastest Section		Margin			Distance Travelled [m]
11	1	MOONAN ME	3	64.4	0:11.48	0:12.43 [12]	5.65L		0:35.39	+3
		Casey Waddell		400m	600m	(0:12.43)				
12	10	NORTHERN DECREE	7	64.1	0:11.50	0:12.83 [6]	6.74L		0:36.01	+7
		Martin Harley		600m	600m	(0:12.83)				

Scratched: Boom Shot (#7), Belle Tycoon (#15), Aton Of Delight (#3), Bandit (#6)

Report Created: Sat 17 February 2024 18:21 GMT+ (Note: Timing is based on position data)

[] Ranking at each section and finish:---- No data available at this sectionNo data available

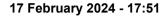
SCN Saddle cloth number
DNF Did not finish
DNT Did not track



Page 17/19



Race 9: GALLOPERS SPORTS CLUB Class 6 Handicap - 1600m





Track Rating: Soft 7, Weather: Fine, Rail Position: +5m Entire

Section Field		5				Overall 1:36.36 (0:13.61)	1400m 1:22.75 (0:11.64)	1200m 1:11.11 (0:11.96)	1000m 0:59.15 (0:11.93)	800m 0:47.22 (0:11.59)	600m 0:35.63 (0:11.63)	400m 0:24.00 (0:11.60)	Last 600m 0:35.63	
Rank	TAB	B Horse/Jockey	Barrier	Top Speed [km/h]	Fastest Section									Distance Travelled [m]
1	8	OSTERMEIER	10	66.1	0:11.24	1:36.36 [1]	1:21.49 [10]	1:09.63 [10]	0:57.69 [10]	0:45.77 [10]	0:34.47 [9]	0:23.21 [8]	0:34.47	
		Jake Bayliss		800m	400m	(0:14.87)	(0:11.86)	(0:11.94)	(0:11.92)	(0:11.30)	(0:11.26)	(0:11.24)		
2	6	HOLLYWOOD NORTH	5	65.0	0:11.40	1:36.50 [2]	1:22.44 [4]	1:10.72 [4]	0:58.84 [4]	0:47.03 [4]	0:35.53 [3]	0:23.94 [4]	0:35.53	+0
		Michael Rodd		400m	400m	(0:14.06)	(0:11.72)	(0:11.88)	(0:11.81)	(0:11.50)	(0:11.59)	(0:11.40)		
3	7	WARP SPEED	3	64.8	0:11.28	1:36.53 [3]	1:22.33 [5]	1:10.62 [5]	0:58.77 [5]	0:46.84 [5]	0:35.16 [6]	0:23.88 [5]	0:35.16	-3
		James Orman		600m	600m	(0:14.20)	(0:11.71)	(0:11.85)	(0:11.93)	(0:11.68)	(0:11.28)	(0:11.52)		
4	9	BINDING	14	63.9	0:11.59	1:36.59 [4]	1:22.98 [1]	1:11.34 [1]	0:59.38 [1]	0:47.45 [1]	0:35.86 [1]	0:24.17 [2]	0:35.86	+1
		Samantha Collett		600m	800m	(0:13.61)	(0:11.64)	(0:11.96)	(0:11.93)	(0:11.59)	(0:11.69)	(0:11.70)		
5	4	BETTCHA THE CROWN	9	65.0	0:11.46	1:36.73 [5]	1:22.72 [3]	1:11.26 [2]	0:59.34 [2]	0:47.54 [2]	0:35.92 [2]	0:24.37 [1]	0:35.92	+3
		Kirk Matheson		Overall	1400m	(0:14.01)	(0:11.46)	(0:11.92)	(0:11.80)	(0:11.62)	(0:11.55)	(0:11.75)		
6	10	BUTCH'N'BUGS	15	65.4	0:11.25	1:36.77 [6]	1:22.39 [7]	1:10.36 [8]	0:58.41 [8]	0:46.49 [8]	0:35.03 [8]	0:23.63 [7]	0:35.03	+4
		Cejay Graham		400m	400m	(0:14.38)	(0:12.03)	(0:11.95)	(0:11.92)	(0:11.46)	(0:11.40)	(0:11.25)		
7	2	AUSSIE NUGGET	8	64.6	0:11.50	1:37.01 [7]	1:22.65 [6]	1:10.93 [6]	0:59.05 [6]	0:47.19 [6]	0:35.68 [5]	0:24.11 [6]	0:35.68	+3
		Angela Jones		Overall	400m	(0:14.36)	(0:11.72)	(0:11.88)	(0:11.86)	(0:11.51)	(0:11.57)	(0:11.50)		
8	14	HARBELLE	6	64.5	0:11.45	1:37.07 [8]	1:22.64 [8]	1:10.94 [7]	0:59.07 [7]	0:47.05 [7]	0:35.35 [7]	0:23.90 [9]	0:35.35	+2
		Mark Du Plessis		600m	600m	(0:14.43)	(0:11.70)	(0:11.87)	(0:12.02)	(0:11.70)	(0:11.45)	(0:11.55)		
9	5	REGAL POM	1	64.3	0:11.46	1:37.50 [9]	1:23.58 [2]	1:11.90 [3]	0:59.95 [3]	0:48.08 [3]	0:36.41 [4]	0:24.95 [3]	0:36.41	-3
		Bailey Wheeler		600m	600m	(0:13.92)	(0:11.68)	(0:11.95)	(0:11.87)	(0:11.67)	(0:11.46)	(0:11.61)		
10	13	TOO MUCH CLASS	12	64.2	0:11.46	1:37.66 [10]	1:23.03 [9]	1:11.18 [9]	0:59.22 [9]	0:47.25 [9]	0:35.75 [10]	0:24.29 [10]	0:35.75	-4
		Robbie Dolan		400m	600m	(0:14.63)	(0:11.85)	(0:11.96)	(0:11.97)	(0:11.50)	(0:11.46)	(0:11.56)		

Scratched: The Cullinan (#12), A Big Chance (#15), Indian Dreamer (#3), Alburq (#1), Heleva Deel (#11)

Report Created: Sat 17 February 2024 18:21 GMT+ (Note: Timing is based on position data)

[] Ranking at each section and finish .:-..- No data available at this section

NA No data available

SCN Saddle cloth number
DNF Did not finish

DNT Did not track



Page 18/19



Race 9: GALLOPERS SPORTS CLUB Class 6 Handicap - 1600m



17 February 2024 - 17:51

Track Rating: Soft 7, Weather: Fine, Rail Position: +5m Entire

 Section
 200m
 Last 600m

 Field Times
 0:12.40 (0:12.40)
 0:35.63

						,			
Rank	TAB	Horse/Jockey	Barrier	Top Speed [km/h]	Fastest Section		Margin		Distance Travelled [m]
1	8	OSTERMEIER	10	66.1	0:11.24	0:11.97 [7]	1:36.36	0:34.47	
		Jake Bayliss		800m	400m	(0:11.97)			
2	6	HOLLYWOOD NORTH	5	65.0	0:11.40	0:12.54 [1]	0.84L	0:35.53	+0
		Michael Rodd		400m	400m	(0:12.54)			
3	7	WARP SPEED	3	64.8	0:11.28	0:12.36 [5]	1L	0:35.16	-3
		James Orman		600m	600m	(0:12.36)			
4	9	BINDING	14	63.9	0:11.59	0:12.47 [3]	1.32L	0:35.86	+1
		Samantha Collett		600m	800m	(0:12.47)			
5	4	BETTCHA THE CROWN	9	65.0	0:11.46	0:12.62 [2]	2.16L	0:35.92	+3
		Kirk Matheson		Overall	1400m	(0:12.62)			
6	10	BUTCH'N'BUGS	15	65.4	0:11.25	0:12.38 [6]	2.39L	0:35.03	+4
		Cejay Graham		400m	400m	(0:12.38)			
7	2	AUSSIE NUGGET	8	64.6	0:11.50	0:12.61 [8]	3.84L	0:35.68	+3
		Angela Jones		Overall	400m	(0:12.61)			
8	14	HARBELLE	6	64.5	0:11.45	0:12.35 [9]	4.2L	0:35.35	+2
		Mark Du Plessis		600m	600m	(0:12.35)			
9	5	REGAL POM	1	64.3	0:11.46	0:13.34 [4]	6.69L	0:36.41	-3
		Bailey Wheeler		600m	600m	(0:13.34)			
10	13	TOO MUCH CLASS	12	64.2	0:11.46	0:12.73 [10]	7.64L	0:35.75	-4
		Robbie Dolan		400m	600m	(0:12.73)			

Scratched: The Cullinan (#12), A Big Chance (#15), Indian Dreamer (#3), Alburq (#1), Heleva Deel (#11)

Report Created: Sat 17 February 2024 18:21 GMT+ (Note: Timing is based on position data)

[] Ranking at each section and finish .:-..- No data available at this section

NA No data available

SCN Saddle cloth number
DNF Did not finish
DNT Did not track



Page 19/19