

Race 1: NDSIP HOUSING MANAGEMENT QTIS Two-Year-Old Maiden Plate - 1000m



18 February 2024 - 13:34

Track Rating: Heavy 10, Weather: Fine, Rail Position: True

Section Field		s				Overall 1:01.45 (0:13.98)	800m 0:47.47 (0:11.43)	600m 0:36.04 (0:12.13)	400m 0:23.91 (0:11.58)	200m 0:12.33 (0:12.33)		Last 600m 0:36.04	
Rank	TAE	B Horse/Jockey	Barrier	Top Speed [km/h]	Fastest Section						Margin		Distance Travelled [m]
1	3	SAMBUCA	5	65.9	0:11.49	1:01.45 [1]	0:47.38 [3]	0:35.79 [4]	0:23.63 [4]	0:12.14 [2]	1:01.45	0:35.79	
		Boris Thornton		Overall	400m	(0:14.07)	(0:11.59)	(0:12.16)	(0:11.49)	(0:12.14)			
2	5	STEP ALONG	2	64.4	0:11.40	1:01.46 [2]	0:47.44 [2]	0:36.04 [2]	0:23.92 [1]	0:12.34 [1]	0.1L	0:36.04	-7
		Michael Rodd		800m	800m	(0:14.02)	(0:11.40)	(0:12.12)	(0:11.58)	(0:12.34)			
3	1	BARNACUS	6	64.7	0:11.41	1:02.13 [3]	0:47.82 [6]	0:36.41 [5]	0:24.25 [5]	0:12.43 [4]	3.9L	0:36.41	-5
		Sean Cormack		Overall	800m	(0:14.31)	(0:11.41)	(0:12.16)	(0:11.82)	(0:12.43)			
4	2	MISHANI REACTOR	4	64.8	0:11.42	1:02.22 [4]	0:48.14 [4]	0:36.72 [3]	0:24.62 [2]	0:12.83 [3]	4.3L	0:36.72	-4
		Samantha Collett		800m	800m	(0:14.08)	(0:11.42)	(0:12.10)	(0:11.79)	(0:12.83)			
5	7	SWEET CANDY	3	64.7	0:11.43	1:02.65 [5]	0:48.67 [1]	0:37.24 [1]	0:24.93 [3]	0:12.92 [5]	6.8L	0:37.24	+0
		Cejay Graham		Overall	800m	(0:13.98)	(0:11.43)	(0:12.31)	(0:12.01)	(0:12.92)			
6	4	SIDLED	7	64.5	0:11.48	1:03.87 [6]	0:49.57 [5]	0:38.09 [6]	0:25.95 [6]	0:13.79 [6]	13.8L	0:38.09	-1
		James Orman		800m	800m	(0:14.30)	(0:11.48)	(0:12.14)	(0:12.16)	(0:13.79)			

Scratched: Love Is A Rose (#6)

Report Created: Sun 18 February 2024 19:08 GMT (Note: Timing is based on position data)

[] Ranking at each section and finish:---- No data available at this sectionNo data available





Race 2: SUNSHINE COAST FALCONS QTIS Three-Year-Old Maiden Plate - 1000m



18 February 2024 - 14:11

Track Rating: Heavy 10, Weather: Fine, Rail Position: True

Section Field		5				Overall 1:00.50 (0:13.68)	800m 0:46.82 (0:11.29)	600m 0:35.53 (0:11.63)	400m 0:23.90 (0:11.54)	200m 0:12.36 (0:12.36)		Last 600m 0:35.53	
Rank	TAB	Horse/Jockey	Barrier	Top Speed [km/h]	Fastest Section						Margin		Distance Travelled [m]
1	1	CAMP LAND	7	66.8	0:11.29	1:00.50 [1]	0:46.82 [1]	0:35.53 [1]	0:23.90 [1]	0:12.36 [1]	1:00.50	0:35.53	
		Anthony Allen		Overall	800m	(0:13.68)	(0:11.29)	(0:11.63)	(0:11.54)	(0:12.36)			
2	6	ELAEA	4	65.7	0:11.29	1:00.68 [2]	0:46.52 [8]	0:35.23 [6]	0:23.55 [6]	0:12.03 [3]	1L	0:35.23	-2
		Robbie Dolan		Overall	800m	(0:14.16)	(0:11.29)	(0:11.68)	(0:11.52)	(0:12.03)			
3	11	TORQUE ABOUT MAGIC	10	65.2	0:11.34	1:00.69 [3]	0:46.39 [9]	0:35.05 [9]	0:23.44 [7]	0:12.05 [2]	1.1L	0:35.05	+2
		Angela Jones		Overall	800m	(0:14.30)	(0:11.34)	(0:11.61)	(0:11.39)	(0:12.05)			
4	4	GYPSY POWER	1	66.4	0:11.34	1:01.22 [4]	0:47.30 [2]	0:35.96 [4]	0:24.20 [3]	0:12.55 [4]	4.1L	0:35.96	-4
		Jim Byrne		800m	800m	(0:13.92)	(0:11.34)	(0:11.76)	(0:11.65)	(0:12.55)			
5	3	DESERT GRIT	3	65.2	0:11.35	1:01.48 [5]	0:47.45 [5]	0:36.10 [5]	0:24.42 [4]	0:12.64 [6]	5.6L	0:36.10	-2
		Emily Lang		800m	800m	(0:14.03)	(0:11.35)	(0:11.68)	(0:11.78)	(0:12.64)			
6	2	CRYPTO KING	8	65.9	0:11.27	1:01.63 [6]	0:47.67 [4]	0:36.40 [3]	0:24.62 [2]	0:12.92 [5]	6.4L	0:36.40	+2
		Shania Willis		Overall	800m	(0:13.96)	(0:11.27)	(0:11.78)	(0:11.70)	(0:12.92)			
7	12	WIFE IS RIGHT	6	65.0	0:11.40	1:01.68 [7]	0:47.63 [6]	0:36.23 [6]	0:24.31 [9]	0:12.70 [8]	6.6L	0:36.23	+5
		Cejay Graham		800m	800m	(0:14.05)	(0:11.40)	(0:11.92)	(0:11.61)	(0:12.70)			
8	9	MISHANI TEMPTATION	9	66.3	0:11.25	1:02.37 [8]	0:48.42 [3]	0:37.17 [2]	0:25.28 [5]	0:13.46 [7]	10.6L	0:37.17	+4
		Samantha Collett		800m	800m	(0:13.95)	(0:11.25)	(0:11.89)	(0:11.82)	(0:13.46)			
9	7	FLY FIFER	5	65.2	0:11.41	1:02.65 [9]	0:48.54 [7]	0:37.13 [8]	0:25.29 [8]	0:13.49 [9]	12.1L	0:37.13	+1
		Mark Du Plessis		Overall	800m	(0:14.11)	(0:11.41)	(0:11.84)	(0:11.80)	(0:13.49)			

Scratched: Switch And Slide (#5), Jet Stream (#8), Superonic (#10)

Report Created: Sun 18 February 2024 19:08 GMT (Note: Timing is based on position data)

[] Ranking at each section and finish .:-..- No data available at this section

No data available

NA





Race 3: THOMPSONS SUSTAINABLE HOMES Fillies and Mares Maiden Plate - 1200m



18 February 2024 - 14:50

Track Rating: Heavy 10, Weather: Fine, Rail Position: True

Section Field		98				Overall 1:15.14 (0:13.87)	1000m 1:01.27 (0:11.49)	800m 0:49.78 (0:12.39)	600m 0:37.39 (0:12.69)	400m 0:24.70 (0:12.08)	200m 0:12.62 (0:12.62)		Last 600m 0:37.39	
Rank	TA	B Horse/Jockey	Barrier	Top Speed [km/h]	Fastest Section							Margin		Distance Travelled [m]
1	5	POLARISING	12	64.6	0:11.56	1:15.14 [1]	1:01.27 [1]	0:49.71 [2]	0:37.28 [2]	0:24.70 [1]	0:12.62 [1]	1:15.14	0:37.28	
		Boris Thornton		Overall	1000m	(0:13.87)	(0:11.56)	(0:12.43)	(0:12.58)	(0:12.08)	(0:12.62)			
2	13	TOROS	2	65.4	0:11.62	1:15.39 [2]	1:01.42 [2]	0:49.80 [3]	0:37.46 [3]	0:24.72 [3]	0:12.76 [2]	1.3L	0:37.46	-1
		Anthony Allen		Overall	1000m	(0:13.97)	(0:11.62)	(0:12.34)	(0:12.74)	(0:11.96)	(0:12.76)			
3	2	INSPIRED SHADOWS	3	67.0	0:11.35	1:16.64 [3]	1:02.63 [3]	0:51.28 [1]	0:38.89 [1]	0:26.17 [2]	0:13.63 [3]	8.6L	0:38.89	+0
		Nathan Thomas		Overall	1000m	(0:14.01)	(0:11.35)	(0:12.39)	(0:12.72)	(0:12.54)	(0:13.63)			

Scratched: Hi Jules (#1), Ready To Mingle (#6), Intrecciato (#3), Lasqueti Boom (#4), Last Line Dance (#7), Lunar Eight (#8), Pickabae (#9), Real Rush (#10), Rosefinch (#11), Talakai (#12)

Report Created: Sun 18 February 2024 19:08 GMT (Note: Timing is based on position data)

[] Ranking at each section and finish:---- No data available at this sectionNo data available





Race 4: ORIGINAL FOREST GLEN BUTCHERY BENCHMARK 62

Handicap - 1600m

18 February 2024 - 15:24



Track Rating: Heavy 10, Weather: Fine, Rail Position: True

Section Field		s				Overall 1:43.90 (0:15.04)	1400m 1:28.86 (0:13.31)	1200m 1:15.55 (0:13.47)	1000m 1:02.08 (0:13.53)	800m 0:48.55 (0:12.97)	600m 0:35.58 (0:12.22)	400m 0:23.36 (0:11.46)	Last 600m 0:35.58	
Rank	TAE	3 Horse/Jockey	Barrier	Top Speed [km/h]	Fastest Section									Distance Travelled [m]
1	4	TAVISTORM	4	63.5	0:11.49	1:43.90 [1]	1:28.64 [3]	1:15.31 [2]	1:01.92 [2]	0:48.41 [2]	0:35.52 [2]	0:23.36 [1]	0:35.52	
		Robbie Dolan		400m	400m	(0:15.26)	(0:13.33)	(0:13.39)	(0:13.51)	(0:12.89)	(0:12.16)	(0:11.49)		
2	9	BEAN ALL OVA	6	63.9	0:11.42	1:43.93 [2]	1:28.89 [1]	1:15.58 [1]	1:02.11 [1]	0:48.58 [1]	0:35.61 [1]	0:23.35 [3]	0:35.61	-3
		Jim Byrne		400m	400m	(0:15.04)	(0:13.31)	(0:13.47)	(0:13.53)	(0:12.97)	(0:12.26)	(0:11.42)		
3	8	ZATTASTAR	8	64.6	0:11.31	1:44.07 [3]	1:28.65 [5]	1:15.21 [4]	1:01.82 [4]	0:48.30 [4]	0:35.36 [4]	0:23.16 [5]	0:35.36	-1
		Jake Bayliss		400m	400m	(0:15.42)	(0:13.44)	(0:13.39)	(0:13.52)	(0:12.94)	(0:12.20)	(0:11.31)		
4	1	A BIG CHANCE	7	63.4	0:11.48	1:44.21 [4]	1:28.83 [4]	1:15.27 [5]	1:01.71 [5]	0:48.32 [5]	0:35.46 [5]	0:23.46 [4]	0:35.46	-5
		Casey Waddell		400m	400m	(0:15.38)	(0:13.56)	(0:13.56)	(0:13.39)	(0:12.86)	(0:12.00)	(0:11.48)		
5	6	CALL ME HILTON	2	62.9	0:11.60	1:44.76 [5]	1:29.56 [2]	1:16.14 [3]	1:02.64 [3]	0:49.14 [3]	0:36.20 [3]	0:24.20 [2]	0:36.20	-6
		Adam Sewell		400m	400m	(0:15.20)	(0:13.42)	(0:13.50)	(0:13.50)	(0:12.94)	(0:12.00)	(0:11.60)		

Scratched: Sizzling Gal (#3), Ivanov (#5), Hard Offer (#7), Says Who (#10), Seneschal (#2)

Report Created: Sun 18 February 2024 19:08 GMT (Note: Timing is based on position data)

[] Ranking at each section and finish:---- No data available at this sectionNo data available





Race 4: ORIGINAL FOREST GLEN BUTCHERY BENCHMARK 62 Handicap - 1600m

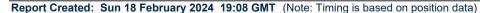


18 February 2024 - 15:24

Track Rating: Heavy 10, Weather: Fine, Rail Position: True

Section Field						200m 0:11.90 (0:11.90)			Last 600m 0:35.58	
Rank	TAB	Horse/Jockey	Barrier	Top Speed [km/h]	Fastest Section		Margin			Distance Travelled [m]
1	4	TAVISTORM	4	63.5	0:11.49	0:11.87 [2]	1:43.90		0:35.52	
		Robbie Dolan		400m	400m	(0:11.87)				
2	9	BEAN ALL OVA	6	63.9	0:11.42	0:11.93 [1]	0.1L		0:35.61	-3
		Jim Byrne		400m	400m	(0:11.93)				
3	8	ZATTASTAR	8	64.6	0:11.31	0:11.85 [4]	0.9L		0:35.36	-1
		Jake Bayliss		400m	400m	(0:11.85)				
4	1	A BIG CHANCE	7	63.4	0:11.48	0:11.98 [5]	1.7L		0:35.46	-5
		Casey Waddell		400m	400m	(0:11.98)				
5	6	CALL ME HILTON	2	62.9	0:11.60	0:12.60 [3]	4.7L		0:36.20	-6
		Adam Sewell		400m	400m	(0:12.60)				

Scratched: Sizzling Gal (#3), Ivanov (#5), Hard Offer (#7), Says Who (#10), Seneschal (#2)







Race 5: COAST STORE OPEN Handicap - 1200m

18 February 2024 - 16:08



Track Rating: Heavy 10, Weather: Fine, Rail Position: True

Sectio Field T		5				Overall 1:12.96 (0:13.83)	1000m 0:59.13 (0:11.23)	800m 0:47.90 (0:11.86)	600m 0:36.04 (0:11.86)	400m 0:24.18 (0:11.70)	200m 0:12.48 (0:12.48)		Last 600m 0:36.04	
Rank	TAB	B Horse/Jockey	Barrier	Top Speed [km/h]	Fastest Section							Margin		Distance Travelled [m]
1	5	HARD REYVA	6	65.6	0:11.21	1:12.96 [1]	0:58.58 [5]	0:47.37 [5]	0:35.67 [5]	0:23.89 [5]	0:12.38 [2]	1:12.96	0:35.67	
		Robbie Dolan		1000m	1000m	(0:14.38)	(0:11.21)	(0:11.70)	(0:11.78)	(0:11.51)	(0:12.38)			
2	10	CRACKER ESSGEE	1	64.4	0:11.37	1:13.13 [2]	0:59.17 [2]	0:47.80 [4]	0:36.18 [2]	0:24.30 [2]	0:12.65 [1]	1L	0:36.18	-3
		Jim Byrne		1000m	1000m	(0:13.96)	(0:11.37)	(0:11.62)	(0:11.88)	(0:11.65)	(0:12.65)			
3	9	IRING	2	65.7	0:11.21	1:13.33 [3]	0:58.93 [6]	0:47.72 [6]	0:36.00 [6]	0:24.05 [6]	0:12.32 [6]	2L	0:36.00	-5
		Anthony Allen		1000m	1000m	(0:14.40)	(0:11.21)	(0:11.72)	(0:11.95)	(0:11.73)	(0:12.32)			
4	6	ZINGALONG	8	65.6	0:11.23	1:13.37 [4]	0:59.54 [1]	0:48.31 [1]	0:36.45 [1]	0:24.45 [3]	0:12.73 [3]	2.2L	0:36.45	+2
		Angela Jones		1000m	1000m	(0:13.83)	(0:11.23)	(0:11.86)	(0:12.00)	(0:11.72)	(0:12.73)			
5	3	RITANI	9	65.6	0:11.19	1:13.97 [5]	0:59.29 [7]	0:48.10 [7]	0:36.49 [7]	0:24.55 [7]	0:12.61 [7]	5.7L	0:36.49	-3
		Nikita Beriman		1000m	1000m	(0:14.68)	(0:11.19)	(0:11.61)	(0:11.94)	(0:11.94)	(0:12.61)			
6	7	ROYAL EXIT	7	67.1	0:11.20	1:14.20 [6]	1:00.19 [3]	0:48.99 [2]	0:37.20 [4]	0:25.18 [4]	0:13.34 [4]	7L	0:37.20	+1
		Kyle Wilson-Taylor		1000m	1000m	(0:14.01)	(0:11.20)	(0:11.79)	(0:12.02)	(0:11.84)	(0:13.34)			
7	8	DARE TO SHARE	5	65.8	0:11.23	1:14.63 [7]	1:00.56 [4]	0:49.33 [3]	0:37.65 [3]	0:25.85 [1]	0:13.69 [5]	9.5L	0:37.65	-3
		Shania Willis		Overall	1000m	(0:14.07)	(0:11.23)	(0:11.68)	(0:11.80)	(0:12.16)	(0:13.69)			

Scratched: La Amigo (#2), Kavak (#4), Axe (#1)



[] Ranking at each section and finish No data available at this section No data available

NA





Race 6: IN CARE CENTRAL BENCHMARK 65 Handicap - 1000m



18 February 2024 - 16:49

Track Rating: Heavy 10, Weather: Fine, Rail Position: True

Section Field						Overall 1:00.20 (0:13.60)	800m 0:46.60 (0:11.01)	600m 0:35.59 (0:11.50)	400m 0:24.09 (0:11.55)	200m 0:12.54 (0:12.54)		Last 600m 0:35.59	
Rank	TAB	Horse/Jockey	Barrier	Top Speed [km/h]	Fastest Section						Margin		Distance Travelled [m]
1	8	OUR ROCKETMAN	5	67.9	0:10.76	1:00.20 [1]	0:45.87 [9]	0:35.11 [7]	0:23.73 [5]	0:12.34 [3]	1:00.20	0:35.11	
		Nikita Beriman		800m	800m	(0:14.33)	(0:10.76)	(0:11.38)	(0:11.39)	(0:12.34)			
2	2	DIVINE OKAY	10	68.5	0:10.89	1:00.26 [2]	0:46.49 [5]	0:35.60 [2]	0:24.06 [2]	0:12.60 [1]	0.2L	0:35.60	+2
		Angela Jones		800m	800m	(0:13.77)	(0:10.89)	(0:11.54)	(0:11.46)	(0:12.60)			
3	7	A LOT OF BOOTY	6	66.2	0:11.30	1:00.28 [3]	0:46.60 [2]	0:35.30 [6]	0:23.61 [7]	0:12.27 [5]	0.3L	0:35.30	+4
		James Orman		Overall	800m	(0:13.68)	(0:11.30)	(0:11.69)	(0:11.34)	(0:12.27)			
4	9	SECRET STATEMENT	1	68.0	0:10.97	1:00.51 [4]	0:46.71 [6]	0:35.74 [4]	0:24.27 [3]	0:12.63 [4]	1.6L	0:35.74	-2
		Robbie Dolan		800m	800m	(0:13.80)	(0:10.97)	(0:11.47)	(0:11.64)	(0:12.63)			
5	11	SHAJAEA	3	68.0	0:11.01	1:00.84 [5]	0:47.24 [1]	0:36.23 [1]	0:24.73 [1]	0:13.07 [2]	3.4L	0:36.23	+1
		Samantha Collett		800m	800m	(0:13.60)	(0:11.01)	(0:11.50)	(0:11.66)	(0:13.07)			
6	12	TWOSEY	2	67.1	0:11.02	1:01.27 [6]	0:47.58 [3]	0:36.56 [3]	0:24.92 [4]	0:12.95 [6]	5.7L	0:36.56	-3
		Alexandra Bryan		800m	800m	(0:13.69)	(0:11.02)	(0:11.64)	(0:11.97)	(0:12.95)			
7	5	HIGH PLATEAU	9	67.3	0:11.14	1:01.40 [7]	0:47.63 [4]	0:36.49 [5]	0:24.89 [6]	0:13.07 [7]	6.2L	0:36.49	+5
		Boris Thornton		Overall	800m	(0:13.77)	(0:11.14)	(0:11.60)	(0:11.82)	(0:13.07)			
8	6	SILLY SALMON	8	68.3	0:10.88	1:01.81 [8]	0:47.52 [8]	0:36.64 [8]	0:24.93 [8]	0:13.13 [8]	8.5L	0:36.64	+5
		Micheal Hellyer		800m	800m	(0:14.29)	(0:10.88)	(0:11.71)	(0:11.80)	(0:13.13)			
9	1	KING OF WANCHAI	12	66.9	0:11.14	1:03.05 [9]	0:48.92 [7]	0:37.78 [9]	0:26.02 [9]	0:14.18 [9]	15.8L	0:37.78	+5
		Jasper Franklin		800m	800m	(0:14.13)	(0:11.14)	(0:11.76)	(0:11.84)	(0:14.18)			

Scratched: Funny Money (#4), I Am A Hit (#3), Kernel Boom (#10)

Report Created: Sun 18 February 2024 19:08 GMT (Note: Timing is based on position data)

[] Ranking at each section and finish .:-..- No data available at this section

NA

No data available at this sec





Race 7: AUSTRAL INSULATION BRISBANE Colts, Geldings and Entires Maiden Plate - 1200m

18 February 2024 - 17:19



Track Rating: Heavy 10, Weather: Fine, Rail Position: True

on Times	5				Overall 1:14.22 (0:13.96)	1000m 1:00.26 (0:11.56)	800m 0:48.70 (0:12.53)	600m 0:36.17 (0:12.34)	400m 0:23.83 (0:11.55)	200m 0:12.28 (0:12.28)		Last 600m 0:36.17	
TAB	B Horse/Jockey	Barrier	Top Speed [km/h]	Fastest Section							Margin		Distance Travelled [m]
1	DEFERENTIAL	13	64.1	0:11.35	1:14.22 [1]	0:59.56 [7]	0:48.03 [6]	0:35.76 [5]	0:23.39 [5]	0:12.04 [2]	1:14.22	0:35.76	
	Ryan Maloney		400m	400m	(0:14.66)	(0:11.53)	(0:12.27)	(0:12.37)	(0:11.35)	(0:12.04)			
11	PINKUS	9	65.2	0:11.55	1:14.67 [2]	1:00.45 [3]	0:48.87 [2]	0:36.41 [2]	0:24.28 [1]	0:12.73 [1]	2.5L	0:36.41	+4
	Bailey Wheeler		Overall	400m	(0:14.22)	(0:11.58)	(0:12.46)	(0:12.13)	(0:11.55)	(0:12.73)			
10	FAST AS STEEL	10	64.0	0:11.67	1:15.47 [3]	1:00.94 [6]	0:49.27 [7]	0:36.97 [7]	0:24.47 [7]	0:12.62 [5]	7L	0:36.97	+1
	Robbie Dolan		1000m	1000m	(0:14.53)	(0:11.67)	(0:12.30)	(0:12.50)	(0:11.85)	(0:12.62)			
9	BUTE MOVES	8	63.7	0:11.59	1:15.61 [4]	1:01.30 [4]	0:49.71 [4]	0:37.16 [4]	0:24.83 [4]	0:12.88 [4]	7.8L	0:37.16	+8
	Mark Du Plessis		1000m	1000m	(0:14.31)	(0:11.59)	(0:12.55)	(0:12.33)	(0:11.95)	(0:12.88)			
2	LOVEZELADYS	6	65.7	0:11.56	1:15.72 [5]	1:01.76 [1]	0:50.20 [1]	0:37.67 [1]	0:25.25 [2]	0:13.08 [3]	8.3L	0:37.67	+7
	Micheal Hellyer		Overall	1000m	(0:13.96)	(0:11.56)	(0:12.53)	(0:12.42)	(0:12.17)	(0:13.08)			
13	RUBOS	5	64.2	0:11.81	1:15.99 [6]	1:01.66 [5]	0:49.85 [5]	0:37.53 [6]	0:25.07 [6]	0:12.97 [6]	9.8L	0:37.53	-2
	Tiffani Brooker		Overall	1000m	(0:14.33)	(0:11.81)	(0:12.32)	(0:12.46)	(0:12.10)	(0:12.97)			
5	ZEPHALONG	3	63.6	0:11.68	1:17.09 [7]	1:02.90 [2]	0:51.22 [3]	0:38.74 [3]	0:26.33 [3]	0:13.88 [7]	16.1L	0:38.74	-3
	Chris Meehan		1000m	1000m	(0:14.19)	(0:11.68)	(0:12.48)	(0:12.41)	(0:12.45)	(0:13.88)			
1	TAE 1 11 10 9 2	TAB Horse/Jockey 1 DEFERENTIAL Ryan Maloney 11 PINKUS Bailey Wheeler 10 FAST AS STEEL Robbie Dolan 9 BUTE MOVES Mark Du Plessis 2 LOVEZELADYS Micheal Hellyer 13 RUBOS Tiffani Brooker 5 ZEPHALONG	TAB Horse/Jockey Barrier 1 DEFERENTIAL 13 Ryan Maloney 11 PINKUS 9 Bailey Wheeler 10 FAST AS STEEL 10 Robbie Dolan 9 BUTE MOVES 8 Mark Du Plessis 2 LOVEZELADYS 6 Micheal Hellyer 13 RUBOS 5 Tiffani Brooker 5 ZEPHALONG 3	TAB Horse/Jockey Barrier [km/h] Top Speed [km/h] 1 DEFERENTIAL Ryan Maloney 13 64.1 11 PINKUS 9 65.2 Bailey Wheeler Overall 9 65.2 10 FAST AS STEEL 10 64.0 Robbie Dolan 1000m 10 64.0 9 BUTE MOVES 8 63.7 Mark Du Plessis 1000m 8 63.7 2 LOVEZELADYS 6 65.7 Micheal Hellyer Overall 6 65.7 13 RUBOS 5 64.2 Tiffani Brooker Overall 5 64.2 Overall 5 ZEPHALONG 3 63.6	TAB Horse/Jockey Barrier [km/h] Top Speed [km/h] Fastest Section 1 DEFERENTIAL 13 64.1 0:11.35 Ryan Maloney 400m 400m 11 PINKUS 9 65.2 0:11.55 Bailey Wheeler Overall 400m 10 FAST AS STEEL 10 64.0 0:11.67 Robbie Dolan 1000m 1000m 9 BUTE MOVES 8 63.7 0:11.59 Mark Du Plessis 1000m 1000m 2 LOVEZELADYS 6 65.7 0:11.56 Micheal Hellyer Overall 1000m 13 RUBOS 5 64.2 0:11.81 Tiffani Brooker Overall 1000m 5 ZEPHALONG 3 63.6 0:11.68	TAB Horse/Jockey Barrier Top Speed [km/h] Pefferential Ryan Maloney 1 DEFERENTIAL 13 64.1 0:11.35 1:14.22 [1] Ryan Maloney 400m 400m (0:14.66) 11 PINKUS 9 65.2 0:11.55 1:14.67 [2] Bailey Wheeler Overall 400m (0:14.22) 10 FAST AS STEEL 10 64.0 0:11.67 1:15.47 [3] Robbie Dolan 1000m 1000m (0:14.53) 9 BUTE MOVES 8 63.7 0:11.59 1:15.61 [4] Mark Du Plessis 1000m 1000m (0:14.31) 2 LOVEZELADYS 6 65.7 0:11.56 1:15.72 [5] Micheal Hellyer Overall 1000m (0:13.96) 13 RUBOS Tiffani Brooker Overall 1000m (0:14.33) 5 ZEPHALONG 3 63.6 0:11.68 1:17.09 [7]	Times TAB Horse/Jockey Barrier Top Speed [km/h] Perferential Ryan Maloney Table Horse/Jockey Table Horse/Jockey Barrier Top Speed [km/h] Ryan Maloney Table Horse/Jockey Table H	Times 1:14.22	Times	Times	Times	Times	

Scratched: Puzzle Designer (#3), Apatat (#6), Rubinova (#12), Sierra De Gredos (#4), Bold As Brass (#7), Burdekin Boy (#8), Trevino (#14)

Report Created: Sun 18 February 2024 19:08 GMT (Note: Timing is based on position data)

[] Ranking at each section and finish .:-..- No data available at this section

NA

No data available at this sec





Race 8: WIDEWOOD TRANSPORT BENCHMARK 85 Handicap - 1000m



18 February 2024 - 17:51

Track Rating: Heavy 10, Weather: Fine, Rail Position: True

Section Field		5				Overall 0:59.32 (0:13.39)	800m 0:45.93 (0:10.79)	600m 0:35.14 (0:11.75)	400m 0:23.39 (0:11.29)	200m 0:12.10 (0:12.10)		Last 600m 0:35.14	
Rank	TAB	B Horse/Jockey	Barrier	Top Speed [km/h]	Fastest Section						Margin		Distance Travelled [m]
1	13	HAKKAI MARU	11	68.7	0:10.83	0:59.32 [1]	0:45.68 [4]	0:34.85 [4]	0:23.39 [1]	0:12.10 [1]	0:59.32	0:34.85	
		Robbie Dolan		800m	800m	(0:13.64)	(0:10.83)	(0:11.46)	(0:11.29)	(0:12.10)			
2	8	WANDA ROX	2	67.7	0:10.96	0:59.49 [2]	0:45.83 [5]	0:34.87 [5]	0:23.25 [7]	0:12.08 [3]	1L	0:34.87	-7
		Mark Du Plessis		800m	800m	(0:13.66)	(0:10.96)	(0:11.62)	(0:11.17)	(0:12.08)			
3	1	MISHANI SNIPER	6	68.4	0:10.94	0:59.51 [3]	0:46.05 [3]	0:35.11 [3]	0:23.38 [4]	0:12.00 [6]	1.1L	0:35.11	-3
		Jasper Franklin		800m	800m	(0:13.46)	(0:10.94)	(0:11.73)	(0:11.38)	(0:12.00)			
4	7	RELIABLE RUBY	1	67.4	0:10.79	0:59.58 [4]	0:45.65 [10]	0:34.86 [7]	0:23.36 [6]	0:12.18 [2]	1.4L	0:34.86	-8
		Damien Thornton		800m	800m	(0:13.93)	(0:10.79)	(0:11.50)	(0:11.18)	(0:12.18)			
5	12	OUTWEIGHED	8	69.0	0:10.80	0:59.91 [5]	0:46.48 [2]	0:35.68 [2]	0:23.97 [2]	0:12.47 [4]	3.2L	0:35.68	-3
		Sean Cormack		800m	800m	(0:13.43)	(0:10.80)	(0:11.71)	(0:11.50)	(0:12.47)			
6	3	MAXIMUM OUTPUT	13	68.0	0:11.05	1:00.25 [6]	0:46.59 [6]	0:35.54 [6]	0:24.03 [5]	0:12.74 [5]	5L	0:35.54	+2
		Bailey Wheeler		800m	800m	(0:13.66)	(0:11.05)	(0:11.51)	(0:11.29)	(0:12.74)			
7	5	SIR WARWICK	10	68.5	0:10.96	1:00.34 [7]	0:46.37 [11]	0:35.41 [11]	0:23.85 [9]	0:12.57 [8]	5.4L	0:35.41	+4
		Jim Byrne		800m	800m	(0:13.97)	(0:10.96)	(0:11.56)	(0:11.28)	(0:12.57)			
8	11	KAT CHINNA	5	68.8	0:10.79	1:00.38 [8]	0:46.99 [1]	0:36.20 [1]	0:24.43 [3]	0:12.85 [7]	5.6L	0:36.20	-7
		Cejay Graham		800m	800m	(0:13.39)	(0:10.79)	(0:11.77)	(0:11.58)	(0:12.85)			
9	9	KOOLED	4	68.3	0:11.01	1:00.80 [9]	0:46.97 [9]	0:35.96 [10]	0:24.20 [11]	0:12.74 [10]	7.9L	0:35.96	-1
		Georgina Cartwright		800m	800m	(0:13.83)	(0:11.01)	(0:11.76)	(0:11.46)	(0:12.74)			
10	6	KAVAK	7	67.3	0:11.11	1:01.14 [10]	0:47.44 [7]	0:36.33 [9]	0:24.63 [10]	0:13.10 [9]	9.7L	0:36.33	+0
		Jake Bayliss		800m	800m	(0:13.70)	(0:11.11)	(0:11.70)	(0:11.53)	(0:13.10)			

Scratched: Gemelon Bolt (#4), Fetch (#10)

Report Created: Sun 18 February 2024 19:08 GMT (Note: Timing is based on position data)

[] Ranking at each section and finish No data available at this section

No data available

NA

SCN Saddle cloth number DNF Did not finish Did not track

DNT



Page 9/14



Race 8: WIDEWOOD TRANSPORT BENCHMARK 85 Handicap - 1000m

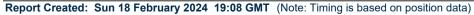



18 February 2024 - 17:51

Track Rating: Heavy 10, Weather: Fine, Rail Position: True

Sect Field	ion I Tim	es					Overall 0:59.32 (0:13.39)	800m 0:45.93 (0:10.79)	600m 0:35.14 (0:11.75)	400m 0:23.39 (0:11.29)	200m 0:12.10 (0:12.10)		Last 600m 0:35.14	
Ran	k TA	AB I	Horse/Jockey	Barrier	Top Speed [km/h]	Fastest Section						Margin		Distance Travelled [m]
11	:	2	SUPERARE	3	67.0	0:10.97	1:02.00 [11]	0:48.19 [8]	0:37.22 [8]	0:25.52 [8]	0:13.82 [11]	14.7L	0:37.22	-5
		1	Angela Jones		800m	800m	(0:13.81)	(0:10.97)	(0:11.70)	(0:11.70)	(0:13.82)			

Scratched: Gemelon Bolt (#4), Fetch (#10)









Race 9: BLUEBLOOD THOROUGHBREDS BM62 Handicap - 1400m



18 February 2024 - 18:20

Track Rating: Heavy 10, Weather: Fine, Rail Position: True

Section Field		S				Overall 1:27.06 (0:13.80)	1200m 1:13.26 (0:11.06)	1000m 1:02.20 (0:11.61)	800m 0:50.59 (0:12.51)	600m 0:38.08 (0:12.78)	400m 0:25.30 (0:12.49)	Last 600m 0:38.08	
Rank	TAB	B Horse/Jockey	Barrier	Top Speed [km/h]	Fastest Section								Distance Travelled [m]
1	9	SIZZLING GAL	9	64.8	0:11.31	1:27.06 [1]	1:12.54 [9]	1:01.23 [8]	0:49.61 [6]	0:37.22 [6]	0:24.73 [4]	0:37.22	
		Jasper Franklin		1200m	1200m	(0:14.52)	(0:11.31)	(0:11.62)	(0:12.39)	(0:12.49)	(0:12.11)		
2	18	IVANOV	18	65.0	0:11.52	1:27.16 [2]	1:13.10 [4]	1:01.58 [6]	0:49.70 [7]	0:37.21 [8]	0:24.77 [7]	0:37.21	+7
		Jim Byrne		Overall	1200m	(0:14.06)	(0:11.52)	(0:11.88)	(0:12.49)	(0:12.44)	(0:12.05)		
3	8	DUE DILIGENCE	17	63.4	0:11.52	1:27.25 [3]	1:12.78 [8]	1:01.26 [9]	0:49.55 [9]	0:37.12 [10]	0:24.69 [10]	0:37.12	+5
		Ryan Maloney		1200m	1200m	(0:14.47)	(0:11.52)	(0:11.71)	(0:12.43)	(0:12.43)	(0:11.79)		
4	23	SARODEC	7	64.5	0:11.35	1:27.38 [4]	1:12.50 [10]	1:01.15 [10]	0:49.58 [10]	0:37.32 [9]	0:24.91 [8]	0:37.32	-3
		Alexandra Bryan		1200m	1200m	(0:14.88)	(0:11.35)	(0:11.57)	(0:12.26)	(0:12.41)	(0:11.96)		
5	6	THUNDER MANIA	6	67.0	0:11.08	1:27.55 [5]	1:13.50 [3]	1:02.42 [3]	0:50.54 [3]	0:37.89 [4]	0:25.18 [6]	0:37.89	+5
		Taylor Marshall		Overall	1200m	(0:14.05)	(0:11.08)	(0:11.88)	(0:12.65)	(0:12.71)	(0:12.12)		
6	15	PRETTY LITTLE LASS	14	64.9	0:11.31	1:27.58 [6]	1:13.21 [7]	1:01.90 [7]	0:50.10 [8]	0:37.64 [7]	0:25.10 [9]	0:37.64	+3
		Sean Cormack		1200m	1200m	(0:14.37)	(0:11.31)	(0:11.80)	(0:12.46)	(0:12.54)	(0:12.02)		
7	12	MILIARENSE	10	66.4	0:11.07	1:27.65 [7]	1:13.65 [2]	1:02.58 [2]	0:51.03 [2]	0:38.34 [2]	0:25.68 [2]	0:38.34	+3
		Samantha Collett		1200m	1200m	(0:14.00)	(0:11.07)	(0:11.55)	(0:12.69)	(0:12.66)	(0:12.28)		
8	22	HATTUSA	3	67.0	0:11.20	1:27.76 [8]	1:13.70 [5]	1:02.50 [4]	0:50.63 [5]	0:37.98 [5]	0:25.51 [3]	0:37.98	+4
		Micheal Hellyer		1200m	1200m	(0:14.06)	(0:11.20)	(0:11.87)	(0:12.65)	(0:12.47)	(0:12.15)		
9	21	ONE IN ALL	21	66.0	0:11.06	1:28.33 [9]	1:14.53 [1]	1:03.47 [1]	0:51.86 [1]	0:39.35 [1]	0:26.57 [1]	0:39.35	-1
		Jake Bayliss		1200m	1200m	(0:13.80)	(0:11.06)	(0:11.61)	(0:12.51)	(0:12.78)	(0:12.74)		
10	16	SISTA ELENORE	1	67.7	0:11.14	1:28.36 [10]	1:14.17 [6]	1:03.03 [5]	0:51.29 [4]	0:38.79 [3]	0:26.00 [5]	0:38.79	+1
		Cejay Graham		1200m	1200m	(0:14.19)	(0:11.14)	(0:11.74)	(0:12.50)	(0:12.79)	(0:12.54)		

Scratched: December Diamond (#4), Lady Le Da (#11), Northern Decree (#3), Champagne Pop (#14), Satashi (#19), Blue Ray (#7), Kozani (#1), Simply Refuse (#10), Frappes (#20), Seneschal (#5), Hill Billy Fly

Report Created: Sun 18 February 2024 19:08 GMT (Note: Timing is based on position data)

[] Ranking at each section and finish .:-..- No data available at this section

NA No data available





Race 9: BLUEBLOOD THOROUGHBREDS BM62 Handicap - 1400m



18 February 2024 - 18:20

Track Rating: Heavy 10, Weather: Fine, Rail Position: True

Section Field		3				200m 0:12.81 (0:12.81)				st 600m 38.08	
Rank	TAB	B Horse/Jockey	Barrier	Top Speed [km/h]	Fastest Section		Margin				Distance Travelled [m]
1	9	SIZZLING GAL	9	64.8	0:11.31	0:12.62 [6]	1:27.06		0:	37.22	
		Jasper Franklin		1200m	1200m	(0:12.62)					
2	18	IVANOV	18	65.0	0:11.52	0:12.72 [5]	0.5L		0:	37.21	+7
		Jim Byrne		Overall	1200m	(0:12.72)					
3	8	DUE DILIGENCE	17	63.4	0:11.52	0:12.90 [2]	0.9L		0:	37.12	+5
		Ryan Maloney		1200m	1200m	(0:12.90)					
4	23	SARODEC	7	64.5	0:11.35	0:12.95 [4]	1.4L		0:	37.32	-3
		Alexandra Bryan		1200m	1200m	(0:12.95)					
5	6	THUNDER MANIA	6	67.0	0:11.08	0:13.06 [7]	2.4L		0:	37.89	+5
		Taylor Marshall		Overall	1200m	(0:13.06)					
6	15	PRETTY LITTLE LASS	14	64.9	0:11.31	0:13.08 [8]	2.6L		0:	37.64	+3
		Sean Cormack		1200m	1200m	(0:13.08)					
7	12	MILIARENSE	10	66.4	0:11.07	0:13.40 [1]	2.9L		0:	38.34	+3
		Samantha Collett		1200m	1200m	(0:13.40)					
8	22	HATTUSA	3	67.0	0:11.20	0:13.36 [3]	3.4L		0:	37.98	+4
		Micheal Hellyer		1200m	1200m	(0:13.36)					
9	21	ONE IN ALL	21	66.0	0:11.06	0:13.83 [9]	6.7L		0:	39.35	-1
		Jake Bayliss		1200m	1200m	(0:13.83)					
10	16	SISTA ELENORE	1	67.7	0:11.14	0:13.46 [10]	6.8L		0:	38.79	+1
		Cejay Graham		1200m	1200m	(0:13.46)					

Scratched: December Diamond (#4), Lady Le Da (#11), Northern Decree (#3), Champagne Pop (#14), Satashi (#19), Blue Ray (#7), Kozani (#1), Simply Refuse (#10), Frappes (#20), Seneschal (#5), Hill Billy Fly

Report Created: Sun 18 February 2024 19:08 GMT (Note: Timing is based on position data)

[] Ranking at each section and finish .:-..- No data available at this section

NA No data available

SCN Saddle cloth number
DNF Did not finish
DNT Did not track



Page 12/14



Race 10: ACCESS INSULATION SUNSHINE COAST QTIS Three-Year-Old Maiden Handicap - 1400m



18 February 2024 - 18:53

Track Rating: Heavy 10, Weather: Fine, Rail Position: True

Section Field Times						Overall 1:29.10 (0:14.28)	1200m 1:14.82 (0:11.54)	1000m 1:03.28 (0:12.39)	800m 0:50.89 (0:13.02)	600m 0:37.87 (0:12.91)	400m 0:24.96 (0:12.24)	Last 600m 0:37.87	
Rank	TAB	Horse/Jockey	Barrier	Top Speed [km/h]	Fastest Section								Distance Travelled [m]
1	2	BLUMSTIEN	3	66.6	0:11.54	1:29.10 [1]	1:14.82 [1]	1:03.28 [1]	0:50.89 [1]	0:37.87 [1]	0:24.96 [1]	0:37.87	
		Cejay Graham		1200m	1200m	(0:14.28)	(0:11.54)	(0:12.39)	(0:13.02)	(0:12.91)	(0:12.24)		
2	13	POW NOW	4	64.3	0:11.56	1:29.38 [2]	1:15.08 [2]	1:03.52 [2]	0:50.86 [2]	0:38.02 [2]	0:25.17 [2]	0:38.02	+6
		Tiffani Brooker		1200m	1200m	(0:14.30)	(0:11.56)	(0:12.66)	(0:12.84)	(0:12.85)	(0:12.25)		
3	11	BOLD ROUGE	15	64.5	0:11.87	1:29.59 [3]	1:15.08 [4]	1:03.21 [5]	0:50.47 [5]	0:37.60 [6]	0:24.63 [5]	0:37.60	+8
		Jim Byrne		1200m	1200m	(0:14.51)	(0:11.87)	(0:12.74)	(0:12.87)	(0:12.97)	(0:11.97)		
4	3	BROADWAY SPIRIT	1	63.3	0:11.86	1:29.75 [4]	1:14.98 [6]	1:03.12 [6]	0:50.45 [6]	0:37.79 [5]	0:24.69 [6]	0:37.79	+3
		Sean Cormack		1200m	1200m	(0:14.77)	(0:11.86)	(0:12.67)	(0:12.66)	(0:13.10)	(0:12.26)		
5	4	GRAND TORINO	9	65.6	0:11.68	1:29.89 [5]	1:15.32 [5]	1:03.64 [3]	0:51.02 [4]	0:38.19 [4]	0:25.28 [4]	0:38.19	+7
		Kyle Wilson-Taylor		1200m	1200m	(0:14.57)	(0:11.68)	(0:12.62)	(0:12.83)	(0:12.91)	(0:12.36)		
6	5	RUN AGROUND	2	64.2	0:11.81	1:30.25 [6]	1:15.76 [3]	1:03.95 [4]	0:51.43 [3]	0:38.76 [3]	0:25.76 [3]	0:38.76	-2
		Ryan Maloney		1200m	1200m	(0:14.49)	(0:11.81)	(0:12.52)	(0:12.67)	(0:13.00)	(0:12.45)		

Scratched: The Merchant (#15), Rubos (#12), Traviata (#8), Bute Moves (#6), Assemble (#7), Talakai (#14), Burdekin Boy (#1), You Kay Squeeze (#9), Artezza (#10)

Report Created: Sun 18 February 2024 19:08 GMT (Note: Timing is based on position data)

[] Ranking at each section and finish:---- No data available at this sectionNo data available





Race 10: ACCESS INSULATION SUNSHINE COAST QTIS Three-Year-Old Maiden Handicap - 1400m



18 February 2024 - 18:53

Track Rating: Heavy 10, Weather: Fine, Rail Position: True

Section							200m			Last 600m		
Field Times			3		0:12.72 (0:12.72)					0:37.87		
	Rank	TAE	Horse/Jockey	Barrier	Top Speed [km/h]	Fastest Section	, ,	Margin		т	Distance ravelled [m]	
	1	2	BLUMSTIEN	3	66.6	0:11.54	0:12.72 [1]	1:29.10		0:37.87		

Nalik	IAD	Horse/Jockey	Darrier	[km/h]	Section		Margin		Travelled [m]
1	2	BLUMSTIEN	3	66.6	0:11.54	0:12.72 [1]	1:29.10	0:37.87	
		Cejay Graham		1200m	1200m	(0:12.72)			
2	13	POW NOW	4	64.3	0:11.56	0:12.92 [2]	1.5L	0:38.02	+6
		Tiffani Brooker		1200m	1200m	(0:12.92)			
3	11	BOLD ROUGE	15	64.5	0:11.87	0:12.66 [3]	2.5L	0:37.60	+8
		Jim Byrne		1200m	1200m	(0:12.66)			
4	3	BROADWAY SPIRIT	1	63.3	0:11.86	0:12.43 [6]	3.3L	0:37.79	+3
		Sean Cormack		1200m	1200m	(0:12.43)			
5	4	GRAND TORINO	9	65.6	0:11.68	0:12.92 [5]	4.1L	0:38.19	+7
		Kyle Wilson-Taylor		1200m	1200m	(0:12.92)			
6	5	RUN AGROUND	2	64.2	0:11.81	0:13.31 [4]	6.1L	0:38.76	-2
		Ryan Maloney		1200m	1200m	(0:13.31)			

Scratched: The Merchant (#15), Rubos (#12), Traviata (#8), Bute Moves (#6), Assemble (#7), Talakai (#14), Burdekin Boy (#1), You Kay Squeeze (#9), Artezza (#10)

Report Created: Sun 18 February 2024 19:08 GMT (Note: Timing is based on position data)

[] Ranking at each section and finish:---- No data available at this sectionNo data available

