

Mackay QLD Professional

Race 6: LADBROKES RACING CLUB BM70 Handicap - 1200m

19 March 2024 - 16:10



Track Rating: Good 4, Weather: Overcast, Rail Position: True

| Section Field | | s | | | | Overall 1:10.45 (0:13.42) | 1000m 0:57.03 (0:11.26) | 800m 0:45.77 (0:11.29) | 600m 0:34.48 (0:11.34) | 400m 0:23.14 (0:11.39) | 200m 0:11.75 (0:11.75) | | Last 600m 0:34.48 | |
|---------------|----|--------------------|---------|---------------------|--------------------|---------------------------------|-------------------------------|------------------------------|------------------------------|------------------------------|------------------------------|---------|----------------------|---------------------------|
| Rank | TA | B Horse/Jockey | Barrier | Top Speed [km/h] | Fastest Section | | | | | | | Margin | | Distance Travelled [m] |
| 1 | 1 | THISLAND IS MYLAND | 1 | 66.8 | 0:11.15 | 1:10.45 [1] | 0:56.74 [5] | 0:45.53 [4] | 0:34.19 [4] | 0:22.90 [3] | 0:11.75 [1] | 1:10.45 | 0:34.19 | |
| | | Justin Huxtable | | 1000m | 400m | (0:13.71) | (0:11.21) | (0:11.34) | (0:11.29) | (0:11.15) | (0:11.75) | | | |
| 2 | 8 | AIDENABET | 8 | 65.8 | 0:11.22 | 1:10.68 [2] | 0:56.75 [6] | 0:45.48 [6] | 0:34.26 [6] | 0:22.97 [6] | 0:11.72 [4] | 0.23L | 0:34.26 | -6 |
| | | Jason Taylor | | 800m | 800m | (0:13.93) | (0:11.27) | (0:11.22) | (0:11.29) | (0:11.25) | (0:11.72) | | | |
| 3 | 4 | TRACK TALE | 4 | 67.2 | 0:11.22 | 1:10.74 [3] | 0:57.30 [2] | 0:45.99 [2] | 0:34.60 [3] | 0:23.38 [2] | 0:12.02 [2] | 0.06L | 0:34.60 | -3 |
| | | Les Tilley | | Overall | 600m | (0:13.44) | (0:11.31) | (0:11.39) | (0:11.22) | (0:11.36) | (0:12.02) | | | |
| 4 | 6 | ACOUSTIX | 6 | 66.2 | 0:11.26 | 1:11.17 [4] | 0:57.75 [1] | 0:46.49 [1] | 0:35.20 [1] | 0:23.86 [1] | 0:12.38 [3] | 0.43L | 0:35.20 | -5 |
| | | Nathan Thomas | | Overall | 1000m | (0:13.42) | (0:11.26) | (0:11.29) | (0:11.34) | (0:11.48) | (0:12.38) | | | |
| 5 | 2 | BRING ME FLOWERS | 2 | 66.0 | 0:11.32 | 1:11.20 [5] | 0:57.58 [4] | 0:46.26 [5] | 0:34.88 [5] | 0:23.55 [4] | 0:12.19 [5] | 0.03L | 0:34.88 | -6 |
| | | Justin Stanley | | Overall | 1000m | (0:13.62) | (0:11.32) | (0:11.38) | (0:11.33) | (0:11.36) | (0:12.19) | | | |
| 6 | 7 | HARVESTA | 7 | 66.2 | 0:11.17 | 1:11.29 [6] | 0:57.68 [3] | 0:46.51 [3] | 0:35.19 [2] | 0:23.62 [5] | 0:12.12 [6] | 0.09L | 0:35.19 | +2 |
| | | Nicole Seymour | | Overall | 1000m | (0:13.61) | (0:11.17) | (0:11.32) | (0:11.57) | (0:11.50) | (0:12.12) | | | |

Scratched: Starhattan (#5), Flaming Homer (#9), Bold Hunter (#3)

Ranking at each section and finish

No data available at this section





Report Created: Tue 19 March 2024 16:30 GMT+10 (Note: Timing is based on position data)





[]





Horse/Jockey Name Thisland Is Myland Final Rank 1 Fastest Section Time (Section) Top Speed [km/h] (Section) Race State Thisland Is Myland 6.8 (4000m) Finished



Mackay QLD Professional

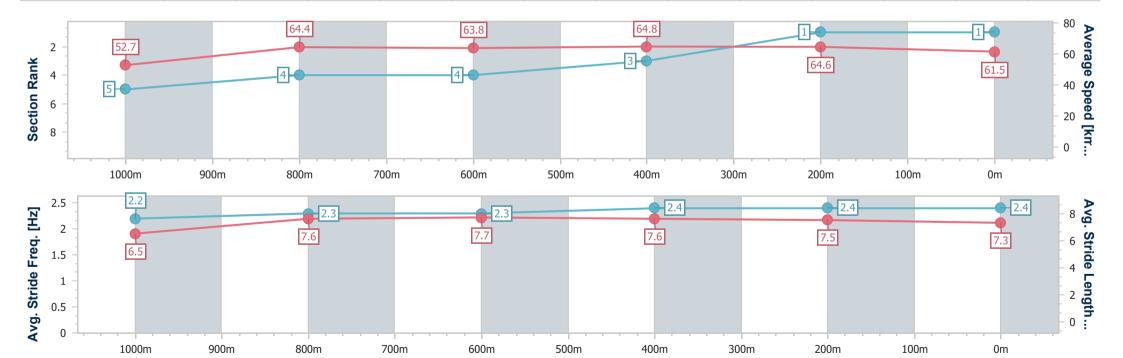
Race 6: LADBROKES RACING CLUB BM70 Handicap - 1200m



19 March 2024 - 16:10

Track Rating: Good 4, Weather: Overcast, Rail Position: True

| Section | Overall | 1000m | 800m | 600m | 400m | 200m |
|------------------------|--------------------------|--------------------------|--------------------------|--------------------------|--------------------------|--------------------------|
| Section Times | 1:10.45 [1] (0:13.71) | 0:56.74 [5] (0:11.21) | 0:45.53 [4] (0:11.34) | 0:34.19 [4] (0:11.29) | 0:22.90 [3] (0:11.15) | 0:11.75 [1] (0:11.75) |
| Average Speed [km/h] | 52.7 | 64.4 | 63.8 | 64.8 | 64.6 | 61.5 |
| Top Speed [km/h] | 66.1 | 66.8 | 64.8 | 66.2 | 65.8 | 65.4 |
| Avg. Dist. to Rail [m] | 4.0 | 1.1 | 1.3 | 1.9 | 3.7 | 5.5 |
| Avg. Stride Freq. [Hz] | 2.2 | 2.3 | 2.3 | 2.4 | 2.4 | 2.4 |
| Avg. Stride Length [m] | 6.5 | 7.6 | 7.7 | 7.6 | 7.5 | 7.3 |



Report Created: Tue 19 March 2024 16:30 GMT+10

[] Ranking at each section and finish

-:--- No data available at this section

NA No data available





Horse/Jockey Name Aidenabet Final Rank 2 Fastest Section Time (Section) 0:11.22 (800m) Top Speed [km/h] (Section) 65.8 (800m) Race State Finished



Mackay QLD Professional

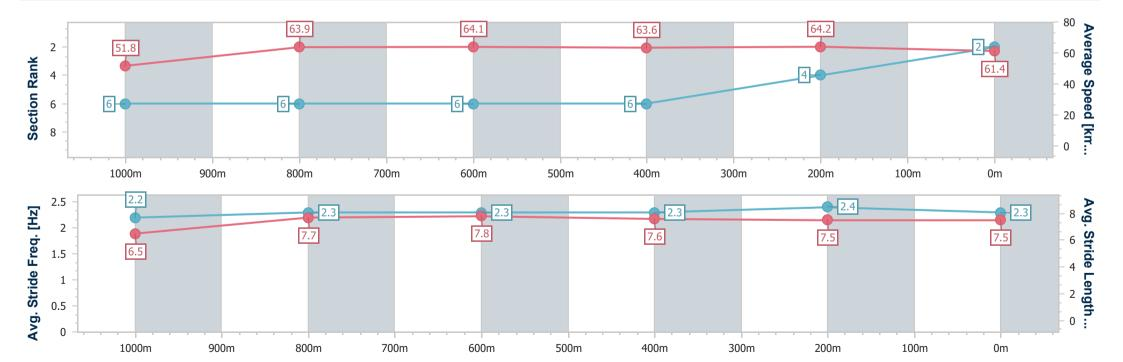
Race 6: LADBROKES RACING CLUB BM70 Handicap - 1200m



19 March 2024 - 16:10

Track Rating: Good 4, Weather: Overcast, Rail Position: True

| Section | Overall | 1000m | 800m | 600m | 400m | 200m |
|------------------------|--------------------------|--------------------------|--------------------------|--------------------------|--------------------------|--------------------------|
| Section Times | 1:10.68 [2] (0:13.93) | 0:56.75 [6] (0:11.27) | 0:45.48 [6] (0:11.22) | 0:34.26 [6] (0:11.29) | 0:22.97 [6] (0:11.25) | 0:11.72 [4] (0:11.72) |
| Average Speed [km/h] | 51.8 | 63.9 | 64.1 | 63.6 | 64.2 | 61.4 |
| Top Speed [km/h] | 65.5 | 65.8 | 65.8 | 64.6 | 65.5 | 64.3 |
| Avg. Dist. to Rail [m] | 1.8 | 0.5 | 0.6 | 0.5 | 3.2 | 6.1 |
| Avg. Stride Freq. [Hz] | 2.2 | 2.3 | 2.3 | 2.3 | 2.4 | 2.3 |
| Avg. Stride Length [m] | 6.5 | 7.7 | 7.8 | 7.6 | 7.5 | 7.5 |



Report Created: Tue 19 March 2024 16:30 GMT+10

[] Ranking at each section and finish

-:--- No data available at this section

NA No data available



Page 3/7



Horse/Jockey Name Final Rank Fastest Section Time (Section) Top Speed [km/h] (Section) Race State Track Tale 0:11.22 (600m) 67.2 (Overall) Finished



Mackay QLD Professional

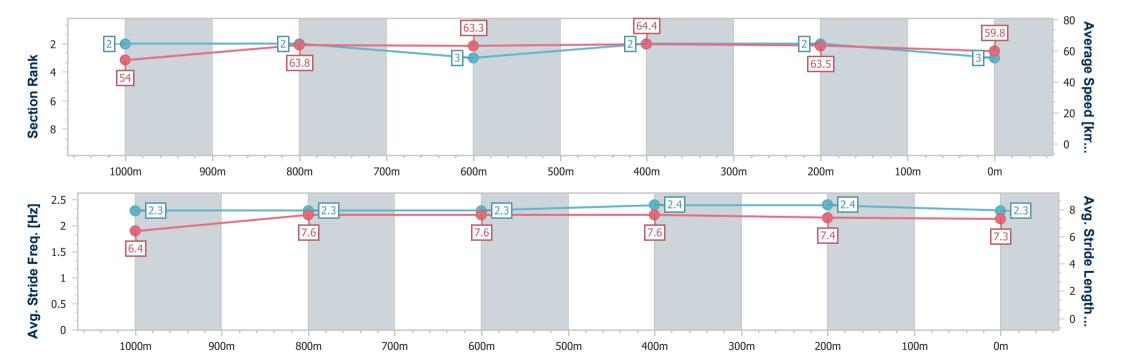
Race 6: LADBROKES RACING CLUB BM70 Handicap - 1200m



19 March 2024 - 16:10

Track Rating: Good 4, Weather: Overcast, Rail Position: True

| Section | Overall | 1000m | 800m | 600m | 400m | 200m |
|------------------------|--------------------------|--------------------------|--------------------------|--------------------------|--------------------------|--------------------------|
| Section Times | 1:10.74 [3] (0:13.44) | 0:57.30 [2] (0:11.31) | 0:45.99 [2] (0:11.39) | 0:34.60 [3] (0:11.22) | 0:23.38 [2] (0:11.36) | 0:12.02 [2] (0:12.02) |
| Average Speed [km/h] | 54.0 | 63.8 | 63.3 | 64.4 | 63.5 | 59.8 |
| Top Speed [km/h] | 67.2 | 67.1 | 64.7 | 65.5 | 64.5 | 62.4 |
| Avg. Dist. to Rail [m] | 6.6 | 0.9 | 0.4 | 0.4 | 2.1 | 4.0 |
| Avg. Stride Freq. [Hz] | 2.3 | 2.3 | 2.3 | 2.4 | 2.4 | 2.3 |
| Avg. Stride Length [m] | 6.4 | 7.6 | 7.6 | 7.6 | 7.4 | 7.3 |



Report Created: Tue 19 March 2024 16:30 GMT+10

[] Ranking at each section and finish

-:--- No data available at this section

NA No data available







Mackay QLD Professional

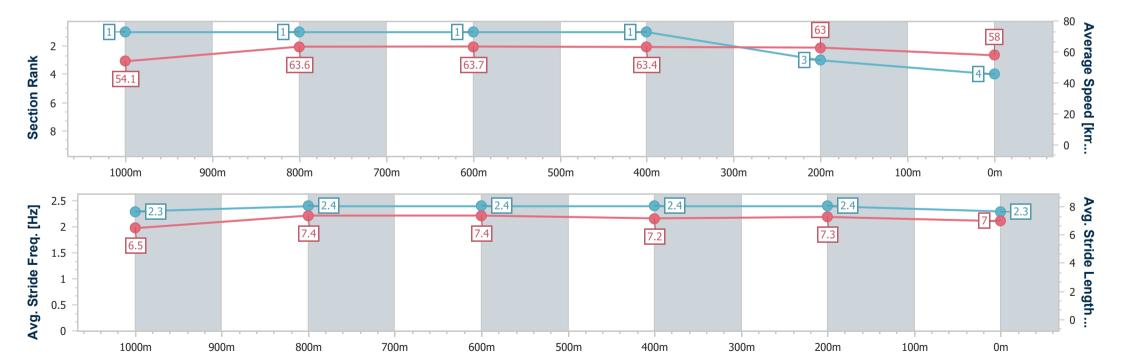
Race 6: LADBROKES RACING CLUB BM70 Handicap - 1200m



19 March 2024 - 16:10

Track Rating: Good 4, Weather: Overcast, Rail Position: True

| Section | Overall | 1000m | 800m | 600m | 400m | 200m |
|------------------------|--------------------------|--------------------------|--------------------------|--------------------------|--------------------------|--------------------------|
| Section Times | 1:11.17 [4] (0:13.42) | 0:57.75 [1] (0:11.26) | 0:46.49 [1] (0:11.29) | 0:35.20 [1] (0:11.34) | 0:23.86 [1] (0:11.48) | 0:12.38 [3] (0:12.38) |
| Average Speed [km/h] | 54.1 | 63.6 | 63.7 | 63.4 | 63.0 | 58.0 |
| Top Speed [km/h] | 66.2 | 66.1 | 64.7 | 64.8 | 63.7 | 61.3 |
| Avg. Dist. to Rail [m] | 4.5 | 0.5 | 0.8 | 0.6 | 1.8 | 2.0 |
| Avg. Stride Freq. [Hz] | 2.3 | 2.4 | 2.4 | 2.4 | 2.4 | 2.3 |
| Avg. Stride Length [m] | 6.5 | 7.4 | 7.4 | 7.2 | 7.3 | 7.0 |



Report Created: Tue 19 March 2024 16:30 GMT+10

[] Ranking at each section and finish

-:--- No data available at this section

NA No data available





Horse/Jockey Name Final Rank Fastest Section Time (Section) Top Speed [km/h] (Section) Race State Bring Me Flowers 5 0:11.32 (1000m) Finished



Mackay QLD Professional

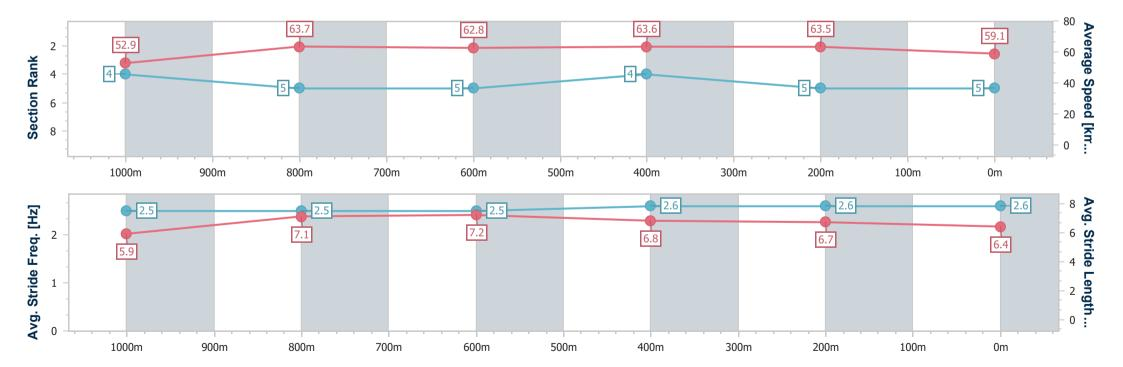
Race 6: LADBROKES RACING CLUB BM70 Handicap - 1200m



19 March 2024 - 16:10

Track Rating: Good 4, Weather: Overcast, Rail Position: True

| Section | Overall | 1000m | 800m | 600m | 400m | 200m |
|------------------------|--------------------------|--------------------------|--------------------------|--------------------------|--------------------------|--------------------------|
| Section Times | 1:11.20 [5] (0:13.62) | 0:57.58 [4] (0:11.32) | 0:46.26 [5] (0:11.38) | 0:34.88 [5] (0:11.33) | 0:23.55 [4] (0:11.36) | 0:12.19 [5] (0:12.19) |
| Average Speed [km/h] | 52.9 | 63.7 | 62.8 | 63.6 | 63.5 | 59.1 |
| Top Speed [km/h] | 66.0 | 65.8 | 64.9 | 64.8 | 64.4 | 63.1 |
| Avg. Dist. to Rail [m] | 1.8 | 0.6 | 0.7 | 1.1 | 1.9 | 2.9 |
| Avg. Stride Freq. [Hz] | 2.5 | 2.5 | 2.5 | 2.6 | 2.6 | 2.6 |
| Avg. Stride Length [m] | 5.9 | 7.1 | 7.2 | 6.8 | 6.7 | 6.4 |



Report Created: Tue 19 March 2024 16:30 GMT+10

[] Ranking at each section and finish

-:--- No data available at this section

NA No data available



Page 6/7



Horse/Jockey Name Harvesta Final Rank 6 Fastest Section Time (Section) 0:11.17 (1000m) Top Speed [km/h] (Section) 66.2 (Overall) Race State Finished



Mackay QLD Professional

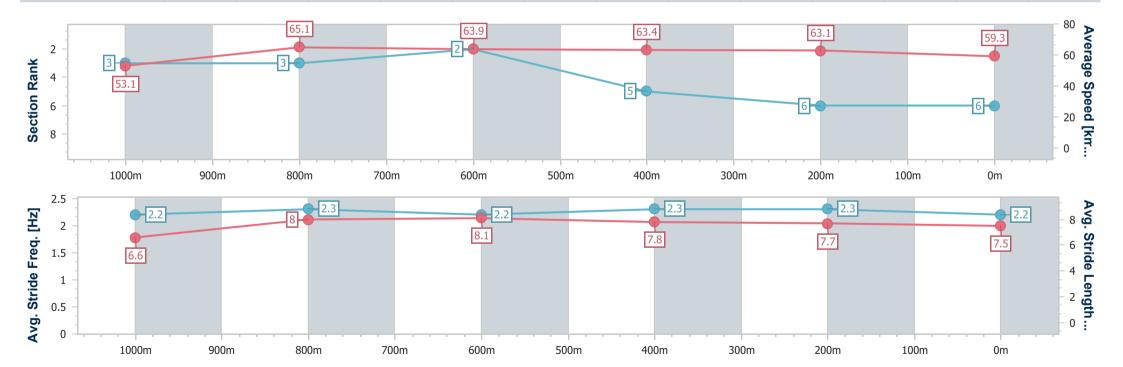
Race 6: LADBROKES RACING CLUB BM70 Handicap - 1200m



19 March 2024 - 16:10

Track Rating: Good 4, Weather: Overcast, Rail Position: True

| Section | Overall | 1000m | 800m | 600m | 400m | 200m |
|------------------------|--------------------------|--------------------------|--------------------------|--------------------------|--------------------------|--------------------------|
| Section Times | 1:11.29 [6] (0:13.61) | 0:57.68 [3] (0:11.17) | 0:46.51 [3] (0:11.32) | 0:35.19 [2] (0:11.57) | 0:23.62 [5] (0:11.50) | 0:12.12 [6] (0:12.12) |
| Average Speed [km/h] | 53.1 | 65.1 | 63.9 | 63.4 | 63.1 | 59.3 |
| Top Speed [km/h] | 66.2 | 65.8 | 64.4 | 64.1 | 63.8 | 62.5 |
| Avg. Dist. to Rail [m] | 3.9 | 1.8 | 1.7 | 2.5 | 5.4 | 6.5 |
| Avg. Stride Freq. [Hz] | 2.2 | 2.3 | 2.2 | 2.3 | 2.3 | 2.2 |
| Avg. Stride Length [m] | 6.6 | 8.0 | 8.1 | 7.8 | 7.7 | 7.5 |



Report Created: Tue 19 March 2024 16:30 GMT+10

No data available at this section

[] Ranking at each section and finish

NA No data available

-0----

