

Race 1: Great Northern Maiden Plate - 1200m

26 March 2024 - 13:45



Track Rating: Heavy 8, Weather: Showers, Rail Position: +8m

Section Field		S				Overall 1:12.98 (0:13.57)	1000m 0:59.41 (0:12.67)	800m 0:46.74 (0:12.62)	600m 0:34.12 (0:11.32)	400m 0:22.80 (0:10.98)	200m 0:11.82 (0:11.82)		Last 600m 0:34.12	
Rank	TAE	3 Horse/Jockey	Barrier	Top Speed [km/h]	Fastest Section							Margin		Distance Travelled [m]
1	5	JENNI SWENESEE	5	67.0	0:10.98	1:12.98 [1]	0:59.41 [1]	0:46.74 [1]	0:34.12 [1]	0:22.80 [1]	0:11.82 [1]	1:12.98	0:34.12	
		Justin Huxtable		600m	400m	(0:13.57)	(0:12.67)	(0:12.62)	(0:11.32)	(0:10.98)	(0:11.82)			
2	4	TOUR DE FIELD	4	65.9	0:11.21	1:13.42 [2]	0:59.52 [3]	0:46.96 [3]	0:34.37 [4]	0:22.88 [3]	0:11.67 [3]	2.61L	0:34.37	+3
		Justin Stanley		400m	400m	(0:13.90)	(0:12.56)	(0:12.59)	(0:11.49)	(0:11.21)	(0:11.67)			
3	3	MASONRY MAN	3	67.1	0:11.19	1:13.49 [3]	0:59.73 [2]	0:47.09 [2]	0:34.62 [2]	0:23.21 [2]	0:12.02 [2]	3.04L	0:34.62	+3
		Emily Lang		600m	400m	(0:13.76)	(0:12.64)	(0:12.47)	(0:11.41)	(0:11.19)	(0:12.02)			
4	1	FRESH START	1	63.9	0:11.65	1:14.92 [4]	1:00.83 [4]	0:48.43 [4]	0:35.90 [3]	0:24.24 [4]	0:12.59 [4]	11.43L	0:35.90	+4
		Tasha Chambers		400m	400m	(0:14.09)	(0:12.40)	(0:12.53)	(0:11.66)	(0:11.65)	(0:12.59)			

Scratched: Make Mine Diamonds (#6), Perfect Oak (#7), Juke Box Jimmy (#2)

Report Created: Wed 27 March 2024 15:00 GMT+1 (Note: Timing is based on position data)

- [] Ranking at each section and finish
- -:--- No data available at this section

NA No data available

SCN Saddle cloth number DNF Did not finish

DNT Did not track

Page 1/5

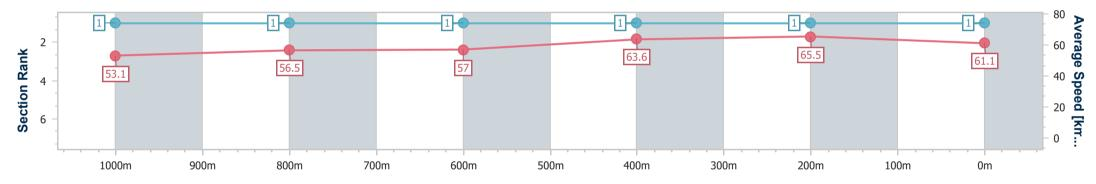
Horse/Jockey Name	Jenni Swenesee
Final Rank	1
Fastest Section Time (Section)	0:10.98 (400m)
Top Speed [km/h] (Section)	67.0 (600m)
Race State	Finished

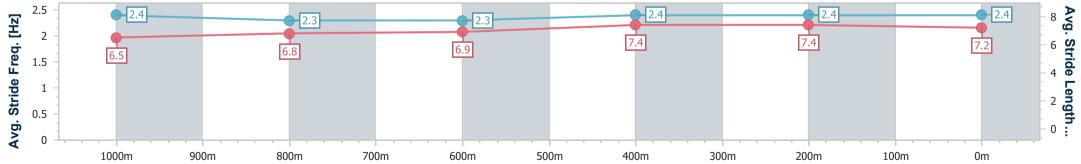
Race 1: Great Northern Maiden Plate - 1200m



26 March 2024 - 13:45 Track Rating: Heavy 8, Weather: Showers, Rail Position: +8m

Section	Overall	1000m	800m	600m	400m	200m				
Section Times	1:12.98 [1] (0:13.57)	0:59.41 [1] (0:12.67)	0:46.74 [1] (0:12.62)	0:34.12 [1] (0:11.32)	0:22.80 [1] (0:10.98)	0:11.82 [1] (0:11.82)				
Average Speed [km/h]	53.1	56.5	57.0	63.6	65.5	61.1				
Top Speed [km/h]	60.6	58.5	58.6	67.0	66.7	64.6				
Avg. Dist. to Rail [m]	3.4	1.2	0.9	2.2	2.6	3.6				
Avg. Stride Freq. [Hz]	2.4	2.3	2.3	2.4	2.4	2.4				
Avg. Stride Length [m]	6.5	6.8	6.9	7.4	7.4	7.2				





Report Created: Wed 27 March 2024 15:00 GMT+10

[] Ranking at each section and finish

-:--- No data available at this section

NA No data available



Page 2/5

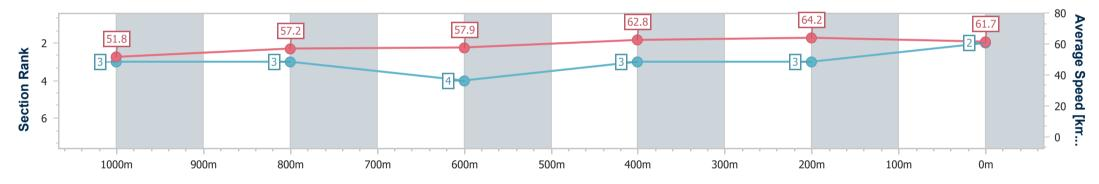
Horse/Jockey Name	Tour De Field	
Final Rank	2	
Fastest Section Time (Section)	0:11.21 (400m)	Ũ
Top Speed [km/h] (Section)	65.9 (400m)	RACING
Race State	Finished	QUEENSLAND

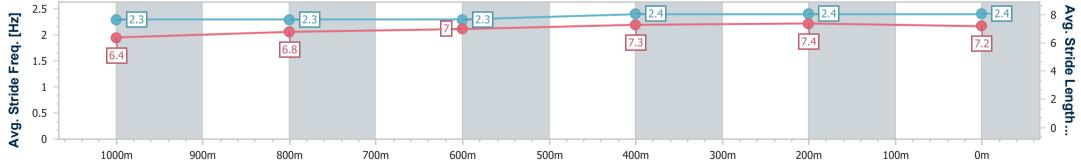
Race 1: Great Northern Maiden Plate - 1200m 26 March 2024 - 13:45



Track Rating: Heavy 8, Weather: Showers, Rail Position: +8m

Section	Overall	1000m	800m	600m	400m	200m				
Section Times	1:13.42 [2] (0:13.90)	0:59.52 [3] (0:12.56)	0:46.96 [3] (0:12.59)	0:34.37 [4] (0:11.49)	0:22.88 [3] (0:11.21)	0:11.67 [3] (0:11.67)				
Average Speed [km/h]	51.8	57.2	57.9	62.8	64.2	61.7				
Top Speed [km/h]	60.3	60.3	60.7	65.6	65.9	63.8				
Avg. Dist. to Rail [m]	2.3	0.4	1.5	2.5	3.3	3.8				
Avg. Stride Freq. [Hz]	2.3	2.3	2.3	2.4	2.4	2.4				
Avg. Stride Length [m]	6.4	6.8	7.0	7.3	7.4	7.2				





Report Created: Wed 27 March 2024 15:00 GMT+10

[] Ranking at each section and finish

-:--- No data available at this section

NA No data available



Page 3/5

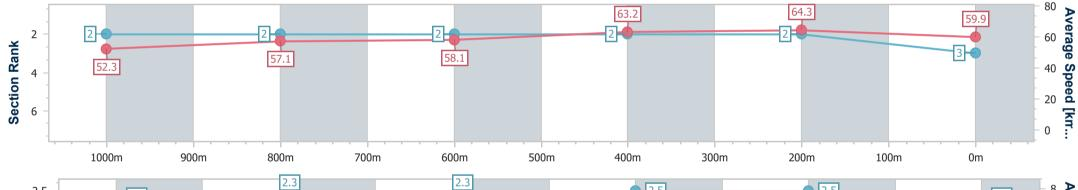
Horse/Jockey Name	Masonry Man		
Final Rank	3		
Fastest Section Time (Section)	0:11.19 (400m)	U U	
Top Speed [km/h] (Section)	67.1 (600m)	RACING	
Race State	Finished	QUEENSLAND	Т

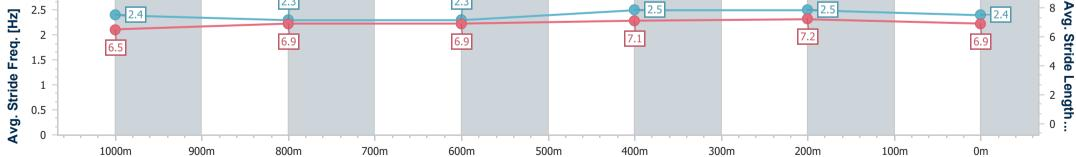
Race 1: Great Northern Maiden Plate - 1200m 26 March 2024 - 13:45



Track Rating: Heavy 8, Weather: Showers, Rail Position: +8m

Section	Overall	1000m	800m	600m	400m	200m
Section Times	1:13.49 [3] (0:13.76)	0:59.73 [2] (0:12.64)	0:47.09 [2] (0:12.47)	0:34.62 [2] (0:11.41)	0:23.21 [2] (0:11.19)	0:12.02 [2] (0:12.02)
Average Speed [km/h]	52.3	57.1	58.1	63.2	64.3	59.9
Top Speed [km/h]	59.3	59.2	61.4	67.1	66.0	62.3
Avg. Dist. to Rail [m]	1.3	0.3	1.0	2.7	4.3	5.0
Avg. Stride Freq. [Hz]	2.4	2.3	2.3	2.5	2.5	2.4
Avg. Stride Length [m]	6.5	6.9	6.9	7.1	7.2	6.9





Report Created: Wed 27 March 2024 15:00 GMT+10

[] Ranking at each section and finish

-:--- No data available at this section

NA No data available



Page 4/5

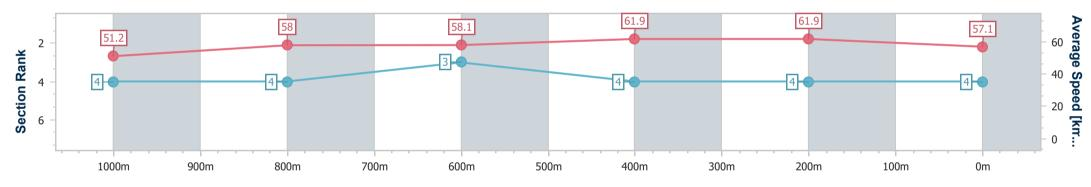
	Horse/Jockey Name	Fresh Start	
	Final Rank	4	
	Fastest Section Time (Section)	0:11.65 (400m)	Ũ
- 1	Top Speed [km/h] (Section)	63.9 (400m)	RACING
	Race State	Finished	QUEENSLAND

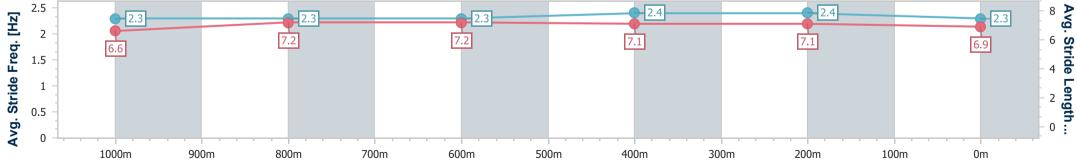
Race 1: Great Northern Maiden Plate - 1200m 26 March 2024 - 13:45



Track Rating: Heavy 8, Weather: Showers, Rail Position: +8m

Section	Overall	1000m	800m	600m	400m	200m				
Section Times	1:14.92 [4] (0:14.09)	1:00.83 [4] (0:12.40)	0:48.43 [4] (0:12.53)	0:35.90 [3] (0:11.66)	0:24.24 [4] (0:11.65)	0:12.59 [4] (0:12.59)				
Average Speed [km/h]	51.2	58.0	58.1	61.9	61.9	57.1				
Top Speed [km/h]	61.5	61.1	60.1	62.9	63.9	59.3				
Avg. Dist. to Rail [m]	2.0	0.3	1.6	3.4	3.9	3.8				
Avg. Stride Freq. [Hz]	2.3	2.3	2.3	2.4	2.4	2.3				
Avg. Stride Length [m]	6.6	7.2	7.2	7.1	7.1	6.9				





Report Created: Wed 27 March 2024 15:00 GMT+10

[] Ranking at each section and finish

-:--- No data available at this section

NA No data available



Page 5/5