

# **Sunshine Coast Poly Track QLD Professional**

# Race 7: VALE HARRY REED BENCHMARK 65 Handicap - 1100m



31 March 2024 - 16:27

Track Rating: Synthetic, Weather: Overcast, Rail Position: True

Rank   TAB   Horse/Jockey   Barrier   Top Speed   Fastest   Section   Sect	Section Field		5				Overall 1:04.80 (0:08.00)	1000m 0:56.80 (0:10.73)	800m 0:46.07 (0:11.38)	600m 0:34.69 (0:11.66)	400m 0:23.03 (0:11.39)	200m 0:11.64 (0:11.64)		Last 600m 0:34.69	
Boris Thomton	Rank	TAB	B Horse/Jockey	Barrier									Margin		Distance Travelled [m]
2       1 MINKS STAR Michael Rodd       1 67.8       0:08.09       1:05.01 [2]       0:56.92 [3]       0:46.13 [3]       0:34.70 [2]       0:23.01 [4]       0:11.73 [2]       1L       0:34.70       +5         Michael Rodd       1000m       Overall       (0:08.09)       (0:10.79)       (0:11.43)       (0:11.69)       (0:11.28)       (0:11.73)	1	3	GALAXY GENERAL	3	67.3	0:08.00	1:04.80 [1]	0:56.80 [1]	0:45.84 [5]	0:34.39 [4]	0:22.84 [3]	0:11.64 [1]	1:04.80	0:34.39	
Michael Rodd 1000m Overall (0:08.09) (0:10.79) (0:11.43) (0:11.69) (0:11.28) (0:11.73)  3 8 ADALIE 8 67.0 0:08.10 1:05.25 [3] 0:57.15 [4] 0:46.23 [7] 0:34.79 [7] 0:23.08 [7] 0:11.73 [5] 2.3L 0:34.79 +3 (0:11.73)  4 9 TOW THE LINE 9 68.8 0:08.17 1:05.29 [4] 0:57.12 [7] 0:46.33 [4] 0:34.95 [3] 0:23.35 [2] 0:11.93 [4] 2.5L 0:34.95 +8 (0:11.93)  5 11 MAXIE TAP 11 67.7 0:08.66 1:05.54 [5] 0:56.88 [9] 0:45.90 [9] 0:34.81 [9] 0:23.32 [9] 0:11.85 [8] 3.8L 0:34.81 -1 (0:11.85)  6 6 BELISTIC MAN 6 69.2 0:08.04 1:05.58 [6] 0:57.54 [2] 0:46.85 [1] 0:35.47 [1] 0:23.81 [1] 0:12.28 [3] 4L 0:35.47 +4 (0:18.34) [4] [1.54] [1.54] [1.54] [1.55] [1.55.34 [2] 0:34.35 [3] 0:33.35 [2] 0:11.35 (0:11.29) [3.34]			Boris Thornton		1000m	Overall	(0:08.00)	(0:10.96)	(0:11.45)	(0:11.55)	(0:11.20)	(0:11.64)			
3         8 ADALIE Cejay Graham         8         67.0         0:8.10         1:05.25 [3]         0:57.15 [4]         0:46.23 [7]         0:34.79 [7]         0:23.08 [7]         0:11.73 [5]         2.3L         0:34.79         +3           4         9 TOW THE LINE Cody Collis         9         68.8         0:08.17         1:05.29 [4]         0:57.12 [7]         0:46.33 [4]         0:34.95 [3]         0:23.35 [2]         0:11.93 [4]         2.5L         0:34.95         +8           Cody Collis         1000m         Overall         (0:08.17)         (0:10.79)         (0:11.38)         (0:11.60)         (0:11.42)         (0:11.93 [4]         2.5L         0:34.95         +8           5         11 MAXIE TAP         11 67.7         0:08.66         1:05.54 [5]         0:56.88 [9]         0:45.90 [9]         0:34.81 [9]         0:23.32 [9]         0:11.85 [8]         3.8L         0:34.81         -1           Trudy Thornton         1000m         Overall         (0:08.66)         (0:10.98)         (0:11.09)         (0:11.49)         (0:11.47)         (0:11.85)           6         BELISTIC MAN Jim Byrne         6         69.2         0:08.04         1:05.58 [6]         0:57.54 [2]         0:46.85 [1]         0:35.47 [1]         0:23.81 [1]         0:12.28 [3]         4L </th <th>2</th> <th>1</th> <th>MINKS STAR</th> <th>1</th> <th>67.8</th> <th>0:08.09</th> <th>1:05.01 [2]</th> <th>0:56.92 [3]</th> <th>0:46.13 [3]</th> <th>0:34.70 [2]</th> <th>0:23.01 [4]</th> <th>0:11.73 [2]</th> <th>1L</th> <th>0:34.70</th> <th>+5</th>	2	1	MINKS STAR	1	67.8	0:08.09	1:05.01 [2]	0:56.92 [3]	0:46.13 [3]	0:34.70 [2]	0:23.01 [4]	0:11.73 [2]	1L	0:34.70	+5
Cejay Graham         1000m         Overall         (0:08.10)         (0:10.92)         (0:11.44)         (0:11.71)         (0:11.35)         (0:11.73)           4         9 TOW THE LINE Cody Collis         9 68.8         0:08.17         1:05.29 [4]         0:57.12 [7]         0:46.33 [4]         0:34.95 [3]         0:23.35 [2]         0:11.93 [4]         2.5L         0:34.95         +8           Cody Collis         1000m         Overall         (0:08.17)         (0:10.79)         (0:11.38)         (0:11.60)         (0:11.42)         (0:11.93)           5         11 MAXIE TAP         11 67.7         0:08.66         1:05.54 [5]         0:56.88 [9]         0:45.90 [9]         0:34.81 [9]         0:23.32 [9]         0:11.85 [8]         3.8L         0:34.81         -1           Trudy Thornton         1000m         Overall         (0:08.66)         (0:10.98)         (0:11.09)         (0:11.49)         (0:11.47)         (0:11.85)         3.8L         0:34.81         -1           Trudy Thornton         6         69.2         0:08.04         1:05.58 [6]         0:57.54 [2]         0:46.85 [1]         0:35.47 [1]         0:12.28 [3]         4L         0:35.47         +4           Jim Byrne         1000m         Overall         (0:08.04)         (0:10.69)			Michael Rodd		1000m	Overall	(0:08.09)	(0:10.79)	(0:11.43)	(0:11.69)	(0:11.28)	(0:11.73)			
4 9 TOW THE LINE Cody Collis 1000m Overall (0:08.17) (0:10.79) (0:11.38) (0:11.60) (0:11.42) (0:11.93   2.5L 0:34.95 +8 (0:11.93   2.5L 0:34.95   3.8L 0:34.95   3.8L 0:34.95   3.8L 0:34.95   3.8L 0:34.95   3.8L 0:34.81   3.8L 0:34.	3	8	ADALIE	8	67.0	0:08.10	1:05.25 [3]	0:57.15 [4]	0:46.23 [7]	0:34.79 [7]	0:23.08 [7]	0:11.73 [5]	2.3L	0:34.79	+3
Cody Collis 1000m Overall (0:08.17) (0:10.79) (0:11.38) (0:11.60) (0:11.42) (0:11.93)  5 11 MAXIE TAP 11 67.7 0:08.66 1:05.54 [5] 0:56.88 [9] 0:45.90 [9] 0:34.81 [9] 0:23.32 [9] 0:11.85 [8] 3.8L 0:34.81 -1  Trudy Thornton 1000m Overall (0:08.66) (0:10.98) (0:11.09) (0:11.49) (0:11.47) (0:11.85)  6 6 BELISTIC MAN 6 69.2 0:08.04 1:05.58 [6] 0:57.54 [2] 0:46.85 [1] 0:35.47 [1] 0:23.81 [1] 0:12.28 [3] 4L 0:35.47 +4  Jim Byrne 1000m Overall (0:08.04) (0:10.69) (0:11.38) (0:11.66) (0:11.53) (0:12.28)  7 10 SHAJAEA 10 67.8 0:08.13 1:05.73 [7] 0:57.60 [5] 0:46.62 [8] 0:35.23 [8] 0:23.54 [8] 0:12.11 [6] 4.8L 0:35.23 +5  Robbie Dolan 1000m Overall (0:08.13) (0:10.98) (0:11.39) (0:11.69) (0:11.43) (0:12.11)  8 4 MR VISTA 4 68.6 0:08.19 1:05.81 [8] 0:57.62 [8] 0:46.81 [6] 0:35.37 [5] 0:23.64 [6] 0:12.12 [9] 5.1L 0:35.37 +9  Dale Smith 1000m Overall (0:08.19) (0:10.81) (0:10.81) (0:11.44) (0:11.73) (0:11.52) (0:12.50 [7] 6.9L 0:35.67 +8			Cejay Graham		1000m	Overall	(0:08.10)	(0:10.92)	(0:11.44)	(0:11.71)	(0:11.35)	(0:11.73)			
5       11       MAXIE TAP       11       67.7       0:08.66       1:05.54 [5]       0:56.88 [9]       0:45.90 [9]       0:34.81 [9]       0:23.32 [9]       0:11.85 [8]       3.8L       0:34.81       -1         Trudy Thornton       1000m       Overall       (0:08.66)       (0:10.98)       (0:11.09)       (0:11.47)       (0:11.85)       0:35.47       +4         6       6       BELISTIC MAN Jim Byrne       6       69.2       0:08.04       1:05.58 [6]       0:57.54 [2]       0:46.85 [1]       0:35.47 [1]       0:12.28 [3]       4L       0:35.47       +4         9       3       1000m       Overall       (0:08.04)       (0:10.69)       (0:11.38)       (0:11.66)       (0:11.53)       (0:12.28)         10       SHAJAEA       10       67.8       0:08.13       1:05.73 [7]       0:57.60 [5]       0:46.62 [8]       0:35.23 [8]       0:23.54 [8]       0:12.11 [6]       4.8L       0:35.23       +5         Robbie Dolan       1000m       Overall       (0:08.13)       (0:10.98)       (0:11.39)       (0:11.69)       (0:11.43)       (0:12.11)         8       4       MR VISTA       4       68.6       0:08.19       1:05.81 [8]       0:57.62 [8]       0:46.81 [6]       0:35.37 [5]	4	9	TOW THE LINE	9	68.8	0:08.17	1:05.29 [4]	0:57.12 [7]	0:46.33 [4]	0:34.95 [3]	0:23.35 [2]	0:11.93 [4]	2.5L	0:34.95	+8
Trudy Thornton 1000m Overall (0:08.66) (0:10.98) (0:11.09) (0:11.47) (0:11.85)  6 6 BELISTIC MAN 6 69.2 0:08.04 1:05.58 [6] 0:57.54 [2] 0:46.85 [1] 0:35.47 [1] 0:23.81 [1] 0:12.28 [3] 4L 0:35.47 +4  Jim Byrne 1000m Overall (0:08.04) (0:10.69) (0:11.38) (0:11.66) (0:11.53) (0:12.28)  7 10 SHAJAEA 10 67.8 0:08.13 1:05.73 [7] 0:57.60 [5] 0:46.62 [8] 0:35.23 [8] 0:23.54 [8] 0:12.11 [6] 4.8L 0:35.23 +5  Robbie Dolan 1000m Overall (0:08.13) (0:10.98) (0:11.39) (0:11.69) (0:11.43) (0:12.11)  8 4 MR VISTA 4 68.6 0:08.19 1:05.81 [8] 0:57.62 [8] 0:46.81 [6] 0:35.37 [5] 0:23.64 [6] 0:12.12 [9] 5.1L 0:35.37 +9  Dale Smith 1000m Overall (0:08.19) (0:10.81) (0:10.81) (0:11.44) (0:11.73) (0:11.52) (0:12.12)  9 2 SERIGALA 2 69.1 0:08.16 1:06.13 [9] 0:57.97 [6] 0:47.29 [2] 0:35.67 [6] 0:24.10 [5] 0:12.50 [7] 6.9L 0:35.67 +8			Cody Collis		1000m	Overall	(0:08.17)	(0:10.79)	(0:11.38)	(0:11.60)	(0:11.42)	(0:11.93)			
6 6 BELISTIC MAN Jim Byrne 1000m Overall (0:08.04) 1:05.58 [6] 0:57.54 [2] 0:46.85 [1] 0:35.47 [1] 0:23.81 [1] 0:12.28 [3] 4L 0:35.47 +4    0:35.47   1	5	11	MAXIE TAP	11	67.7	0:08.66	1:05.54 [5]	0:56.88 [9]	0:45.90 [9]	0:34.81 [9]	0:23.32 [9]	0:11.85 [8]	3.8L	0:34.81	-1
Jim Byrne         1000m         Overall         (0:08.04)         (0:10.69)         (0:11.38)         (0:11.66)         (0:11.53)         (0:12.28)           7         10         SHAJAEA         10         67.8         0:08.13         1:05.73 [7]         0:57.60 [5]         0:46.62 [8]         0:35.23 [8]         0:23.54 [8]         0:12.11 [6]         4.8L         0:35.23         +5           Robbie Dolan         1000m         Overall         (0:08.13)         (0:10.98)         (0:11.39)         (0:11.69)         (0:11.43)         (0:12.11)           8         4         MR VISTA         4         68.6         0:08.19         1:05.81 [8]         0:57.62 [8]         0:46.81 [6]         0:35.37 [5]         0:23.64 [6]         0:12.12 [9]         5.1L         0:35.37         +9           Dale Smith         1000m         Overall         (0:08.19)         (0:10.81)         (0:11.44)         (0:11.73)         (0:11.52)         (0:12.12)           9         2         SERIGALA         2         69.1         0:08.16         1:06.13 [9]         0:57.97 [6]         0:47.29 [2]         0:35.67 [6]         0:24.10 [5]         0:12.50 [7]         6.9L         0:35.67         +8			Trudy Thornton		1000m	Overall	(0:08.66)	(0:10.98)	(0:11.09)	(0:11.49)	(0:11.47)	(0:11.85)			
7 10 SHAJAEA 10 67.8 0:08.13 1:05.73 [7] 0:57.60 [5] 0:46.62 [8] 0:35.23 [8] 0:23.54 [8] 0:12.11 [6] 4.8L 0:35.23 +5  Robbie Dolan 1000m Overall (0:08.13) (0:10.98) (0:11.39) (0:11.69) (0:11.43) (0:12.11)  8 4 MR VISTA 4 68.6 0:08.19 1:05.81 [8] 0:57.62 [8] 0:46.81 [6] 0:35.37 [5] 0:23.64 [6] 0:12.12 [9] 5.1L 0:35.37 +9  Dale Smith 1000m Overall (0:08.19) (0:10.81) (0:10.81) (0:11.44) (0:11.73) (0:11.52) (0:12.12)  9 2 SERIGALA 2 69.1 0:08.16 1:06.13 [9] 0:57.97 [6] 0:47.29 [2] 0:35.67 [6] 0:24.10 [5] 0:12.50 [7] 6.9L 0:35.67 +8	6	6	BELISTIC MAN	6	69.2	0:08.04	1:05.58 [6]	0:57.54 [2]	0:46.85 [1]	0:35.47 [1]	0:23.81 [1]	0:12.28 [3]	4L	0:35.47	+4
Robbie Dolan 1000m Overall (0:08.13) (0:10.98) (0:11.39) (0:11.69) (0:11.43) (0:12.11)  8 4 MR VISTA 4 68.6 0:08.19 1:05.81 [8] 0:57.62 [8] 0:46.81 [6] 0:35.37 [5] 0:23.64 [6] 0:12.12 [9] 5.1L 0:35.37 +9  Dale Smith 1000m Overall (0:08.19) (0:10.81) (0:11.44) (0:11.73) (0:11.52) (0:12.12)  9 2 SERIGALA 2 69.1 0:08.16 1:06.13 [9] 0:57.97 [6] 0:47.29 [2] 0:35.67 [6] 0:24.10 [5] 0:12.50 [7] 6.9L 0:35.67 +8			Jim Byrne		1000m	Overall	(0:08.04)	(0:10.69)	(0:11.38)	(0:11.66)	(0:11.53)	(0:12.28)			
8       4       MR VISTA       4       68.6       0:08.19       1:05.81 [8]       0:57.62 [8]       0:46.81 [6]       0:35.37 [5]       0:23.64 [6]       0:12.12 [9]       5.1L       0:35.37       +9         9       2       SERIGALA       2       69.1       0:08.16       1:06.13 [9]       0:57.97 [6]       0:47.29 [2]       0:35.67 [6]       0:24.10 [5]       0:12.50 [7]       6.9L       0:35.67       +8	7	10	SHAJAEA	10	67.8	0:08.13	1:05.73 [7]	0:57.60 [5]	0:46.62 [8]	0:35.23 [8]	0:23.54 [8]	0:12.11 [6]	4.8L	0:35.23	+5
Dale Smith  1000m  Overall  (0:08.19)  (0:11.44)  (0:11.73)  (0:11.52)  (0:12.12)  9 2 SERIGALA  2 69.1  0:08.16  1:06.13 [9]  0:57.97 [6]  0:47.29 [2]  0:35.67 [6]  0:24.10 [5]  0:12.50 [7]  6.9L  0:35.67  +8			Robbie Dolan		1000m	Overall	(0:08.13)	(0:10.98)	(0:11.39)	(0:11.69)	(0:11.43)	(0:12.11)			
9 2 SERIGALA 2 69.1 0:08.16 1:06.13 [9] 0:57.97 [6] 0:47.29 [2] 0:35.67 [6] 0:24.10 [5] 0:12.50 [7] 6.9L 0:35.67 +8	8	4	MR VISTA	4	68.6	0:08.19	1:05.81 [8]	0:57.62 [8]	0:46.81 [6]	0:35.37 [5]	0:23.64 [6]	0:12.12 [9]	5.1L	0:35.37	+9
			Dale Smith		1000m	Overall	(0:08.19)	(0:10.81)	(0:11.44)	(0:11.73)	(0:11.52)	(0:12.12)			
Nozi Tomizawa 1000m Overall (0:08.16) (0:10.68) (0:11.62) (0:11.57) (0:11.60) (0:12.50)	9	2	SERIGALA	2	69.1	0:08.16	1:06.13 [9]	0:57.97 [6]	0:47.29 [2]	0:35.67 [6]	0:24.10 [5]	0:12.50 [7]	6.9L	0:35.67	+8
			Nozi Tomizawa		1000m	Overall	(0:08.16)	(0:10.68)	(0:11.62)	(0:11.57)	(0:11.60)	(0:12.50)			

Scratched: Our Red Planet (#7), Our Rocketman (#5)

Report Created: Sun 31 March 2024 16:53 GMT+10 (Note: Timing is based on position data)

[] Ranking at each section and finish .:-..- No data available at this section

No data available

NA

SCN Saddle cloth number
DNF Did not finish
DNT Did not track





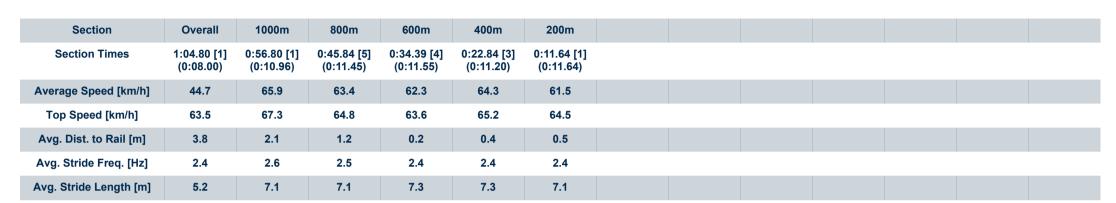
Horse/Jockey Name	Galaxy General
Final Rank	1
Fastest Section Time (Section)	0:08.00 (Overall)
Top Speed [km/h] (Section)	67.3 (1000m)
Race State	Finished

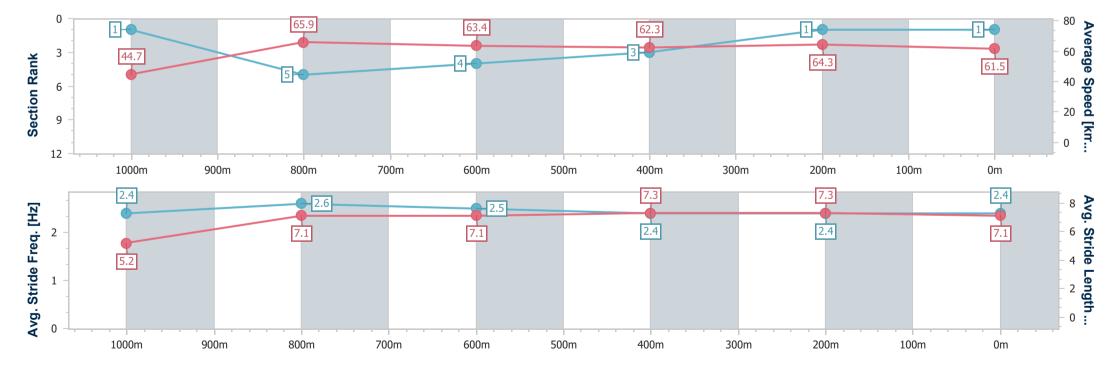




31 March 2024 - 16:27

Track Rating: Synthetic, Weather: Overcast, Rail Position: True





Report Created: Sun 31 March 2024 16:53 GMT+10

[] Ranking at each section and finish

-:--- No data available at this section





Horse/Jockey Name	Minks Star
Final Rank	2
Fastest Section Time (Section)	0:08.09 (Overall)
Top Speed [km/h] (Section)	67.8 (1000m)
Race State	Finished

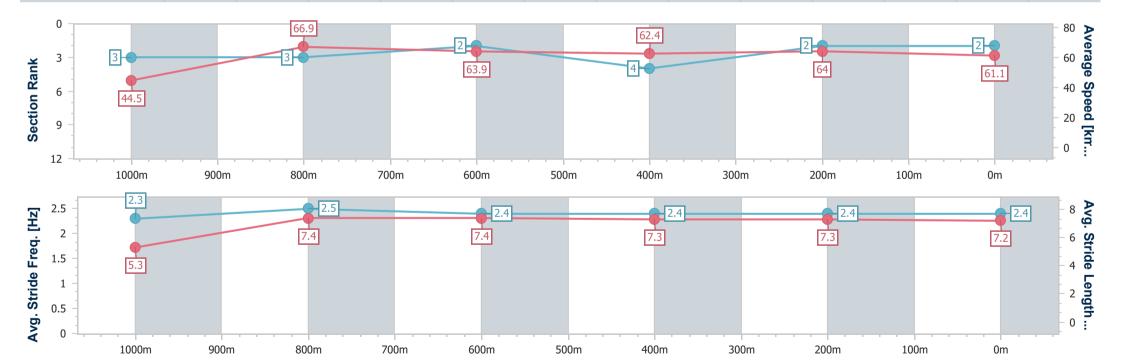




31 March 2024 - 16:27

Track Rating: Synthetic, Weather: Overcast, Rail Position: True

Section	Overall	1000m	800m	600m	400m	200m				
Section Times	1:05.01 [2] (0:08.09)	0:56.92 [3] (0:10.79)	0:46.13 [3] (0:11.43)	0:34.70 [2] (0:11.69)	0:23.01 [4] (0:11.28)	0:11.73 [2] (0:11.73)				
Average Speed [km/h]	44.5	66.9	63.9	62.4	64.0	61.1				
Top Speed [km/h]	64.7	67.8	66.6	64.0	64.3	63.1				
Avg. Dist. to Rail [m]	6.8	5.1	1.9	2.3	2.7	4.6				
Avg. Stride Freq. [Hz]	2.3	2.5	2.4	2.4	2.4	2.4				
Avg. Stride Length [m]	5.3	7.4	7.4	7.3	7.3	7.2				



Report Created: Sun 31 March 2024 16:53 GMT+10

[] Ranking at each section and finish

-:---- No data available at this section





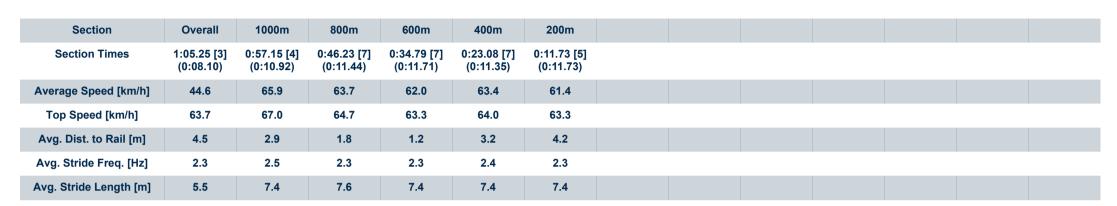
Horse/Jockey Name	Adalie
Final Rank	3
Fastest Section Time (Section)	0:08.10 (Overall)
Top Speed [km/h] (Section)	67.0 (1000m)
Race State	Finished

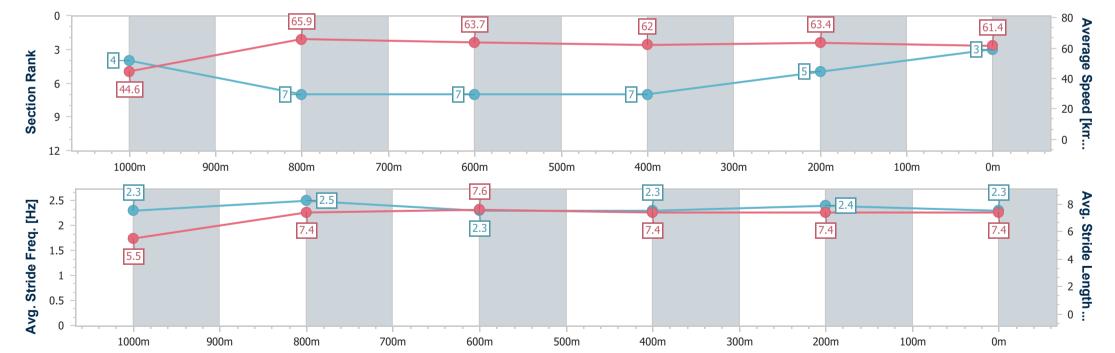




31 March 2024 - 16:27

Track Rating: Synthetic, Weather: Overcast, Rail Position: True





Report Created: Sun 31 March 2024 16:53 GMT+10

[] Ranking at each section and finish

-:--- No data available at this section





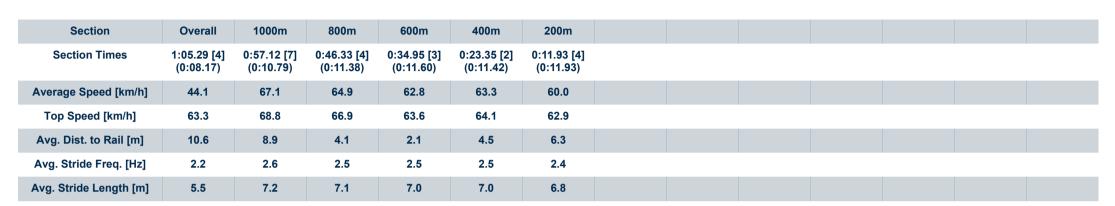
Horse/Jockey Name	Tow The Line
Final Rank	4
Fastest Section Time (Section)	0:08.17 (Overall)
Top Speed [km/h] (Section)	68.8 (1000m)
Race State	Finished

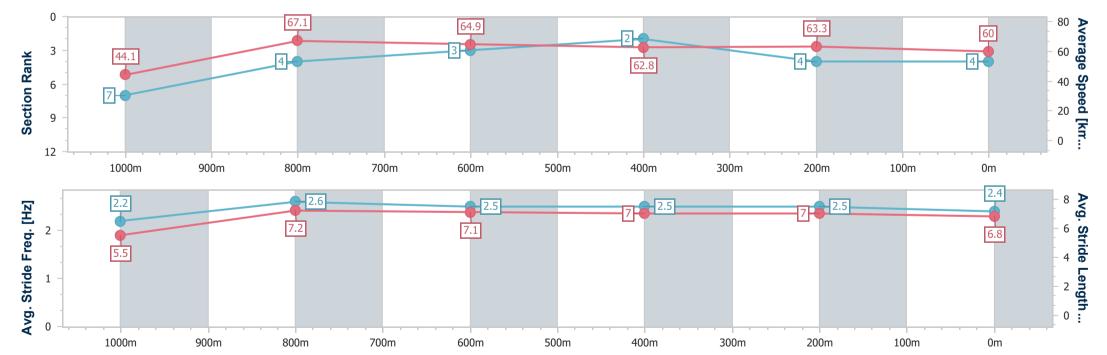




31 March 2024 - 16:27

Track Rating: Synthetic, Weather: Overcast, Rail Position: True





Report Created: Sun 31 March 2024 16:53 GMT+10

Page 5/10

[] Ranking at each section and finish No data available at this section

NA No data available

-:----





Horse/Jockey Name	Maxie Tap
Final Rank	5
Fastest Section Time (Section)	0:08.66 (Overall)
Top Speed [km/h] (Section)	67.7 (1000m)
Race State	Finished

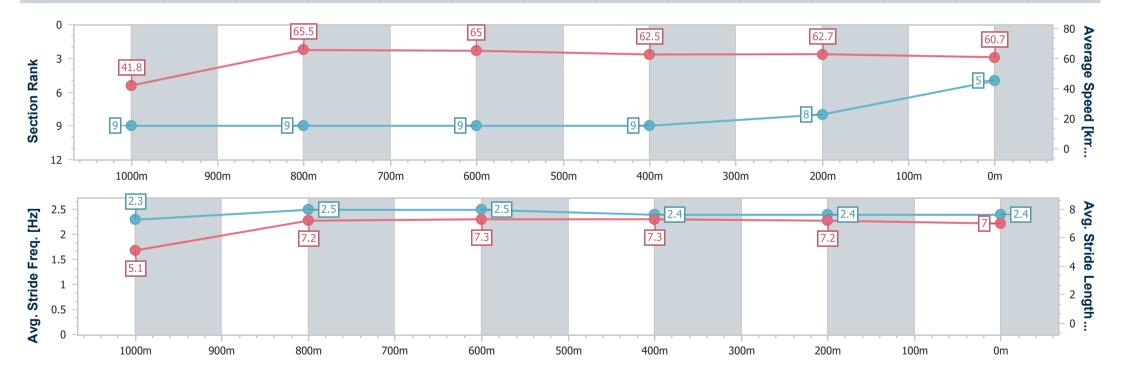




31 March 2024 - 16:27

Track Rating: Synthetic, Weather: Overcast, Rail Position: True

Section	Overall	1000m	800m	600m	400m	200m
Section Times	1:05.54 [5] (0:08.66)	0:56.88 [9] (0:10.98)	0:45.90 [9] (0:11.09)	0:34.81 [9] (0:11.49)	0:23.32 [9] (0:11.47)	0:11.85 [8] (0:11.85)
Average Speed [km/h]	41.8	65.5	65.0	62.5	62.7	60.7
Top Speed [km/h]	60.2	67.7	67.2	63.5	63.6	62.1
Avg. Dist. to Rail [m]	4.4	1.9	0.7	0.4	0.2	0.6
Avg. Stride Freq. [Hz]	2.3	2.5	2.5	2.4	2.4	2.4
Avg. Stride Length [m]	5.1	7.2	7.3	7.3	7.2	7.0



Report Created: Sun 31 March 2024 16:53 GMT+10

[] Ranking at each section and finish

-:--- No data available at this section

NA No data available



Page 6/10



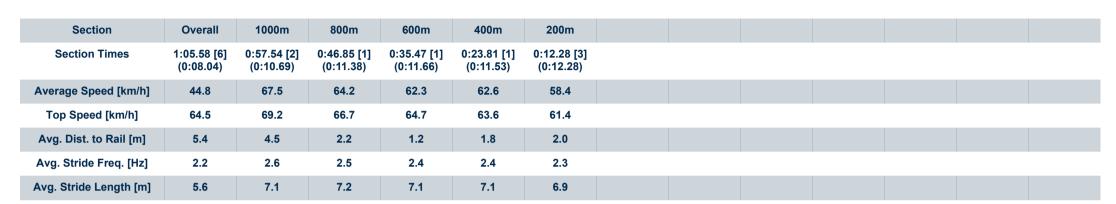
Horse/Jockey Name	Belistic Man
Final Rank	6
Fastest Section Time (Section)	0:08.04 (Overall)
Top Speed [km/h] (Section)	69.2 (1000m)
Race State	Finished

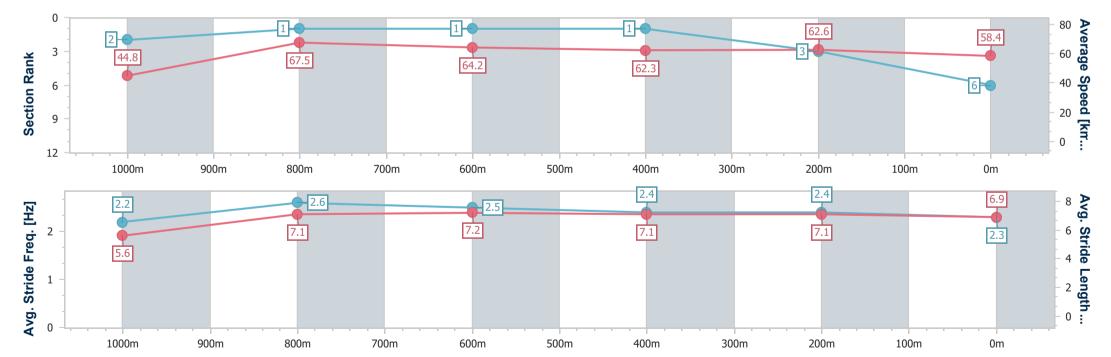




31 March 2024 - 16:27

Track Rating: Synthetic, Weather: Overcast, Rail Position: True





Report Created: Sun 31 March 2024 16:53 GMT+10

[] Ranking at each section and finish

-:--- No data available at this section





Horse/Jockey Name	Shajaea
Final Rank	7
Fastest Section Time (Section)	0:08.13 (Overall)
Top Speed [km/h] (Section)	67.8 (1000m)
Race State	Finished

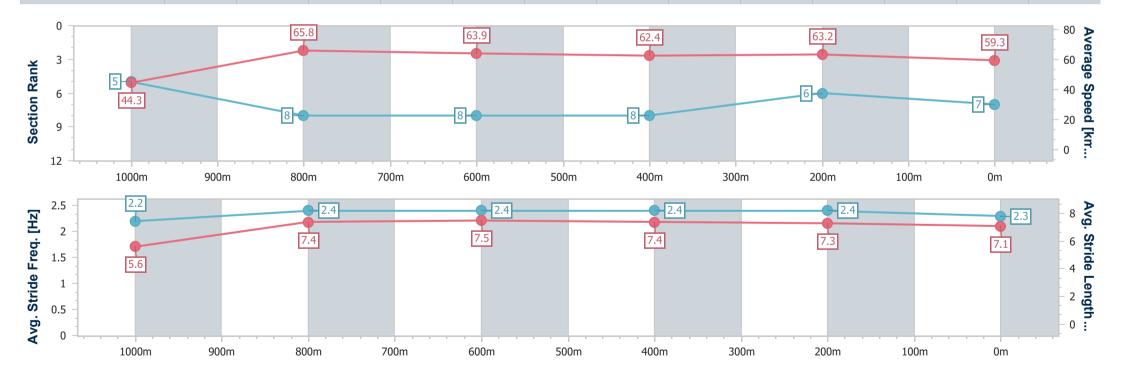




31 March 2024 - 16:27

Track Rating: Synthetic, Weather: Overcast, Rail Position: True

Section	Overall	1000m	800m	600m	400m	200m
Section Times	1:05.73 [7] (0:08.13)	0:57.60 [5] (0:10.98)	0:46.62 [8] (0:11.39)	0:35.23 [8] (0:11.69)	0:23.54 [8] (0:11.43)	0:12.11 [6] (0:12.11)
Average Speed [km/h]	44.3	65.8	63.9	62.4	63.2	59.3
Top Speed [km/h]	63.8	67.8	65.8	63.9	64.0	62.8
Avg. Dist. to Rail [m]	7.3	5.3	2.1	1.7	6.2	8.1
Avg. Stride Freq. [Hz]	2.2	2.4	2.4	2.4	2.4	2.3
Avg. Stride Length [m]	5.6	7.4	7.5	7.4	7.3	7.1



Report Created: Sun 31 March 2024 16:53 GMT+10

[] Ranking at each section and finish

-:--- No data available at this section





Horse/Jockey Name	Mr Vista
Final Rank	8
Fastest Section Time (Section)	0:08.19 (Overall)
Top Speed [km/h] (Section)	68.6 (1000m)
Race State	Finished

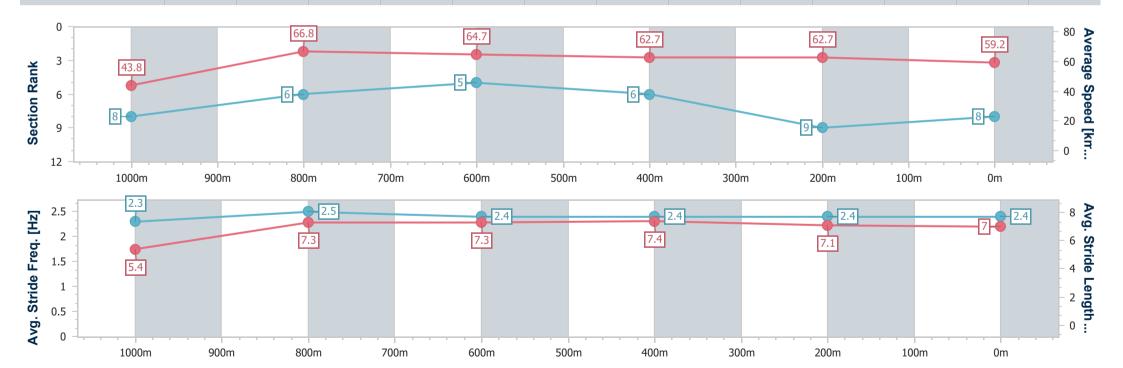




31 March 2024 - 16:27

Track Rating: Synthetic, Weather: Overcast, Rail Position: True

Section	Overall	1000m	800m	600m	400m	200m
Section Times	1:05.81 [8] (0:08.19)	0:57.62 [8] (0:10.81)	0:46.81 [6] (0:11.44)	0:35.37 [5] (0:11.73)	0:23.64 [6] (0:11.52)	0:12.12 [9] (0:12.12)
Average Speed [km/h]	43.8	66.8	64.7	62.7	62.7	59.2
Top Speed [km/h]	63.4	68.6	67.2	64.2	64.9	62.6
Avg. Dist. to Rail [m]	8.5	6.9	3.7	3.5	6.2	8.8
Avg. Stride Freq. [Hz]	2.3	2.5	2.4	2.4	2.4	2.4
Avg. Stride Length [m]	5.4	7.3	7.3	7.4	7.1	7.0



Report Created: Sun 31 March 2024 16:53 GMT+10

[] Ranking at each section and finish

-:--- No data available at this section





Horse/Jockey Name	Serigala
Final Rank	9
Fastest Section Time (Section)	0:08.16 (Overall)
Top Speed [km/h] (Section)	69.1 (1000m)
Race State	Finished

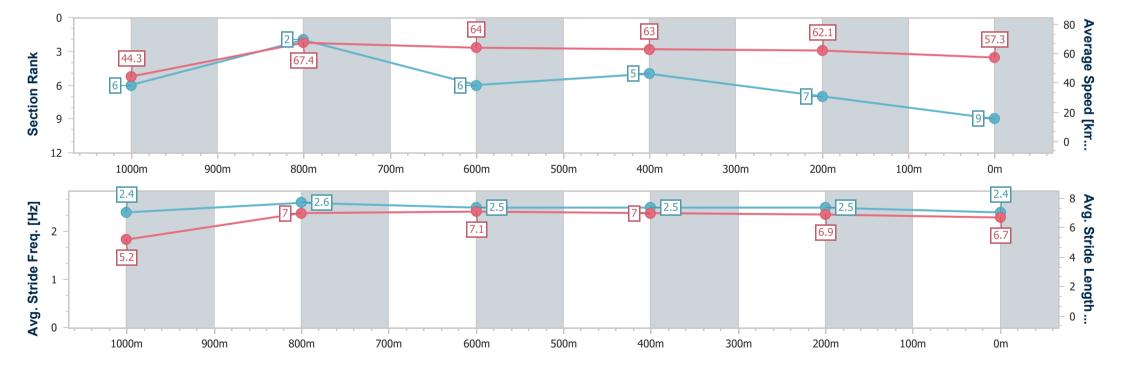




31 March 2024 - 16:27

Track Rating: Synthetic, Weather: Overcast, Rail Position: True

Section	Overall	1000m	800m	600m	400m	200m
Section Times	1:06.13 [9] (0:08.16)	0:57.97 [6] (0:10.68)	0:47.29 [2] (0:11.62)	0:35.67 [6] (0:11.57)	0:24.10 [5] (0:11.60)	0:12.50 [7] (0:12.50)
Average Speed [km/h]	44.3	67.4	64.0	63.0	62.1	57.3
Top Speed [km/h]	64.0	69.1	66.8	65.6	64.9	59.9
Avg. Dist. to Rail [m]	7.9	7.4	4.5	2.1	4.2	7.2
Avg. Stride Freq. [Hz]	2.4	2.6	2.5	2.5	2.5	2.4
Avg. Stride Length [m]	5.2	7.0	7.1	7.0	6.9	6.7



Report Created: Sun 31 March 2024 16:53 GMT+10

[] Ranking at each section and finish

-:--- No data available at this section

NA No data available



Page 10/10