

## Race 3: LADBROKES RACING CLUB QTIS Three-Year-Old Maiden Handicap - 1300m

26 April 2024 - 13:57



Track Rating: Good 4, Weather: Fine, Rail Position: True

Section Field		s				Overall 1:16.71 (0:07.03)	1200m 1:09.68 (0:11.26)	1000m 0:58.42 (0:11.06)	800m 0:47.36 (0:11.38)	600m 0:35.98 (0:11.94)	400m 0:24.04 (0:11.86)	Last 600m 0:35.98	
Rank	TAE	3 Horse/Jockey	Barrier	Top Speed [km/h]	Fastest Section								Distance Travelled [m]
1	1	REPLACE THE ACE	5	65.7	0:07.61	1:16.71 [1]	1:09.10 [7]	0:57.85 [7]	0:46.70 [7]	0:35.38 [7]	0:23.57 [7]	0:35.38	
		Jackson Murphy		1200m	Overall	(0:07.61)	(0:11.25)	(0:11.15)	(0:11.32)	(0:11.81)	(0:11.74)		
2	8	SNUGGLE BANG YAHOO	4	65.3	0:07.24	1:16.81 [2]	1:09.57 [4]	0:58.19 [6]	0:46.95 [6]	0:35.49 [6]	0:23.70 [6]	0:35.49	+6
		Scott Sheargold		1200m	Overall	(0:07.24)	(0:11.38)	(0:11.24)	(0:11.46)	(0:11.79)	(0:11.69)		
3	4	RUMBLING BOY	1	66.8	0:07.08	1:17.03 [3]	1:09.95 [2]	0:58.74 [1]	0:47.68 [1]	0:36.30 [1]	0:24.36 [1]	0:36.30	+1
		Gabrielle Semmens		1000m	Overall	(0:07.08)	(0:11.21)	(0:11.06)	(0:11.38)	(0:11.94)	(0:11.86)		
4	2	MISS FARSTAR	3	66.4	0:07.35	1:17.20 [4]	1:09.85 [6]	0:58.63 [5]	0:47.59 [5]	0:36.21 [3]	0:24.38 [3]	0:36.21	+1
		Kirk Matheson		1000m	Overall	(0:07.35)	(0:11.22)	(0:11.04)	(0:11.38)	(0:11.83)	(0:11.96)		
5	6	CERARED	2	65.6	0:07.03	1:17.42 [5]	1:10.39 [1]	0:59.10 [2]	0:47.87 [3]	0:36.35 [5]	0:24.38 [5]	0:36.35	+8
		Chris Whiteley		1000m	Overall	(0:07.03)	(0:11.29)	(0:11.23)	(0:11.52)	(0:11.97)	(0:11.95)		
6	3	NAHEIGHTKAY	7	65.7	0:07.74	1:17.59 [6]	1:09.85 [8]	0:58.56 [8]	0:47.29 [8]	0:35.79 [8]	0:24.20 [8]	0:35.79	+6
		Chelsea Jokic		1000m	Overall	(0:07.74)	(0:11.29)	(0:11.27)	(0:11.50)	(0:11.59)	(0:11.81)		
7	5	RIVERVIEW RED	6	66.8	0:07.25	1:17.67 [7]	1:10.42 [5]	0:59.29 [4]	0:48.12 [4]	0:36.64 [4]	0:24.75 [4]	0:36.64	+9
		Ryan Wiggins		1200m	Overall	(0:07.25)	(0:11.13)	(0:11.17)	(0:11.48)	(0:11.89)	(0:12.06)		
8	7	ALL POWERED UP	8	68.2	0:07.23	1:17.94 [8]	1:10.71 [3]	0:59.59 [3]	0:48.55 [2]	0:37.07 [2]	0:25.14 [2]	0:37.07	+8
		Adrian Layt		1000m	Overall	(0:07.23)	(0:11.12)	(0:11.04)	(0:11.48)	(0:11.93)	(0:12.15)		

Report Created: Fri 26 April 2024 14:16 GMT+10

[] Ranking at each section and finish

NA No data available at this section
NA No data available

SCN

Saddle cloth number

DNF Did not finishDNT Did not track

(Note: Timing is based on position data)





## Race 3: LADBROKES RACING CLUB QTIS Three-Year-Old Maiden Handicap - 1300m

26 April 2024 - 13:57



Track Rating: Good 4, Weather: Fine, Rail Position: True

 Section
 200m
 Last 600m

 Field Times
 0:12.18
 0:35.98

 (0:12.18)
 0:42.18
 0:35.98

						(-			
Rank	TAB	Horse/Jockey	Barrier	Top Speed [km/h]	Fastest Section		Margin		Distance Travelled [m]
1	1	REPLACE THE ACE	5	65.7	0:07.61	0:11.83 [4]	1:16.71	0:35.38	
		Jackson Murphy		1200m	Overall	(0:11.83)			
2	8	SNUGGLE BANG YAHOO	4	65.3	0:07.24	0:12.01 [3]	0.1L	0:35.49	+6
		Scott Sheargold		1200m	Overall	(0:12.01)			
3	4	RUMBLING BOY	1	66.8	0:07.08	0:12.50 [1]	0.22L	0:36.30	+1
		Gabrielle Semmens		1000m	Overall	(0:12.50)			
4	2	MISS FARSTAR	3	66.4	0:07.35	0:12.42 [2]	0.17L	0:36.21	+1
		Kirk Matheson		1000m	Overall	(0:12.42)			
5	6	CERARED	2	65.6	0:07.03	0:12.43 [7]	0.22L	0:36.35	+8
		Chris Whiteley		1000m	Overall	(0:12.43)			
6	3	NAHEIGHTKAY	7	65.7	0:07.74	0:12.39 [8]	0.17L	0:35.79	+6
		Chelsea Jokic		1000m	Overall	(0:12.39)			
7	5	RIVERVIEW RED	6	66.8	0:07.25	0:12.69 [6]	0.08L	0:36.64	+9
		Ryan Wiggins		1200m	Overall	(0:12.69)			
8	7	ALL POWERED UP	8	68.2	0:07.23	0:12.99 [5]	0.27L	0:37.07	+8
		Adrian Layt		1000m	Overall	(0:12.99)			

Report Created: Fri 26 April 2024 14:16 GMT+10 (Note: Timing is based on position data)

Ranking at each section and finish

No data available at this section

NA No data available

[]

SCN Saddle cloth number
DNF Did not finish
DNT Did not track





Horse/Jockey Name	Replace The Ace
Final Rank	1
Fastest Section Time (Section)	0:07.61 (Overall)
Top Speed [km/h] (Section)	65.7 (1200m)
Race State	Finished



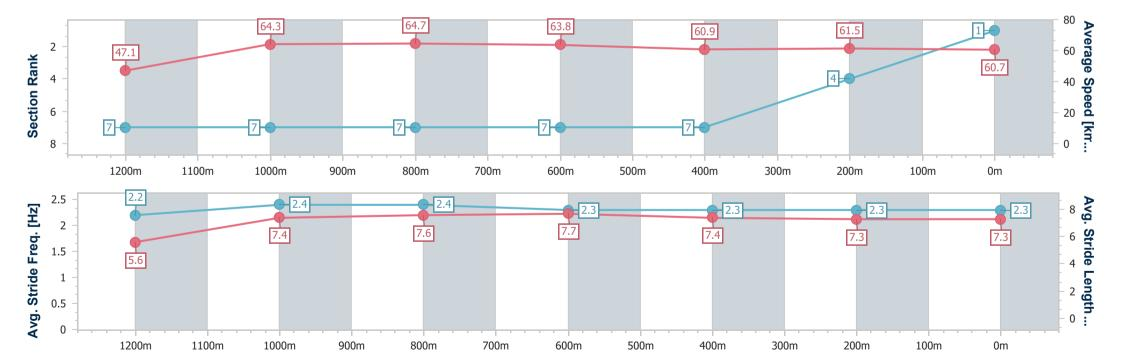
## Race 3: LADBROKES RACING CLUB QTIS Three-Year-Old Maiden Handicap - 1300m



26 April 2024 - 13:57

Track Rating: Good 4, Weather: Fine, Rail Position: True

Section	Overall	1200m	1000m	800m	600m	400m	200m
Section Times	1:16.71 [1] (0:07.61)	1:09.10 [7] (0:11.25)	0:57.85 [7] (0:11.15)	0:46.70 [7] (0:11.32)	0:35.38 [7] (0:11.81)	0:23.57 [7] (0:11.74)	0:11.83 [4] (0:11.83)
Average Speed [km/h]	47.1	64.3	64.7	63.8	60.9	61.5	60.7
Top Speed [km/h]	60.7	65.7	65.7	65.3	61.5	63.1	63.3
Avg. Dist. to Rail [m]	9.8	2.5	0.7	0.6	0.8	1.7	0.8
Avg. Stride Freq. [Hz]	2.2	2.4	2.4	2.3	2.3	2.3	2.3
Avg. Stride Length [m]	5.6	7.4	7.6	7.7	7.4	7.3	7.3



Report Created: Fri 26 April 2024 14:16 GMT+10

[] Ranking at each section and finish

-:--- No data available at this section

NA No data available



Page 3/10



# Horse/Jockey Name Final Rank 2 Fastest Section Time (Section) Top Speed [km/h] (Section) Race State Snuggle Bang Yahoo 2 0:07.24 (Overall) 65.3 (1200m) Finished



#### Mackay QLD Professional

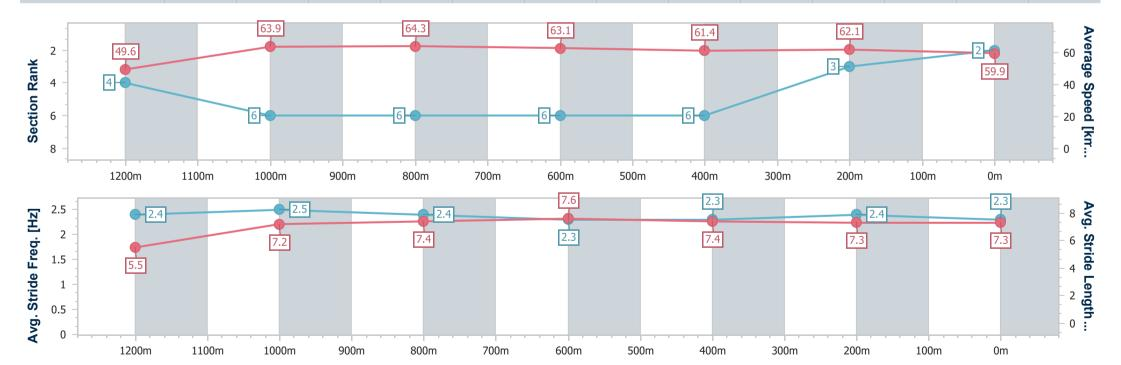
## Race 3: LADBROKES RACING CLUB QTIS Three-Year-Old Maiden Handicap - 1300m



26 April 2024 - 13:57

Track Rating: Good 4, Weather: Fine, Rail Position: True

Section	Overall	1200m	1000m	800m	600m	400m	200m	
Section Times	1:16.81 [2] (0:07.24)	1:09.57 [4] (0:11.38)	0:58.19 [6] (0:11.24)	0:46.95 [6] (0:11.46)	0:35.49 [6] (0:11.79)	0:23.70 [6] (0:11.69)	0:12.01 [3] (0:12.01)	
Average Speed [km/h]	49.6	63.9	64.3	63.1	61.4	62.1	59.9	
Top Speed [km/h]	60.2	65.3	64.8	65.2	62.1	63.5	63.4	
Avg. Dist. to Rail [m]	10.3	4.1	1.9	1.7	1.0	5.3	5.9	
Avg. Stride Freq. [Hz]	2.4	2.5	2.4	2.3	2.3	2.4	2.3	
Avg. Stride Length [m]	5.5	7.2	7.4	7.6	7.4	7.3	7.3	



Report Created: Fri 26 April 2024 14:16 GMT+10

[] Ranking at each section and finish

-:--- No data available at this section

NA No data available



Page 4/10



# Horse/Jockey Name Rumbling Boy Final Rank 3 Fastest Section Time (Section) Top Speed [km/h] (Section) Race State Rumbling Boy 6:07.08 (Overall) Finished



#### Mackay QLD Professional

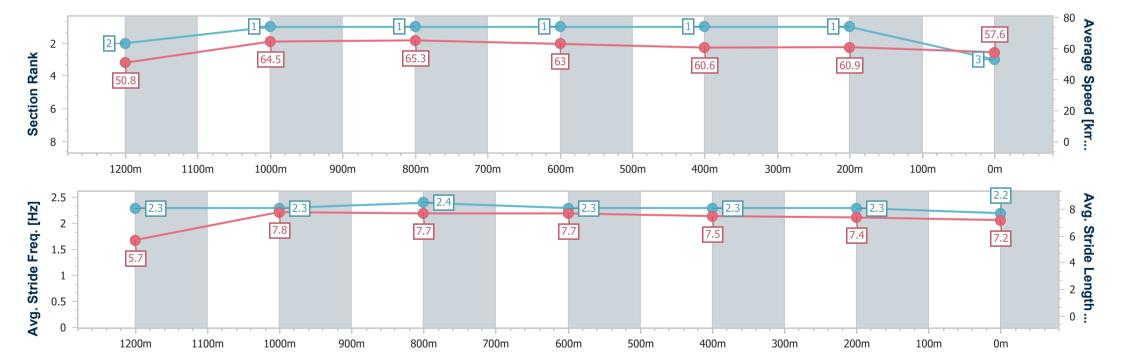
## Race 3: LADBROKES RACING CLUB QTIS Three-Year-Old Maiden Handicap - 1300m



26 April 2024 - 13:57

Track Rating: Good 4, Weather: Fine, Rail Position: True

Section	Overall	1200m	1000m	800m	600m	400m	200m	
Section Times	1:17.03 [3] (0:07.08)	1:09.95 [2] (0:11.21)	0:58.74 [1] (0:11.06)	0:47.68 [1] (0:11.38)	0:36.30 [1] (0:11.94)	0:24.36 [1] (0:11.86)	0:12.50 [1] (0:12.50)	
Average Speed [km/h]	50.8	64.5	65.3	63.0	60.6	60.9	57.6	
Top Speed [km/h]	64.0	66.1	66.8	65.6	61.3	62.3	60.0	
Avg. Dist. to Rail [m]	6.3	1.7	0.5	0.4	0.8	2.5	4.4	
Avg. Stride Freq. [Hz]	2.3	2.3	2.4	2.3	2.3	2.3	2.2	
Avg. Stride Length [m]	5.7	7.8	7.7	7.7	7.5	7.4	7.2	



Report Created: Fri 26 April 2024 14:16 GMT+10

[] Ranking at each section and finish

-:--- No data available at this section

NA No data available



Page 5/10



# Horse/Jockey Name Miss Farstar Final Rank 4 Fastest Section Time (Section) 0:07.35 (Overall) Top Speed [km/h] (Section) 66.4 (1000m) Race State Finished



#### **Mackay QLD Professional**

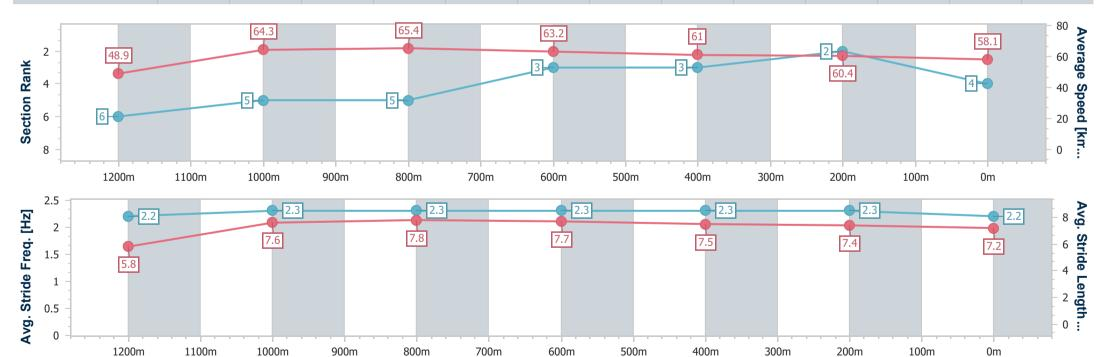
## Race 3: LADBROKES RACING CLUB QTIS Three-Year-Old Maiden Handicap - 1300m



26 April 2024 - 13:57

Track Rating: Good 4, Weather: Fine, Rail Position: True

Section	Overall	1200m	1000m	800m	600m	400m	200m
Section Times	1:17.20 [4]	1:09.85 [6]	0:58.63 [5]	0:47.59 [5]	0:36.21 [3]	0:24.38 [3]	0:12.42 [2]
	(0:07.35)	(0:11.22)	(0:11.04)	(0:11.38)	(0:11.83)	(0:11.96)	(0:12.42)
Average Speed [km/h]	48.9	64.3	65.4	63.2	61.0	60.4	58.1
Top Speed [km/h]	61.2	65.6	66.4	65.6	61.7	61.0	60.6
Avg. Dist. to Rail [m]	8.6	2.1	0.7	0.3	0.6	3.3	5.4
Avg. Stride Freq. [Hz]	2.2	2.3	2.3	2.3	2.3	2.3	2.2
Avg. Stride Length [m]	5.8	7.6	7.8	7.7	7.5	7.4	7.2



Report Created: Fri 26 April 2024 14:16 GMT+10

[] Ranking at each section and finish

-:--- No data available at this section

NA No data available





Horse/Jockey Name	Cerared
Final Rank	5
Fastest Section Time (Section)	0:07.03 (Overall)
Top Speed [km/h] (Section)	65.6 (1000m)
Race State	Finished



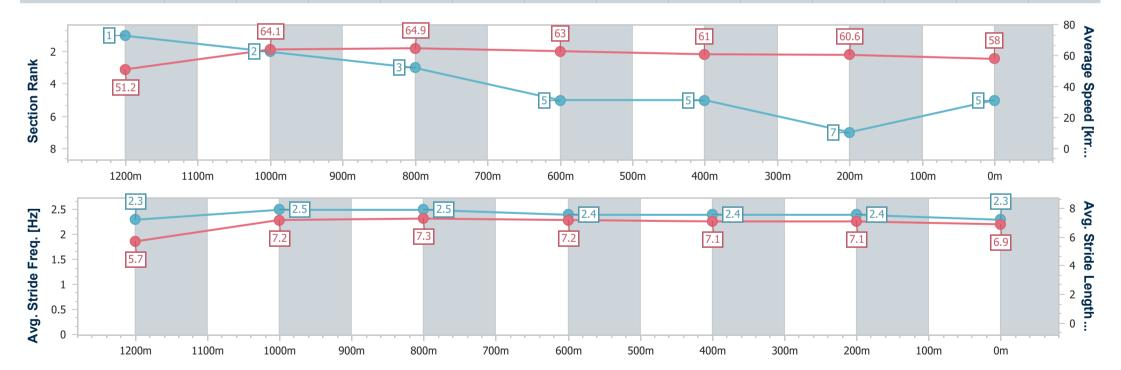
## Race 3: LADBROKES RACING CLUB QTIS Three-Year-Old Maiden Handicap - 1300m



26 April 2024 - 13:57

Track Rating: Good 4, Weather: Fine, Rail Position: True

Section	Overall	1200m	1000m	800m	600m	400m	200m
Section Times	1:17.42 [5] (0:07.03)	1:10.39 [1] (0:11.29)	0:59.10 [2] (0:11.23)	0:47.87 [3] (0:11.52)	0:36.35 [5] (0:11.97)	0:24.38 [5] (0:11.95)	0:12.43 [7] (0:12.43)
Average Speed [km/h]	51.2	64.1	64.9	63.0	61.0	60.6	58.0
Top Speed [km/h]	62.3	65.1	65.6	64.7	61.5	62.1	61.7
Avg. Dist. to Rail [m]	8.8	4.4	4.1	2.5	1.8	3.1	2.8
Avg. Stride Freq. [Hz]	2.3	2.5	2.5	2.4	2.4	2.4	2.3
Avg. Stride Length [m]	5.7	7.2	7.3	7.2	7.1	7.1	6.9



Report Created: Fri 26 April 2024 14:16 GMT+10

[] Ranking at each section and finish

-:--- No data available at this section

NA No data available



Page 7/10



# Horse/Jockey Name Naheightkay Final Rank 6 Fastest Section Time (Section) Top Speed [km/h] (Section) Race State Naheightkay 6 0:07.74 (Overall) Finished



#### Mackay QLD Professional

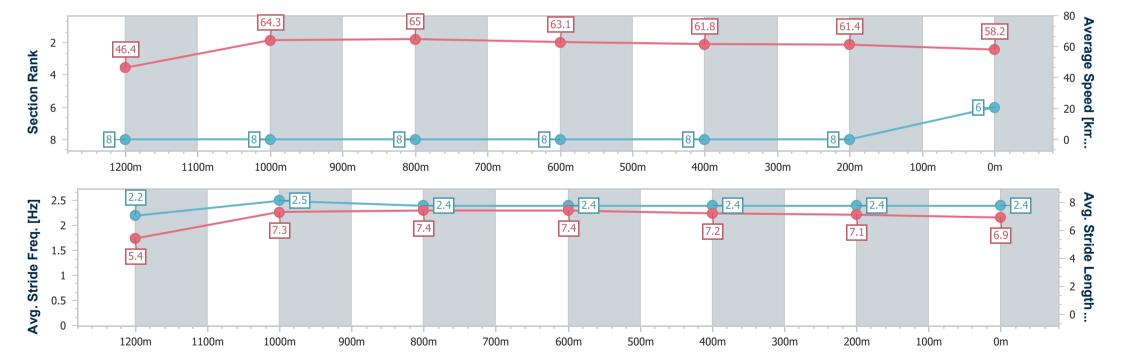
## Race 3: LADBROKES RACING CLUB QTIS Three-Year-Old Maiden Handicap - 1300m



26 April 2024 - 13:57

Track Rating: Good 4, Weather: Fine, Rail Position: True

Section	Overall	1200m	1000m	800m	600m	400m	200m
Section Times	1:17.59 [6] (0:07.74)	1:09.85 [8] (0:11.29)	0:58.56 [8] (0:11.27)	0:47.29 [8] (0:11.50)	0:35.79 [8] (0:11.59)	0:24.20 [8] (0:11.81)	0:12.39 [8] (0:12.39)
Average Speed [km/h]	46.4	64.3	65.0	63.1	61.8	61.4	58.2
Top Speed [km/h]	61.8	65.3	65.7	64.4	63.5	63.1	60.6
Avg. Dist. to Rail [m]	12.3	5.4	5.1	3.1	0.9	5.8	7.3
Avg. Stride Freq. [Hz]	2.2	2.5	2.4	2.4	2.4	2.4	2.4
Avg. Stride Length [m]	5.4	7.3	7.4	7.4	7.2	7.1	6.9



Report Created: Fri 26 April 2024 14:16 GMT+10

[] Ranking at each section and finish

-:--- No data available at this section

NA No data available



Page 8/10



Horse/Jockey Name	Riverview Red
Final Rank	7
Fastest Section Time (Section)	0:07.25 (Overall)
Top Speed [km/h] (Section)	66.8 (1200m)
Race State	Finished



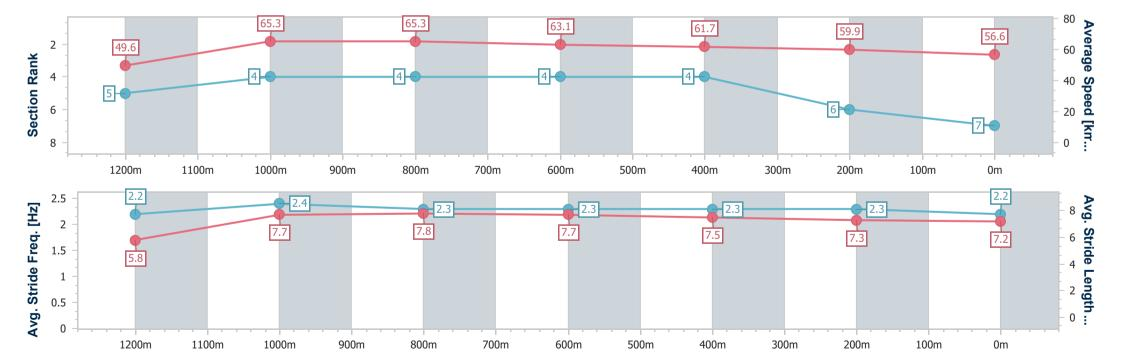
## Race 3: LADBROKES RACING CLUB QTIS Three-Year-Old Maiden Handicap - 1300m



26 April 2024 - 13:57

Track Rating: Good 4, Weather: Fine, Rail Position: True

Section	Overall	1200m	1000m	800m	600m	400m	200m
Section Times	1:17.67 [7] (0:07.25)	1:10.42 [5] (0:11.13)	0:59.29 [4] (0:11.17)	0:48.12 [4] (0:11.48)	0:36.64 [4] (0:11.89)	0:24.75 [4] (0:12.06)	0:12.69 [6] (0:12.69)
Average Speed [km/h]	49.6	65.3	65.3	63.1	61.7	59.9	56.6
Top Speed [km/h]	60.9	66.8	65.7	65.4	61.9	61.4	59.3
Avg. Dist. to Rail [m]	11.2	5.7	3.7	3.0	1.8	4.1	5.7
Avg. Stride Freq. [Hz]	2.2	2.4	2.3	2.3	2.3	2.3	2.2
Avg. Stride Length [m]	5.8	7.7	7.8	7.7	7.5	7.3	7.2



Report Created: Fri 26 April 2024 14:16 GMT+10

[] Ranking at each section and finish

-:--.- No data available at this section

NA No data available



Page 9/10



# Horse/Jockey Name All Powered Up Final Rank 8 Fastest Section Time (Section) 0:07.23 (Overall) Top Speed [km/h] (Section) 68.2 (1000m) Race State Finished



#### Mackay QLD Professional

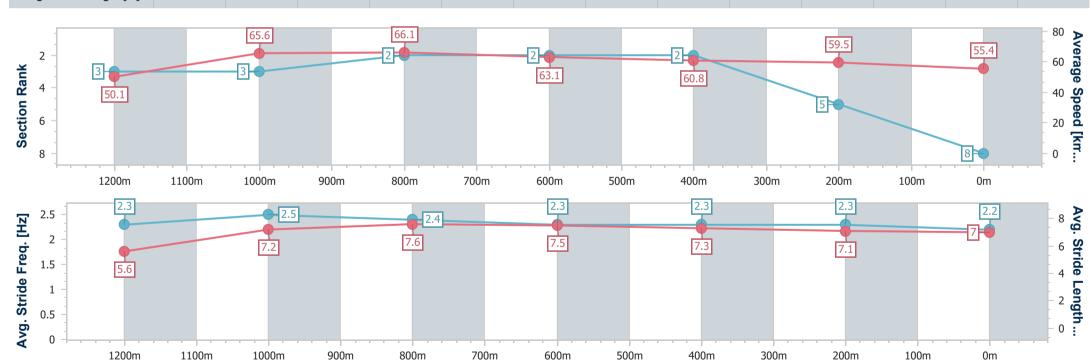
## Race 3: LADBROKES RACING CLUB QTIS Three-Year-Old Maiden Handicap - 1300m



26 April 2024 - 13:57

Track Rating: Good 4, Weather: Fine, Rail Position: True

Section	Overall	1200m	1000m	800m	600m	400m	200m
Section Times	1:17.94 [8] (0:07.23)	1:10.71 [3] (0:11.12)	0:59.59 [3] (0:11.04)	0:48.55 [2] (0:11.48)	0:37.07 [2] (0:11.93)	0:25.14 [2] (0:12.15)	0:12.99 [5] (0:12.99)
Average Speed [km/h]	50.1	65.6	66.1	63.1	60.8	59.5	55.4
Top Speed [km/h]	62.3	67.9	68.2	64.0	61.9	61.0	58.2
Avg. Dist. to Rail [m]	13.0	9.2	4.8	1.3	1.1	4.1	4.5
Avg. Stride Freq. [Hz]	2.3	2.5	2.4	2.3	2.3	2.3	2.2
Avg. Stride Length [m]	5.6	7.2	7.6	7.5	7.3	7.1	7.0



Report Created: Fri 26 April 2024 14:16 GMT+10

[] Ranking at each section and finish

-:--- No data available at this section

NA No data available



Page 10/10