



Eagle Farm QLD Professional

Race 2: MOUNT FRANKLIN BENCHMARK 78 Handicap - 2400m

27 April 2024 - 12:14



BRISBANE
RACING CLUB

Track Rating: Soft 5, Weather: Fine, Rail Position: +3m

Section		Overall	2200m	2000m	1800m	1600m	1400m	1200m	Last 600m				
Field Times		2:34.15 (0:14.90)	2:19.25 (0:12.62)	2:06.63 (0:12.69)	1:53.94 (0:13.28)	1:40.66 (0:13.36)	1:27.30 (0:13.30)	1:14.00 (0:13.42)	0:35.11				
Rank	TAB Horse/Jockey	Barrier	Top Speed [km/h]	Fastest Section	Distance Travelled [m]								
1	1 TAPILDOODLEDO Justin Huxtable	3	65.9 400m	0:11.21 400m	2:34.15 [1] (0:15.33)	2:18.82 [5] (0:12.55)	2:06.27 [5] (0:12.86)	1:53.41 [4] (0:13.22)	1:40.19 [4] (0:13.26)	1:26.93 [3] (0:13.25)	1:13.68 [3] (0:13.43)	0:34.61	
2	7 BAK DA MAN Robbie Dolan	9	66.1 400m	0:11.10 400m	2:34.33 [2] (0:15.59)	2:18.74 [7] (0:12.51)	2:06.23 [7] (0:13.05)	1:53.18 [8] (0:13.30)	1:39.88 [8] (0:13.19)	1:26.69 [8] (0:13.29)	1:13.40 [8] (0:13.29)	0:34.83	+10
3	10 SHEZADANDI Bailey Wheeler	2	66.4 600m	0:11.28 400m	2:34.47 [3] (0:15.19)	2:19.28 [3] (0:12.63)	2:06.65 [4] (0:12.98)	1:53.67 [5] (0:13.36)	1:40.31 [5] (0:13.25)	1:27.06 [7] (0:13.34)	1:13.72 [7] (0:13.45)	0:34.75	+8
4	3 HELEVA DEEL Jake Molloy	8	65.3 400m	0:11.24 400m	2:34.52 [4] (0:15.59)	2:18.93 [8] (0:12.77)	2:06.16 [9] (0:13.08)	1:53.08 [9] (0:13.31)	1:39.77 [9] (0:12.98)	1:26.79 [9] (0:13.30)	1:13.49 [9] (0:13.40)	0:34.72	+2
5	9 PORT MOURANT Jim Byrne	10	64.0 400m	0:11.41 400m	2:34.80 [5] (0:15.61)	2:19.19 [9] (0:12.50)	2:06.69 [8] (0:12.89)	1:53.80 [6] (0:13.22)	1:40.58 [6] (0:13.13)	1:27.45 [6] (0:13.18)	1:14.27 [4] (0:13.42)	0:35.28	-2
6	5 HADOUKEN Jag Guthmann-Chester	1	63.8 600m	0:11.58 400m	2:34.84 [6] (0:14.90)	2:19.94 [1] (0:12.62)	2:07.32 [1] (0:12.70)	1:54.62 [2] (0:13.27)	1:41.35 [1] (0:13.37)	1:27.98 [2] (0:13.29)	1:14.69 [1] (0:13.45)	0:35.59	-5
7	4 A DEEL OF HUMOUR Anthony Allen	6	65.2 400m	0:11.41 400m	2:34.96 [7] (0:15.00)	2:19.96 [2] (0:12.64)	2:07.32 [3] (0:12.94)	1:54.38 [3] (0:13.36)	1:41.02 [3] (0:13.32)	1:27.70 [4] (0:13.29)	1:14.41 [6] (0:13.30)	0:35.49	+11
8	2 CLYDE Dan McGillivray	4	62.7 400m	0:11.67 400m	2:35.12 [8] (0:15.26)	2:19.86 [4] (0:12.28)	2:07.58 [2] (0:12.67)	1:54.91 [1] (0:13.29)	1:41.62 [2] (0:13.35)	1:28.27 [1] (0:13.38)	1:14.89 [2] (0:13.34)	0:36.08	+4
9	8 IRIDESSA Trudy Thornton	7	60.6 400m	0:12.11 400m	2:36.60 [9] (0:15.41)	2:21.19 [6] (0:12.67)	2:08.52 [6] (0:12.97)	1:55.55 [7] (0:13.26)	1:42.29 [7] (0:13.02)	1:29.27 [5] (0:13.21)	1:16.06 [5] (0:13.31)	0:37.25	+6

Scratched: Vaguer (#6)



Eagle Farm QLD Professional

Race 2: MOUNT FRANKLIN BENCHMARK 78 Handicap - 2400m

27 April 2024 - 12:14



BRISBANE
RACING CLUB

Track Rating: Soft 5, Weather: Fine, Rail Position: +3m

Section		Field Times					Last 600m					
		1000m	800m	600m	400m	200m						
		1:00.58 (0:13.07)	0:47.51 (0:12.40)	0:35.11 (0:11.73)	0:23.38 (0:11.49)	0:11.89 (0:11.89)	0:35.11					
Rank	TAB Horse/Jockey	Barrier	Top Speed [km/h]	Fastest Section	Margin					Distance Travelled [m]		
1	1 TAPILDOODLEDO Justin Huxtable	3	65.9 400m	0:11.21 400m	1:00.25 [5] (0:13.18)	0:47.07 [4] (0:12.46)	0:34.61 [7] (0:11.59)	0:23.02 [4] (0:11.21)	0:11.81 [2] (0:11.81)	2:34.15	0:34.61	
2	7 BAK DA MAN Robbie Dolan	9	66.1 400m	0:11.10 400m	1:00.11 [8] (0:13.01)	0:47.10 [7] (0:12.27)	0:34.83 [5] (0:11.66)	0:23.17 [6] (0:11.10)	0:12.07 [1] (0:12.07)	0.18L	0:34.83	+10
3	10 SHEZADANDI Bailey Wheeler	2	66.4 600m	0:11.28 400m	1:00.27 [7] (0:13.17)	0:47.10 [8] (0:12.35)	0:34.75 [8] (0:11.41)	0:23.34 [5] (0:11.28)	0:12.06 [3] (0:12.06)	0.14L	0:34.75	+8
4	3 HELEVA DEEL Jake Molloy	8	65.3 400m	0:11.24 400m	1:00.09 [9] (0:13.12)	0:46.97 [9] (0:12.25)	0:34.72 [9] (0:11.62)	0:23.10 [8] (0:11.24)	0:11.86 [8] (0:11.86)	0.05L	0:34.72	+2
5	9 PORT MOURANT Jim Byrne	10	64.0 400m	0:11.41 400m	1:00.85 [6] (0:13.25)	0:47.60 [6] (0:12.32)	0:35.28 [6] (0:11.51)	0:23.77 [3] (0:11.41)	0:12.36 [4] (0:12.36)	0.28L	0:35.28	-2
6	5 HADOUKEN Jag Guthmann-Chester	1	63.8 600m	0:11.58 400m	1:01.24 [2] (0:13.21)	0:48.03 [2] (0:12.44)	0:35.59 [2] (0:11.67)	0:23.92 [2] (0:11.58)	0:12.34 [6] (0:12.34)	0.04L	0:35.59	-5
7	4 A DEEL OF HUMOUR Anthony Allen	6	65.2 400m	0:11.41 400m	1:01.11 [3] (0:13.35)	0:47.76 [5] (0:12.27)	0:35.49 [4] (0:11.75)	0:23.74 [7] (0:11.41)	0:12.33 [7] (0:12.33)	0.12L	0:35.49	+11
8	2 CLYDE Dan McGillivray	4	62.7 400m	0:11.67 400m	1:01.55 [1] (0:13.07)	0:48.48 [1] (0:12.40)	0:36.08 [1] (0:11.73)	0:24.35 [1] (0:11.67)	0:12.68 [5] (0:12.68)	0.16L	0:36.08	+4
9	8 IRIDESSA Trudy Thornton	7	60.6 400m	0:12.11 400m	1:02.75 [3] (0:13.09)	0:49.66 [3] (0:12.41)	0:37.25 [3] (0:12.15)	0:25.10 [9] (0:12.11)	0:12.99 [9] (0:12.99)	1.48L	0:37.25	+6

Scratched: Vaguer (#6)



Horse/Jockey Name	Tapildoodleo
Final Rank	1
Fastest Section Time (Section)	0:11.21 (400m)
Top Speed [km/h] (Section)	65.9 (400m)
Race State	Finished



Eagle Farm QLD Professional

Race 2: MOUNT FRANKLIN BENCHMARK 78 Handicap - 2400m

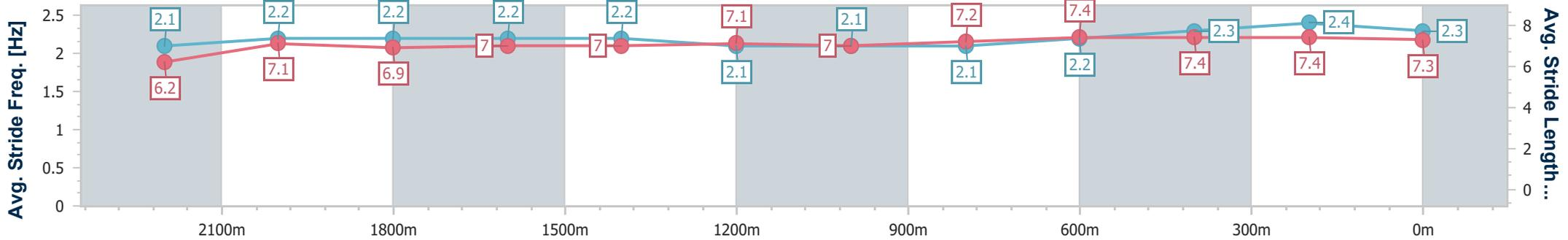
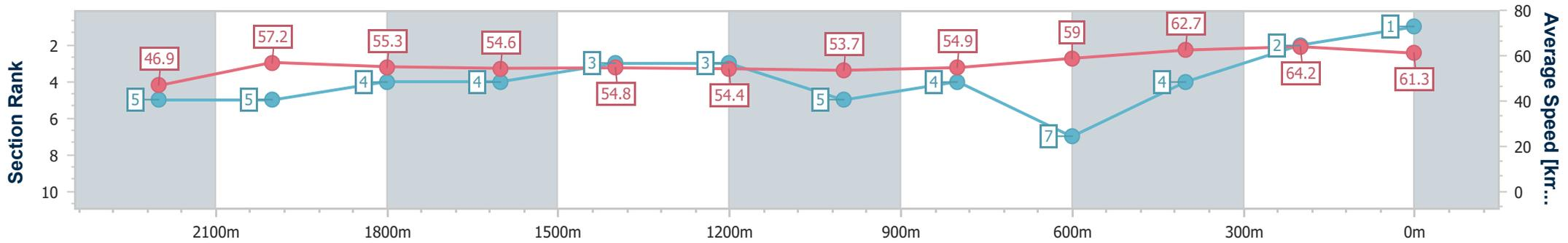
27 April 2024 - 12:14

Track Rating: Soft 5, Weather: Fine, Rail Position: +3m



BRISBANE RACING CLUB

Section	Overall	2200m	2000m	1800m	1600m	1400m	1200m	1000m	800m	600m	400m	200m
Section Times	2:34.15 [1] (0:15.33)	2:18.82 [5] (0:12.55)	2:06.27 [5] (0:12.86)	1:53.41 [4] (0:13.22)	1:40.19 [4] (0:13.26)	1:26.93 [3] (0:13.25)	1:13.68 [3] (0:13.43)	1:00.25 [5] (0:13.18)	0:47.07 [4] (0:12.46)	0:34.61 [7] (0:11.59)	0:23.02 [4] (0:11.21)	0:11.81 [2] (0:11.81)
Average Speed [km/h]	46.9	57.2	55.3	54.6	54.8	54.4	53.7	54.9	59.0	62.7	64.2	61.3
Top Speed [km/h]	57.7	58.0	55.9	55.4	55.6	55.0	54.9	57.4	61.2	64.6	65.9	64.6
Avg. Dist. to Rail [m]	2.0	2.9	2.7	0.9	2.6	2.1	0.9	1.7	3.8	2.4	4.2	9.2
Avg. Stride Freq. [Hz]	2.1	2.2	2.2	2.2	2.2	2.1	2.1	2.1	2.2	2.3	2.4	2.3
Avg. Stride Length [m]	6.2	7.1	6.9	7.0	7.0	7.1	7.0	7.2	7.4	7.4	7.4	7.3



- [] Ranking at each section and finish
- .-.- No data available at this section
- NA No data available



Horse/Jockey Name	Bak Da Man
Final Rank	2
Fastest Section Time (Section)	0:11.10 (400m)
Top Speed [km/h] (Section)	66.1 (400m)
Race State	Finished



Eagle Farm QLD Professional

Race 2: MOUNT FRANKLIN BENCHMARK 78 Handicap - 2400m

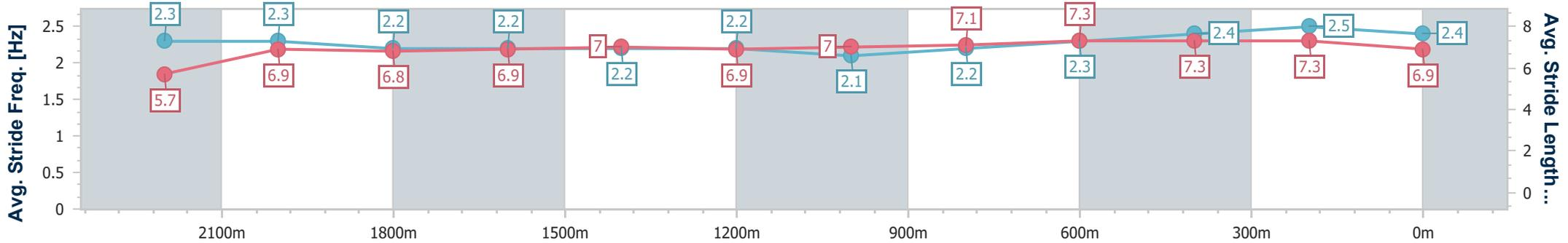
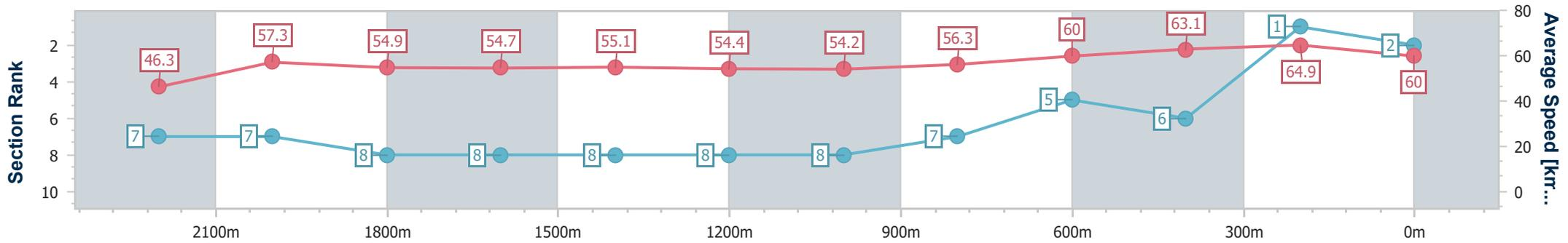
27 April 2024 - 12:14

Track Rating: Soft 5, Weather: Fine, Rail Position: +3m



BRISBANE RACING CLUB

Section	Overall	2200m	2000m	1800m	1600m	1400m	1200m	1000m	800m	600m	400m	200m
Section Times	2:34.33 [2] (0:15.59)	2:18.74 [7] (0:12.51)	2:06.23 [7] (0:13.05)	1:53.18 [8] (0:13.30)	1:39.88 [8] (0:13.19)	1:26.69 [8] (0:13.29)	1:13.40 [8] (0:13.29)	1:00.11 [8] (0:13.01)	0:47.10 [7] (0:12.27)	0:34.83 [5] (0:11.66)	0:23.17 [6] (0:11.10)	0:12.07 [1] (0:12.07)
Average Speed [km/h]	46.3	57.3	54.9	54.7	55.1	54.4	54.2	56.3	60.0	63.1	64.9	60.0
Top Speed [km/h]	58.1	58.0	55.9	55.6	56.5	56.0	54.6	58.4	61.4	64.8	66.1	62.9
Avg. Dist. to Rail [m]	3.5	1.0	1.1	1.6	2.7	3.0	3.5	3.7	4.5	4.6	6.6	10.0
Avg. Stride Freq. [Hz]	2.3	2.3	2.2	2.2	2.2	2.2	2.1	2.2	2.3	2.4	2.5	2.4
Avg. Stride Length [m]	5.7	6.9	6.8	6.9	7.0	6.9	7.0	7.1	7.3	7.3	7.3	6.9



- [] Ranking at each section and finish
- .-.- No data available at this section
- NA No data available



Horse/Jockey Name	Shezadandi
Final Rank	3
Fastest Section Time (Section)	0:11.28 (400m)
Top Speed [km/h] (Section)	66.4 (600m)
Race State	Finished



Eagle Farm QLD Professional

Race 2: MOUNT FRANKLIN BENCHMARK 78 Handicap - 2400m

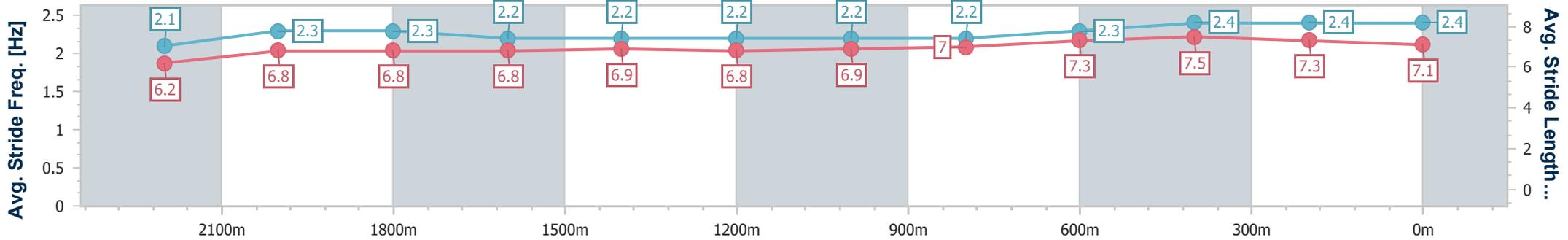
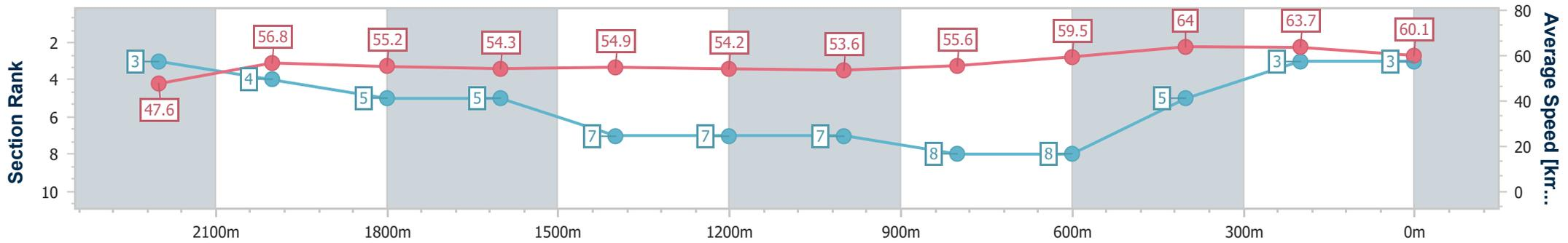
27 April 2024 - 12:14

Track Rating: Soft 5, Weather: Fine, Rail Position: +3m



BRISBANE RACING CLUB

Section	Overall	2200m	2000m	1800m	1600m	1400m	1200m	1000m	800m	600m	400m	200m
Section Times	2:34.47 [3] (0:15.19)	2:19.28 [3] (0:12.63)	2:06.65 [4] (0:12.98)	1:53.67 [5] (0:13.36)	1:40.31 [5] (0:13.25)	1:27.06 [7] (0:13.34)	1:13.72 [7] (0:13.45)	1:00.27 [7] (0:13.17)	0:47.10 [8] (0:12.35)	0:34.75 [8] (0:11.41)	0:23.34 [5] (0:11.28)	0:12.06 [3] (0:12.06)
Average Speed [km/h]	47.6	56.8	55.2	54.3	54.9	54.2	53.6	55.6	59.5	64.0	63.7	60.1
Top Speed [km/h]	55.6	58.0	55.7	55.6	56.5	55.8	54.7	59.6	60.9	66.4	64.7	62.8
Avg. Dist. to Rail [m]	1.0	1.4	1.1	1.7	3.3	3.7	4.0	3.9	4.3	2.4	3.6	5.7
Avg. Stride Freq. [Hz]	2.1	2.3	2.3	2.2	2.2	2.2	2.2	2.2	2.3	2.4	2.4	2.4
Avg. Stride Length [m]	6.2	6.8	6.8	6.8	6.9	6.8	6.9	7.0	7.3	7.5	7.3	7.1



- [] Ranking at each section and finish
- .-.- No data available at this section
- NA No data available



Horse/Jockey Name	Heleva Deel
Final Rank	4
Fastest Section Time (Section)	0:11.24 (400m)
Top Speed [km/h] (Section)	65.3 (400m)
Race State	Finished



Eagle Farm QLD Professional

Race 2: MOUNT FRANKLIN BENCHMARK 78 Handicap - 2400m

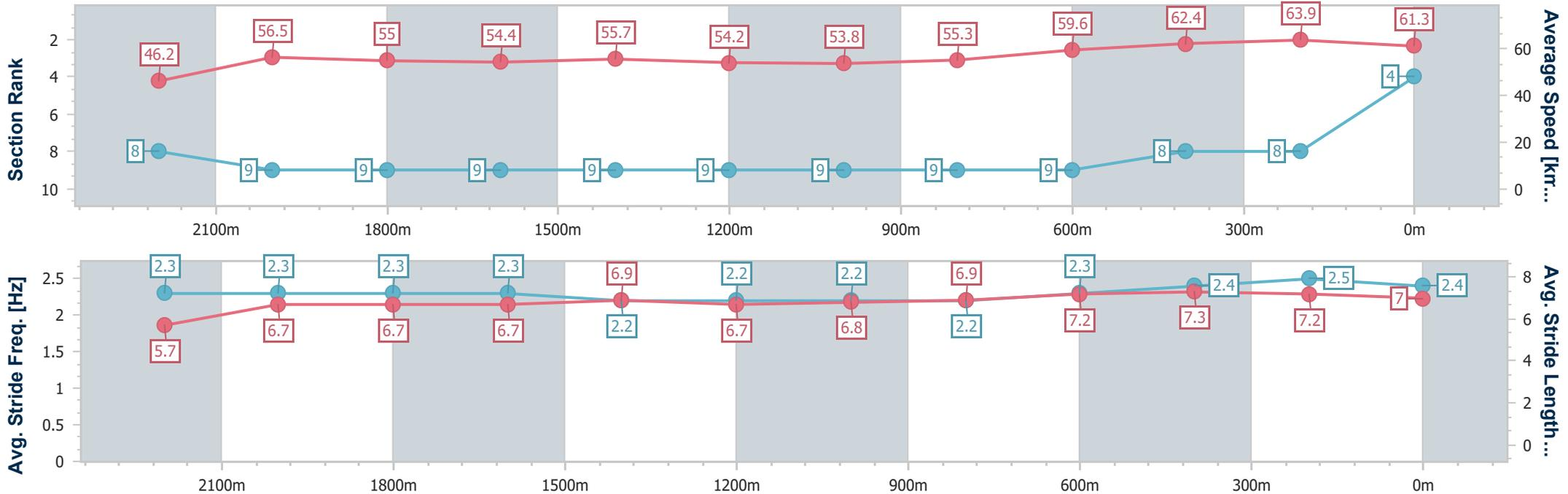
27 April 2024 - 12:14

Track Rating: Soft 5, Weather: Fine, Rail Position: +3m



BRISBANE RACING CLUB

Section	Overall	2200m	2000m	1800m	1600m	1400m	1200m	1000m	800m	600m	400m	200m
Section Times	2:34.52 [4] (0:15.59)	2:18.93 [8] (0:12.77)	2:06.16 [9] (0:13.08)	1:53.08 [9] (0:13.31)	1:39.77 [9] (0:12.98)	1:26.79 [9] (0:13.30)	1:13.49 [9] (0:13.40)	1:00.09 [9] (0:13.12)	0:46.97 [9] (0:12.25)	0:34.72 [9] (0:11.62)	0:23.10 [8] (0:11.24)	0:11.86 [8] (0:11.86)
Average Speed [km/h]	46.2	56.5	55.0	54.4	55.7	54.2	53.8	55.3	59.6	62.4	63.9	61.3
Top Speed [km/h]	56.1	57.8	56.0	55.6	56.8	56.1	54.6	58.6	61.0	63.5	65.3	63.4
Avg. Dist. to Rail [m]	3.2	0.2	0.8	1.3	1.0	1.1	1.8	1.8	2.7	1.1	4.0	10.2
Avg. Stride Freq. [Hz]	2.3	2.3	2.3	2.3	2.2	2.2	2.2	2.2	2.3	2.4	2.5	2.4
Avg. Stride Length [m]	5.7	6.7	6.7	6.7	6.9	6.7	6.8	6.9	7.2	7.3	7.2	7.0



- [] Ranking at each section and finish
- .-.- No data available at this section
- NA No data available



Horse/Jockey Name	Port Mourant
Final Rank	5
Fastest Section Time (Section)	0:11.41 (400m)
Top Speed [km/h] (Section)	64.0 (400m)
Race State	Finished



Eagle Farm QLD Professional

Race 2: MOUNT FRANKLIN BENCHMARK 78 Handicap - 2400m

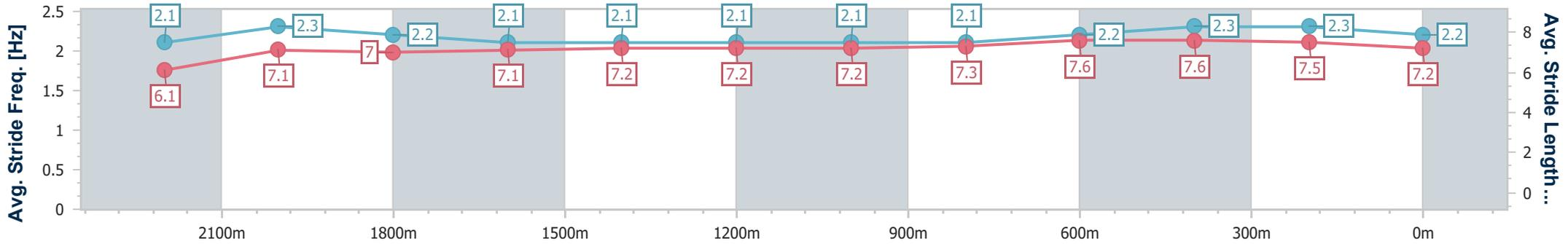
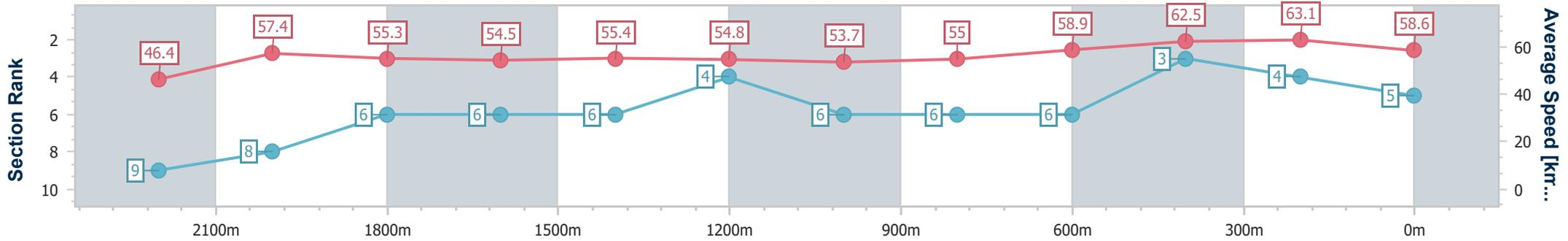
27 April 2024 - 12:14

Track Rating: Soft 5, Weather: Fine, Rail Position: +3m



BRISBANE RACING CLUB

Section	Overall	2200m	2000m	1800m	1600m	1400m	1200m	1000m	800m	600m	400m	200m
Section Times	2:34.80 [5] (0:15.61)	2:19.19 [9] (0:12.50)	2:06.69 [8] (0:12.89)	1:53.80 [6] (0:13.22)	1:40.58 [6] (0:13.13)	1:27.45 [6] (0:13.18)	1:14.27 [4] (0:13.42)	1:00.85 [6] (0:13.25)	0:47.60 [6] (0:12.32)	0:35.28 [6] (0:11.51)	0:23.77 [3] (0:11.41)	0:12.36 [4] (0:12.36)
Average Speed [km/h]	46.4	57.4	55.3	54.5	55.4	54.8	53.7	55.0	58.9	62.5	63.1	58.6
Top Speed [km/h]	57.4	58.3	56.1	54.9	55.9	55.5	54.1	57.8	59.2	63.9	64.0	61.8
Avg. Dist. to Rail [m]	3.8	1.7	1.7	0.5	2.1	2.3	2.7	2.7	1.5	0.4	0.4	1.1
Avg. Stride Freq. [Hz]	2.1	2.3	2.2	2.1	2.1	2.1	2.1	2.1	2.2	2.3	2.3	2.2
Avg. Stride Length [m]	6.1	7.1	7.0	7.1	7.2	7.2	7.2	7.3	7.6	7.6	7.5	7.2



- [] Ranking at each section and finish
- .-.- No data available at this section
- NA No data available



Horse/Jockey Name	Hadouken
Final Rank	6
Fastest Section Time (Section)	0:11.58 (400m)
Top Speed [km/h] (Section)	63.8 (600m)
Race State	Finished



Eagle Farm QLD Professional

Race 2: MOUNT FRANKLIN BENCHMARK 78 Handicap - 2400m

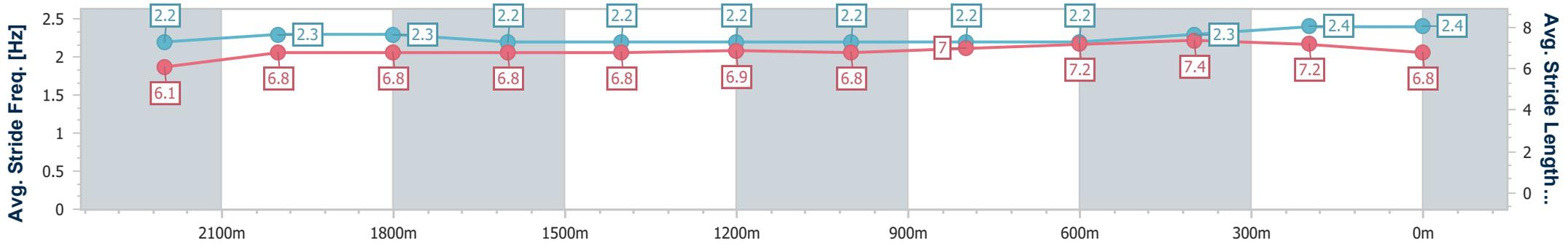
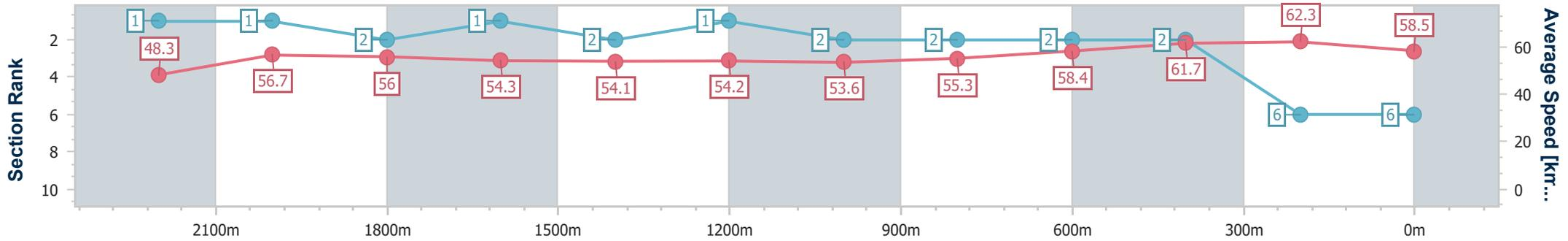
27 April 2024 - 12:14

Track Rating: Soft 5, Weather: Fine, Rail Position: +3m



BRISBANE RACING CLUB

Section	Overall	2200m	2000m	1800m	1600m	1400m	1200m	1000m	800m	600m	400m	200m
Section Times	2:34.84 [6] (0:14.90)	2:19.94 [1] (0:12.62)	2:07.32 [1] (0:12.70)	1:54.62 [2] (0:13.27)	1:41.35 [1] (0:13.37)	1:27.98 [2] (0:13.29)	1:14.69 [1] (0:13.45)	1:01.24 [2] (0:13.21)	0:48.03 [2] (0:12.44)	0:35.59 [2] (0:11.67)	0:23.92 [2] (0:11.58)	0:12.34 [6] (0:12.34)
Average Speed [km/h]	48.3	56.7	56.0	54.3	54.1	54.2	53.6	55.3	58.4	61.7	62.3	58.5
Top Speed [km/h]	57.7	58.0	57.2	55.3	54.8	54.9	53.9	57.6	60.5	63.8	63.8	62.2
Avg. Dist. to Rail [m]	1.8	2.8	3.1	0.7	1.5	0.7	1.9	2.3	1.7	0.5	2.6	5.3
Avg. Stride Freq. [Hz]	2.2	2.3	2.3	2.2	2.2	2.2	2.2	2.2	2.2	2.3	2.4	2.4
Avg. Stride Length [m]	6.1	6.8	6.8	6.8	6.8	6.9	6.8	7.0	7.2	7.4	7.2	6.8



- [] Ranking at each section and finish
- .-.- No data available at this section
- NA No data available



Horse/Jockey Name	A Deel Of Humour
Final Rank	7
Fastest Section Time (Section)	0:11.41 (400m)
Top Speed [km/h] (Section)	65.2 (400m)
Race State	Finished



Eagle Farm QLD Professional

Race 2: MOUNT FRANKLIN BENCHMARK 78 Handicap - 2400m

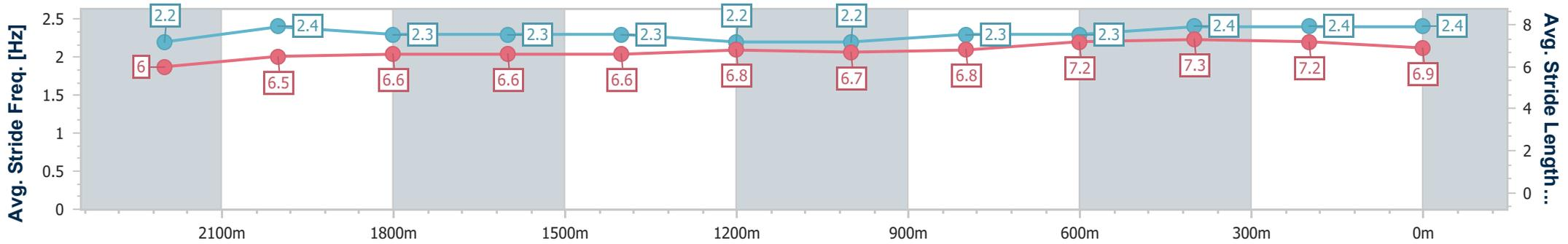
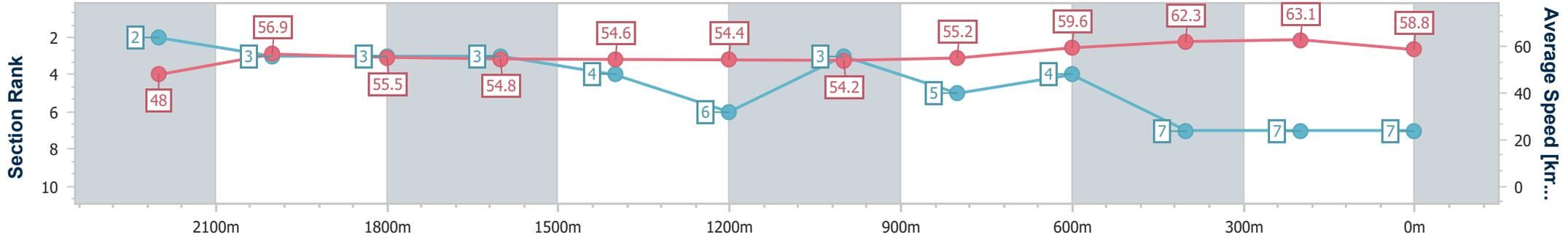
27 April 2024 - 12:14

Track Rating: Soft 5, Weather: Fine, Rail Position: +3m



BRISBANE RACING CLUB

Section	Overall	2200m	2000m	1800m	1600m	1400m	1200m	1000m	800m	600m	400m	200m
Section Times	2:34.96 [7] (0:15.00)	2:19.96 [2] (0:12.64)	2:07.32 [3] (0:12.94)	1:54.38 [3] (0:13.36)	1:41.02 [3] (0:13.32)	1:27.70 [4] (0:13.29)	1:14.41 [6] (0:13.30)	1:01.11 [3] (0:13.35)	0:47.76 [5] (0:12.27)	0:35.49 [4] (0:11.75)	0:23.74 [7] (0:11.41)	0:12.33 [7] (0:12.33)
Average Speed [km/h]	48.0	56.9	55.5	54.8	54.6	54.4	54.2	55.2	59.6	62.3	63.1	58.8
Top Speed [km/h]	57.5	58.3	57.1	55.4	55.7	55.3	55.4	58.0	60.4	63.5	65.2	62.1
Avg. Dist. to Rail [m]	1.8	0.9	1.5	2.9	3.4	3.8	4.6	4.7	3.3	3.7	6.5	9.0
Avg. Stride Freq. [Hz]	2.2	2.4	2.3	2.3	2.3	2.2	2.2	2.3	2.3	2.4	2.4	2.4
Avg. Stride Length [m]	6.0	6.5	6.6	6.6	6.6	6.8	6.7	6.8	7.2	7.3	7.2	6.9



- [] Ranking at each section and finish
- .-.- No data available at this section
- NA No data available



Horse/Jockey Name	Clyde
Final Rank	8
Fastest Section Time (Section)	0:11.67 (400m)
Top Speed [km/h] (Section)	62.7 (400m)
Race State	Finished



Eagle Farm QLD Professional

Race 2: MOUNT FRANKLIN BENCHMARK 78 Handicap - 2400m

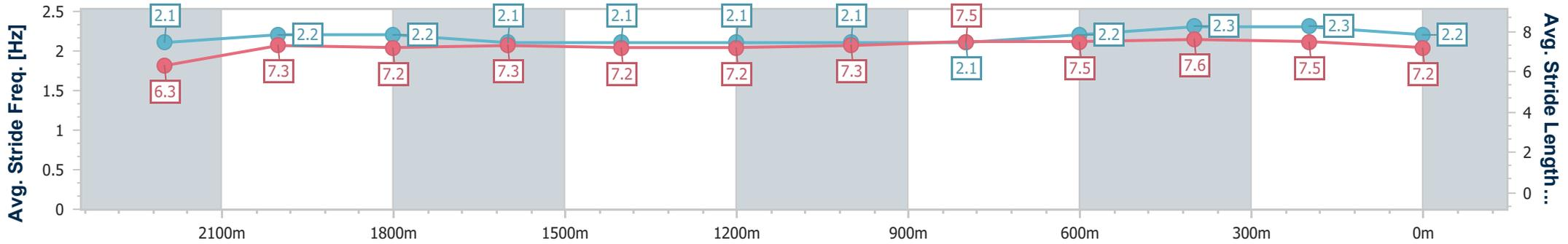
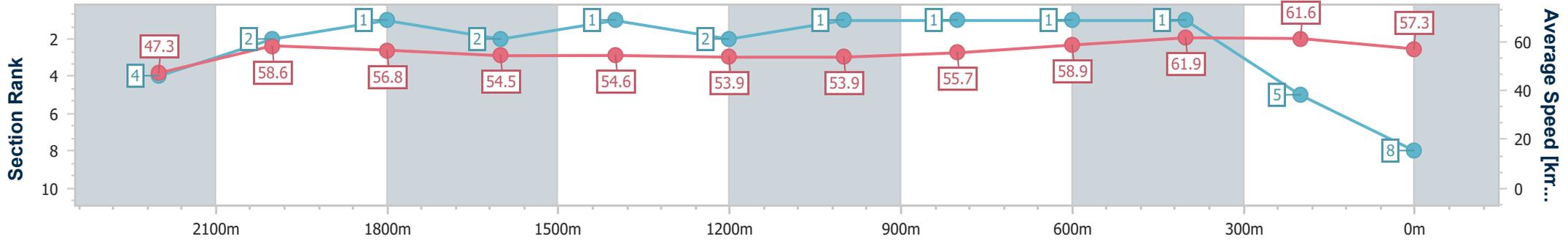
27 April 2024 - 12:14

Track Rating: Soft 5, Weather: Fine, Rail Position: +3m



BRISBANE RACING CLUB

Section	Overall	2200m	2000m	1800m	1600m	1400m	1200m	1000m	800m	600m	400m	200m
Section Times	2:35.12 [8] (0:15.26)	2:19.86 [4] (0:12.28)	2:07.58 [2] (0:12.67)	1:54.91 [1] (0:13.29)	1:41.62 [2] (0:13.35)	1:28.27 [1] (0:13.38)	1:14.89 [2] (0:13.34)	1:01.55 [1] (0:13.07)	0:48.48 [1] (0:12.40)	0:36.08 [1] (0:11.73)	0:24.35 [1] (0:11.67)	0:12.68 [5] (0:12.68)
Average Speed [km/h]	47.3	58.6	56.8	54.5	54.6	53.9	53.9	55.7	58.9	61.9	61.6	57.3
Top Speed [km/h]	57.2	59.8	59.1	55.3	55.2	54.3	54.5	58.2	60.9	62.7	62.7	59.6
Avg. Dist. to Rail [m]	2.5	0.5	0.6	1.6	2.8	2.3	2.2	2.2	2.7	1.8	3.2	4.7
Avg. Stride Freq. [Hz]	2.1	2.2	2.2	2.1	2.1	2.1	2.1	2.1	2.2	2.3	2.3	2.2
Avg. Stride Length [m]	6.3	7.3	7.2	7.3	7.2	7.2	7.3	7.5	7.5	7.6	7.5	7.2



- [] Ranking at each section and finish
- .-.- No data available at this section
- NA No data available



Horse/Jockey Name	Iridessa
Final Rank	9
Fastest Section Time (Section)	0:12.11 (400m)
Top Speed [km/h] (Section)	60.6 (400m)
Race State	Finished



Eagle Farm QLD Professional

Race 2: MOUNT FRANKLIN BENCHMARK 78 Handicap - 2400m

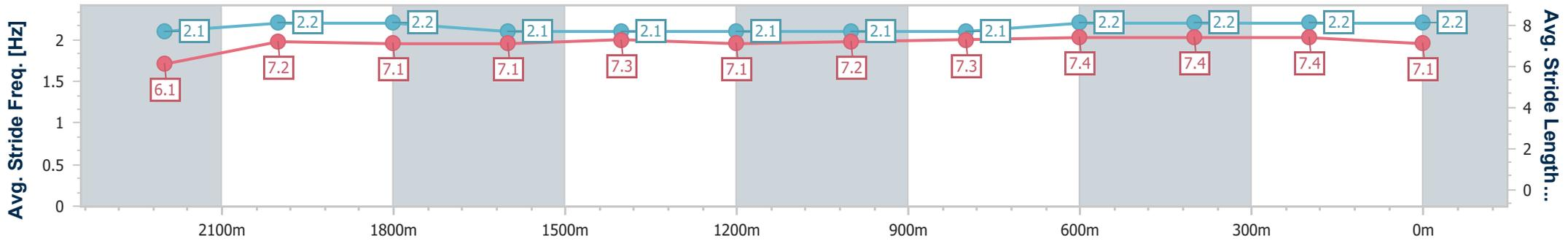
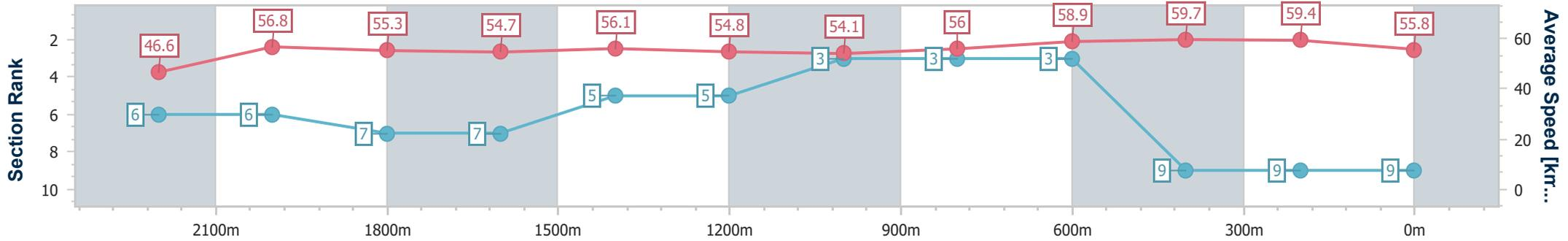
27 April 2024 - 12:14

Track Rating: Soft 5, Weather: Fine, Rail Position: +3m



BRISBANE RACING CLUB

Section	Overall	2200m	2000m	1800m	1600m	1400m	1200m	1000m	800m	600m	400m	200m
Section Times	2:36.60 [9] (0:15.41)	2:21.19 [6] (0:12.67)	2:08.52 [6] (0:12.97)	1:55.55 [7] (0:13.26)	1:42.29 [7] (0:13.02)	1:29.27 [5] (0:13.21)	1:16.06 [5] (0:13.31)	1:02.75 [3] (0:13.09)	0:49.66 [3] (0:12.41)	0:37.25 [3] (0:12.15)	0:25.10 [9] (0:12.11)	0:12.99 [9] (0:12.99)
Average Speed [km/h]	46.6	56.8	55.3	54.7	56.1	54.8	54.1	56.0	58.9	59.7	59.4	55.8
Top Speed [km/h]	56.0	57.7	56.2	56.1	56.9	55.3	54.7	58.1	59.4	60.4	60.6	58.8
Avg. Dist. to Rail [m]	2.8	0.5	1.0	1.7	3.8	3.9	4.3	3.7	3.0	1.7	0.4	0.7
Avg. Stride Freq. [Hz]	2.1	2.2	2.2	2.1	2.1	2.1	2.1	2.1	2.2	2.2	2.2	2.2
Avg. Stride Length [m]	6.1	7.2	7.1	7.1	7.3	7.1	7.2	7.3	7.4	7.4	7.4	7.1



- [] Ranking at each section and finish
- .-.- No data available at this section
- NA No data available