

Race 6: GREAT NORTHERN Fillies and Mares BM65 Handicap - 1350m



15 May 2024 - 15:28

Track Rating: Good 4, Weather: Overcast, Rail Position: +4m Entire

Section Field		s				Overall 1:20.93 (0:10.90)	1200m 1:10.03 (0:10.85)	1000m 0:59.18 (0:11.39)	800m 0:47.79 (0:11.89)	600m 0:35.90 (0:12.01)	400m 0:23.89 (0:11.69)	Last 600m 0:35.90	
Rank	TAE	B Horse/Jockey	Barrier	Top Speed [km/h]	Fastest Section								Distance Travelled [m]
1	2	I AM TAKINGTHELOT	8	66.4	0:11.09	1:20.93 [1]	1:09.79 [7]	0:58.70 [5]	0:47.27 [5]	0:35.51 [4]	0:23.66 [4]	0:35.51	
		James Orman		1200m	1200m	(0:11.14)	(0:11.09)	(0:11.43)	(0:11.76)	(0:11.85)	(0:11.59)		
2	4	CASROCK	16	67.1	0:10.90	1:21.09 [2]	1:10.19 [2]	0:59.09 [4]	0:47.59 [4]	0:35.62 [5]	0:23.92 [2]	0:35.62	+5
		Cejay Graham		1200m	Overall	(0:10.90)	(0:11.10)	(0:11.50)	(0:11.97)	(0:11.70)	(0:11.56)		
3	6	TOUCH OF GRACIE	13	68.4	0:10.90	1:21.18 [3]	1:09.54 [12]	0:58.64 [9]	0:47.18 [7]	0:35.46 [6]	0:23.69 [6]	0:35.46	+9
		Kyle Wilson-Taylor		1200m	1200m	(0:11.64)	(0:10.90)	(0:11.46)	(0:11.72)	(0:11.77)	(0:11.57)		
4	10	SURREAL ASCOT	9	66.9	0:10.93	1:21.26 [4]	1:10.33 [3]	0:59.32 [3]	0:47.87 [3]	0:36.07 [3]	0:24.07 [3]	0:36.07	+1
		Kirk Matheson		1200m	Overall	(0:10.93)	(0:11.01)	(0:11.45)	(0:11.80)	(0:12.00)	(0:11.64)		
5	3	PICK ZA BEANS	2	66.2	0:11.17	1:21.26 [5]	1:09.65 [11]	0:58.48 [12]	0:46.96 [12]	0:35.16 [11]	0:23.26 [11]	0:35.16	+2
		Jake Molloy		1200m	1200m	(0:11.61)	(0:11.17)	(0:11.52)	(0:11.80)	(0:11.90)	(0:11.46)		
6	11	AKEMI	10	66.3	0:11.14	1:21.41 [6]	1:10.27 [6]	0:59.05 [7]	0:47.40 [8]	0:35.42 [9]	0:23.57 [9]	0:35.42	+6
		Michael Rodd		1200m	Overall	(0:11.14)	(0:11.22)	(0:11.65)	(0:11.98)	(0:11.85)	(0:11.60)		
7	13	DARK THINKER	12	66.4	0:11.19	1:21.45 [7]	1:09.93 [10]	0:58.74 [11]	0:47.16 [11]	0:35.17 [12]	0:23.23 [13]	0:35.17	+4
		Jag Guthmann-Chester		1200m	1200m	(0:11.52)	(0:11.19)	(0:11.58)	(0:11.99)	(0:11.94)	(0:11.50)		
8	16	INDENTED HEAD	5	67.0	0:11.21	1:21.51 [8]	1:10.30 [8]	0:59.04 [8]	0:47.40 [10]	0:35.42 [10]	0:23.55 [10]	0:35.42	+6
		Wanderson D'Avila		1200m	Overall	(0:11.21)	(0:11.26)	(0:11.64)	(0:11.98)	(0:11.87)	(0:11.65)		
9	15	LA SEULE	4	66.3	0:11.14	1:21.54 [9]	1:09.74 [13]	0:58.60 [13]	0:46.96 [13]	0:35.03 [14]	0:23.53 [12]	0:35.03	+6
		Mark Du Plessis		1200m	1200m	(0:11.80)	(0:11.14)	(0:11.64)	(0:11.93)	(0:11.50)	(0:11.59)		
10	17	GRECIAN LASS	11	66.5	0:11.06	1:21.54 [10]	1:10.48 [5]	0:59.31 [5]	0:47.73 [6]	0:35.78 [7]	0:23.85 [7]	0:35.78	+5
		Yvette Lewis		1200m	Overall	(0:11.06)	(0:11.17)	(0:11.58)	(0:11.95)	(0:11.93)	(0:11.74)		

Did Not Finish: Yes To Excess (#7)

Scratched: Crazy In Love (#5), Black Opium (#8)

Report Created: Wed 15 May 2024 15:58 GMT+10 (Note: Timing is based on position data)

[] Ranking at each section and finish :--.- No data available at this section

No data available

NA

SCN Saddle cloth number
DNF Did not finish
DNT Did not track



Page 1/20



Race 6: GREAT NORTHERN Fillies and Mares BM65 Handicap - 1350m



15 May 2024 - 15:28

Track Rating: Good 4, Weather: Overcast, Rail Position: +4m Entire

Section Field		5				Overall 1:20.93 (0:10.90)	1200m 1:10.03 (0:10.85)	1000m 0:59.18 (0:11.39)	800m 0:47.79 (0:11.89)	600m 0:35.90 (0:12.01)	400m 0:23.89 (0:11.69)	Last 600m 0:35.90	
Rank	TAB	Horse/Jockey	Barrier	Top Speed [km/h]	Fastest Section								Distance Travelled [m]
11	1	ONE 'N' ONLY	15	69.4	0:10.81	1:21.56 [11]	1:10.62 [4]	0:59.81 [1]	0:48.42 [1]	0:36.53 [1]	0:24.52 [1]	0:36.53	+0
		Stacey Callow		1200m	1200m	(0:10.94)	(0:10.81)	(0:11.39)	(0:11.89)	(0:12.01)	(0:11.85)		
12	12	CHAYSE 'N' ADAM	1	66.4	0:11.25	1:21.70 [12]	1:10.45 [9]	0:59.15 [10]	0:47.61 [9]	0:35.79 [8]	0:23.87 [8]	0:35.79	-1
		Sean Cormack		1200m	Overall	(0:11.25)	(0:11.30)	(0:11.54)	(0:11.82)	(0:11.92)	(0:11.63)		
13	9	BREMERHAVEN	17	68.7	0:10.86	1:22.14 [13]	1:11.24 [1]	1:00.38 [2]	0:48.91 [2]	0:36.96 [2]	0:24.85 [5]	0:36.96	+5
		Ryan Maloney		1200m	1200m	(0:10.90)	(0:10.86)	(0:11.47)	(0:11.95)	(0:12.11)	(0:12.19)		
14	14	FINAL SELECTION	7	66.4	0:11.08	1:22.28 [14]	1:10.22 [14]	0:59.14 [14]	0:47.63 [14]	0:35.89 [13]	0:24.02 [14]	0:35.89	+0
		Jake Bayliss		1200m	1200m	(0:12.06)	(0:11.08)	(0:11.51)	(0:11.74)	(0:11.87)	(0:11.70)		

Did Not Finish: Yes To Excess (#7)

Scratched: Crazy In Love (#5), Black Opium (#8)

Report Created: Wed 15 May 2024 15:58 GMT+10 (Note: Timing is based on position data)

[] Ranking at each section and finish:---- No data available at this sectionNA No data available

SCN Saddle cloth number
DNF Did not finish
DNT Did not track





Section

Ipswich QLD Professional

Race 6: GREAT NORTHERN Fillies and Mares BM65 Handicap - 1350m



Last 600m

15 May 2024 - 15:28

Track Rating: Good 4, Weather: Overcast, Rail Position: +4m Entire

200m

						0:12.20 (0:12.20)		0:	35.90	
Rank	TAB	Horse/Jockey	Barrier	Top Speed [km/h]	Fastest Section		Margin			Distance Travelled [m]
1	2	I AM TAKINGTHELOT	8	66.4	0:11.09	0:12.07 [3]	1:20.93	0:	35.51	
		James Orman		1200m	1200m	(0:12.07)				
2	4	CASROCK	16	67.1	0:10.90	0:12.36 [1]	0.16L	0:	35.62	+5
		Cejay Graham		1200m	Overall	(0:12.36)				
3	6	TOUCH OF GRACIE	13	68.4	0:10.90	0:12.12 [5]	0.09L	0:	35.46	+9
		Kyle Wilson-Taylor		1200m	1200m	(0:12.12)				
4	10	SURREAL ASCOT	9	66.9	0:10.93	0:12.43 [2]	0.08L	0:	36.07	+1
		Kirk Matheson		1200m	Overall	(0:12.43)				
5	3	PICK ZA BEANS	2	66.2	0:11.17	0:11.80 [8]	0L	0:	35.16	+2
		Jake Molloy		1200m	1200m	(0:11.80)				
6	11	AKEMI	10	66.3	0:11.14	0:11.97 [7]	0.15L	0:	35.42	+6
		Michael Rodd		1200m	Overall	(0:11.97)				
7	13	DARK THINKER	12	66.4	0:11.19	0:11.73 [13]	0.04L	0:	35.17	+4
		Jag Guthmann-Chester		1200m	1200m	(0:11.73)				
8	16	INDENTED HEAD	5	67.0	0:11.21	0:11.90 [12]	0.06L	0:	35.42	+6
		Wanderson D'Avila		1200m	Overall	(0:11.90)				
9	15	LA SEULE	4	66.3	0:11.14	0:11.94 [11]	0.03L	0:	35.03	+6
		Mark Du Plessis		1200m	1200m	(0:11.94)				

0L

Yvette Lewis Did Not Finish: Yes To Excess (#7)

NA

17 GRECIAN LASS

Scratched: Crazy In Love (#5), Black Opium (#8)

Report Created: Wed 15 May 2024 15:58 GMT+10 (Note: Timing is based on position data)

11

[] Ranking at each section and finish No data available at this section

No data available

SCN Saddle cloth number DNF Did not finish DNT Did not track

0:12.11 [6]

(0:12.11)

0:11.06

Overall

66.5

1200m



0:35.78

+5

Page 3/20



Section

13

14

Ipswich QLD Professional

Race 6: GREAT NORTHERN Fillies and Mares BM65 Handicap - 1350m



Last 600m

0:36.96

0:35.89

+5

+0

Page 4/20

15 May 2024 - 15:28

Track Rating: Good 4, Weather: Overcast, Rail Position: +4m Entire

200m

0:12.66 [10]

(0:12.66)

0:12.32 [14]

(0:12.32)

0:10.86

1200m

0:11.08

1200m

68.7

1200m

66.4

1200m

17

7

Field T	imes	:				0:12.20 (0:12.20)		0:35.90	
Rank	TAB	Horse/Jockey	Barrier	Top Speed [km/h]	Fastest Section		Margin		Distance Travelled [m]
11	1	ONE 'N' ONLY	15	69.4	0:10.81	0:12.67 [4]	0.02L	0:36.53	+0
		Stacey Callow		1200m	1200m	(0:12.67)			
12	12	CHAYSE 'N' ADAM	1	66.4	0:11.25	0:12.24 [9]	0.14L	0:35.79	-1
		Sean Cormack		1200m	Overall	(0:12.24)			

0.44L

0.14L

Jake Bayliss

Did Not Finish: Yes To Excess (#7)

Scratched: Crazy In Love (#5), Black Opium (#8)

BREMERHAVEN

Ryan Maloney

14 FINAL SELECTION

Report Created: Wed 15 May 2024 15:58 GMT+10 (Note: Timing is based on position data)

[] Ranking at each section and finish:---- No data available at this sectionNo data available

SCN Saddle cloth number
DNF Did not finish
DNT Did not track





Horse/Jockey Name I Am Takingthelot Final Rank 1 Fastest Section Time (Section) Top Speed [km/h] (Section) Race State I Am Takingthelot 0:11.09 (1200m) Finished



Ipswich QLD Professional

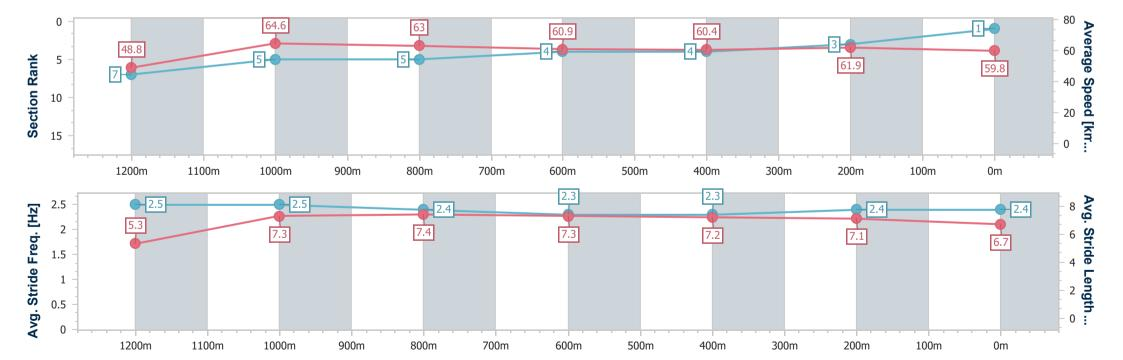
Race 6: GREAT NORTHERN Fillies and Mares BM65 Handicap - 1350m



15 May 2024 - 15:28

Track Rating: Good 4, Weather: Overcast, Rail Position: +4m Entire

Section	Overall	1200m	1000m	800m	600m	400m	200m
Section Times	1:20.93 [1] (0:11.14)	1:09.79 [7] (0:11.09)	0:58.70 [5] (0:11.43)	0:47.27 [5] (0:11.76)	0:35.51 [4] (0:11.85)	0:23.66 [4] (0:11.59)	0:12.07 [3] (0:12.07)
Average Speed [km/h]	48.8	64.6	63.0	60.9	60.4	61.9	59.8
Top Speed [km/h]	65.2	66.4	64.3	62.5	61.6	62.4	62.7
Avg. Dist. to Rail [m]	3.5	0.4	0.5	1.1	1.2	0.9	1.1
Avg. Stride Freq. [Hz]	2.5	2.5	2.4	2.3	2.3	2.4	2.4
Avg. Stride Length [m]	5.3	7.3	7.4	7.3	7.2	7.1	6.7



Report Created: Wed 15 May 2024 15:58 GMT+10

[] Ranking at each section and finish

-:--.- No data available at this section





Horse/Jockey Name Casrock Final Rank 2 Fastest Section Time (Section) Top Speed [km/h] (Section) Race State Casrock 67.1 (1200m) Finished



Ipswich QLD Professional

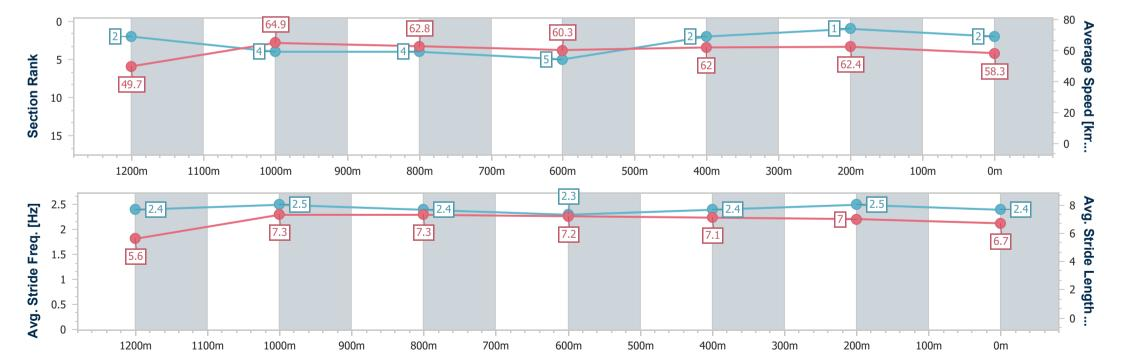
Race 6: GREAT NORTHERN Fillies and Mares BM65 Handicap - 1350m



15 May 2024 - 15:28

Track Rating: Good 4, Weather: Overcast, Rail Position: +4m Entire

Section	Overall	1200m	1000m	800m	600m	400m	200m
Section Times	1:21.09 [2] (0:10.90)	1:10.19 [2] (0:11.10)	0:59.09 [4] (0:11.50)	0:47.59 [4] (0:11.97)	0:35.62 [5] (0:11.70)	0:23.92 [2] (0:11.56)	0:12.36 [1] (0:12.36)
Average Speed [km/h]	49.7	64.9	62.8	60.3	62.0	62.4	58.3
Top Speed [km/h]	65.4	67.1	64.4	62.0	63.4	63.6	60.2
Avg. Dist. to Rail [m]	11.3	3.0	1.4	0.7	1.3	1.2	1.8
Avg. Stride Freq. [Hz]	2.4	2.5	2.4	2.3	2.4	2.5	2.4
Avg. Stride Length [m]	5.6	7.3	7.3	7.2	7.1	7.0	6.7



Report Created: Wed 15 May 2024 15:58 GMT+10

[] Ranking at each section and finish

-:--- No data available at this section

NA No data available



Page 6/20



Horse/Jockey Name	Touch Of Gracie
Final Rank	3
Fastest Section Time (Section)	0:10.90 (1200m)
Top Speed [km/h] (Section)	68.4 (1200m)
Race State	Finished



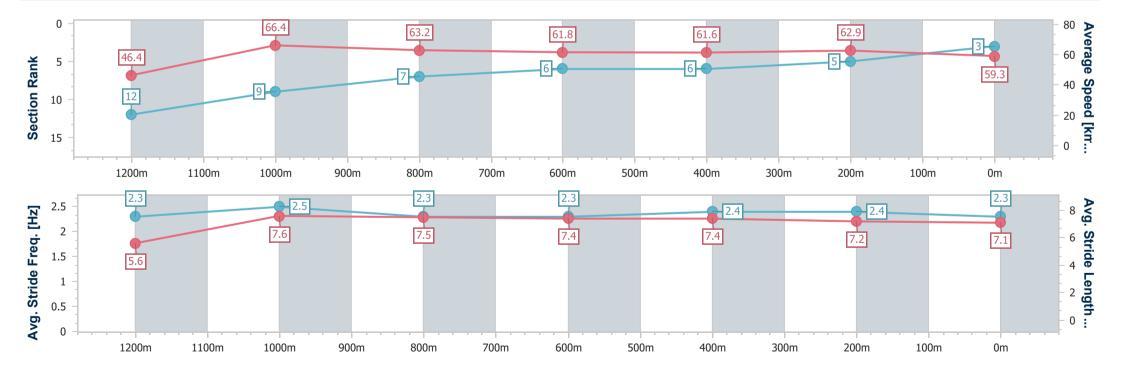
Race 6: GREAT NORTHERN Fillies and Mares BM65 Handicap - 1350m



15 May 2024 - 15:28

Track Rating: Good 4, Weather: Overcast, Rail Position: +4m Entire

Section	Overall	1200m	1000m	800m	600m	400m	200m
Section Times	1:21.18 [3] (0:11.64)	1:09.54 [12] (0:10.90)	0:58.64 [9] (0:11.46)	0:47.18 [7] (0:11.72)	0:35.46 [6] (0:11.77)	0:23.69 [6] (0:11.57)	0:12.12 [5] (0:12.12)
Average Speed [km/h]	46.4	66.4	63.2	61.8	61.6	62.9	59.3
Top Speed [km/h]	65.2	68.4	64.6	63.4	62.8	63.3	61.2
Avg. Dist. to Rail [m]	8.2	2.8	2.6	1.8	1.9	2.6	4.1
Avg. Stride Freq. [Hz]	2.3	2.5	2.3	2.3	2.4	2.4	2.3
Avg. Stride Length [m]	5.6	7.6	7.5	7.4	7.4	7.2	7.1



Report Created: Wed 15 May 2024 15:58 GMT+10

[] Ranking at each section and finish

-:--- No data available at this section





Horse/Jockey Name	Surreal Ascot
Final Rank	4
Fastest Section Time (Section)	0:10.93 (Overall)
Top Speed [km/h] (Section)	66.9 (1200m)
Race State	Finished



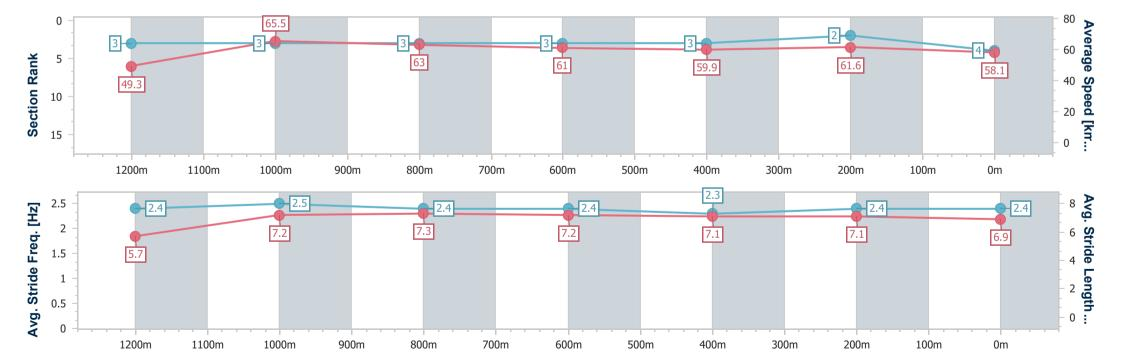
Race 6: GREAT NORTHERN Fillies and Mares BM65 Handicap - 1350m



15 May 2024 - 15:28

Track Rating: Good 4, Weather: Overcast, Rail Position: +4m Entire

Section	Overall	1200m	1000m	800m	600m	400m	200m
Section Times	1:21.26 [4] (0:10.93)	1:10.33 [3] (0:11.01)	0:59.32 [3] (0:11.45)	0:47.87 [3] (0:11.80)	0:36.07 [3] (0:12.00)	0:24.07 [3] (0:11.64)	0:12.43 [2] (0:12.43)
Average Speed [km/h]	49.3	65.5	63.0	61.0	59.9	61.6	58.1
Top Speed [km/h]	64.4	66.9	63.7	62.5	62.3	63.0	59.4
Avg. Dist. to Rail [m]	5.8	1.9	0.6	0.6	0.9	1.1	1.2
Avg. Stride Freq. [Hz]	2.4	2.5	2.4	2.4	2.3	2.4	2.4
Avg. Stride Length [m]	5.7	7.2	7.3	7.2	7.1	7.1	6.9



Report Created: Wed 15 May 2024 15:58 GMT+10

[] Ranking at each section and finish

-:--- No data available at this section

NA No data available



Page 8/20



Horse/Jockey Name	Pick Za Beans
Final Rank	5
Fastest Section Time (Section)	0:11.17 (1200m)
Top Speed [km/h] (Section)	66.2 (1200m)
Race State	Finished



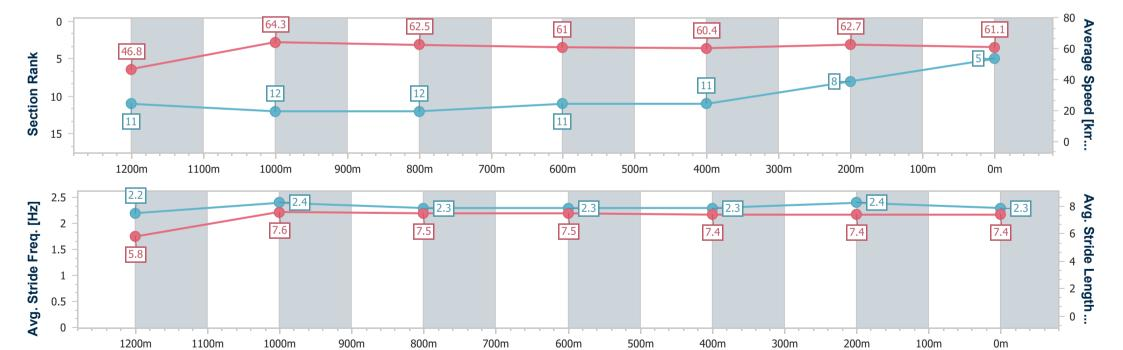
Race 6: GREAT NORTHERN Fillies and Mares BM65 Handicap - 1350m



15 May 2024 - 15:28

Track Rating: Good 4, Weather: Overcast, Rail Position: +4m Entire

Section	Overall	1200m	1000m	800m	600m	400m	200m
Section Times	1:21.26 [5] (0:11.61)	1:09.65 [11] (0:11.17)	0:58.48 [12] (0:11.52)	0:46.96 [12] (0:11.80)	0:35.16 [11] (0:11.90)	0:23.26 [11] (0:11.46)	0:11.80 [8] (0:11.80)
Average Speed [km/h]	46.8	64.3	62.5	61.0	60.4	62.7	61.1
Top Speed [km/h]	63.1	66.2	63.7	61.8	62.3	64.1	63.4
Avg. Dist. to Rail [m]	1.2	0.3	0.3	0.3	0.7	0.6	1.0
Avg. Stride Freq. [Hz]	2.2	2.4	2.3	2.3	2.3	2.4	2.3
Avg. Stride Length [m]	5.8	7.6	7.5	7.5	7.4	7.4	7.4



Report Created: Wed 15 May 2024 15:58 GMT+10

[] Ranking at each section and finish

-:--- No data available at this section





Horse/Jockey Name	Akemi
Final Rank	6
Fastest Section Time (Section)	0:11.14 (Overall)
Top Speed [km/h] (Section)	66.3 (1200m)
Pace State	Finished



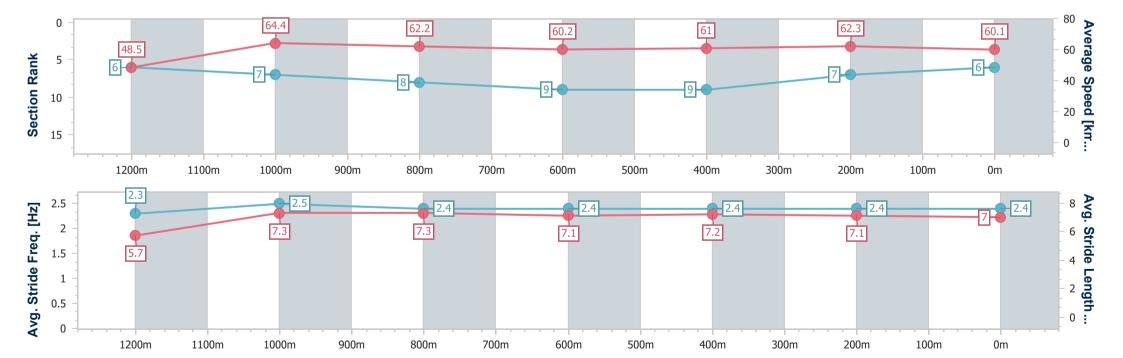
Race 6: GREAT NORTHERN Fillies and Mares BM65 Handicap - 1350m



15 May 2024 - 15:28

Track Rating: Good 4, Weather: Overcast, Rail Position: +4m Entire

Section	Overall	1200m	1000m	800m	600m	400m	200m
Section Times	1:21.41 [6] (0:11.14)	1:10.27 [6] (0:11.22)	0:59.05 [7] (0:11.65)	0:47.40 [8] (0:11.98)	0:35.42 [9] (0:11.85)	0:23.57 [9] (0:11.60)	0:11.97 [7] (0:11.97)
Average Speed [km/h]	48.5	64.4	62.2	60.2	61.0	62.3	60.1
Top Speed [km/h]	66.1	66.3	64.6	62.1	62.4	63.8	62.6
Avg. Dist. to Rail [m]	6.9	2.3	2.1	0.9	0.7	2.1	3.8
Avg. Stride Freq. [Hz]	2.3	2.5	2.4	2.4	2.4	2.4	2.4
Avg. Stride Length [m]	5.7	7.3	7.3	7.1	7.2	7.1	7.0



Report Created: Wed 15 May 2024 15:58 GMT+10

[] Ranking at each section and finish

-:--- No data available at this section

NA No data available



Page 10/20



Horse/Jockey Name Dark Thinker Final Rank 7 Fastest Section Time (Section) 0:11.19 (1200m) Top Speed [km/h] (Section) 66.4 (1200m) Race State Finished



Ipswich QLD Professional

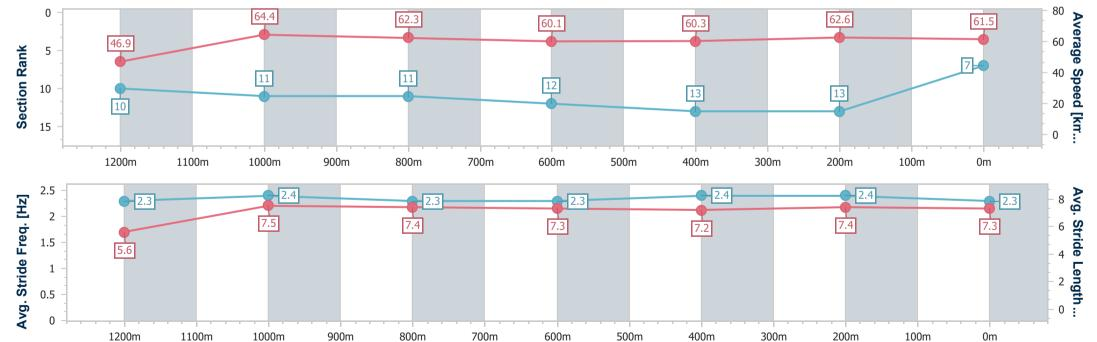
Race 6: GREAT NORTHERN Fillies and Mares BM65 Handicap - 1350m



15 May 2024 - 15:28

Track Rating: Good 4, Weather: Overcast, Rail Position: +4m Entire

Section	Overall	1200m	1000m	800m	600m	400m	200m
Section Times	1:21.45 [7] (0:11.52)	1:09.93 [10] (0:11.19)	0:58.74 [11] (0:11.58)	0:47.16 [11] (0:11.99)	0:35.17 [12] (0:11.94)	0:23.23 [13] (0:11.50)	0:11.73 [13] (0:11.73)
Average Speed [km/h]	46.9	64.4	62.3	60.1	60.3	62.6	61.5
Top Speed [km/h]	63.7	66.4	63.6	61.4	61.9	63.4	62.3
Avg. Dist. to Rail [m]	5.7	0.7	0.3	0.1	0.9	0.6	2.2
Avg. Stride Freq. [Hz]	2.3	2.4	2.3	2.3	2.4	2.4	2.3
Avg. Stride Length [m]	5.6	7.5	7.4	7.3	7.2	7.4	7.3



Report Created: Wed 15 May 2024 15:58 GMT+10

[] Ranking at each section and finish

-:--- No data available at this section





Horse/Jockey Name	Indented Head
Final Rank	8
Fastest Section Time (Section)	0:11.21 (Overall)
Top Speed [km/h] (Section)	67.0 (1200m)
Race State	Finished



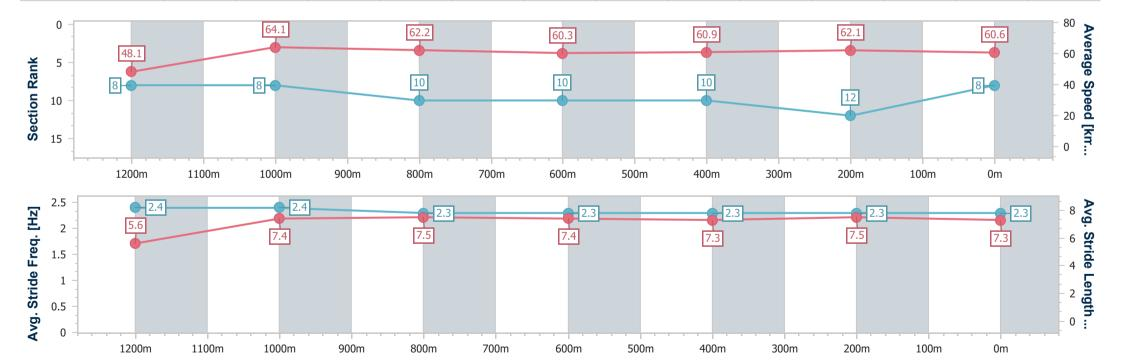
Race 6: GREAT NORTHERN Fillies and Mares BM65 Handicap - 1350m



15 May 2024 - 15:28

Track Rating: Good 4, Weather: Overcast, Rail Position: +4m Entire

Section	Overall	1200m	1000m	800m	600m	400m	200m
Section Times	1:21.51 [8] (0:11.21)	1:10.30 [8] (0:11.26)	0:59.04 [8] (0:11.64)	0:47.40 [10] (0:11.98)	0:35.42 [10] (0:11.87)	0:23.55 [10] (0:11.65)	0:11.90 [12] (0:11.90)
Average Speed [km/h]	48.1	64.1	62.2	60.3	60.9	62.1	60.6
Top Speed [km/h]	63.3	67.0	64.0	62.4	62.2	62.5	61.9
Avg. Dist. to Rail [m]	3.4	1.8	1.5	1.2	0.7	2.0	5.3
Avg. Stride Freq. [Hz]	2.4	2.4	2.3	2.3	2.3	2.3	2.3
Avg. Stride Length [m]	5.6	7.4	7.5	7.4	7.3	7.5	7.3



Report Created: Wed 15 May 2024 15:58 GMT+10

[] Ranking at each section and finish

-:--- No data available at this section

NA No data available



Page 12/20



Horse/Jockey Name La Seule Final Rank 9 Fastest Section Time (Section) Top Speed [km/h] (Section) Race State La Seule 6:1.14 (1200m) Finished



Ipswich QLD Professional

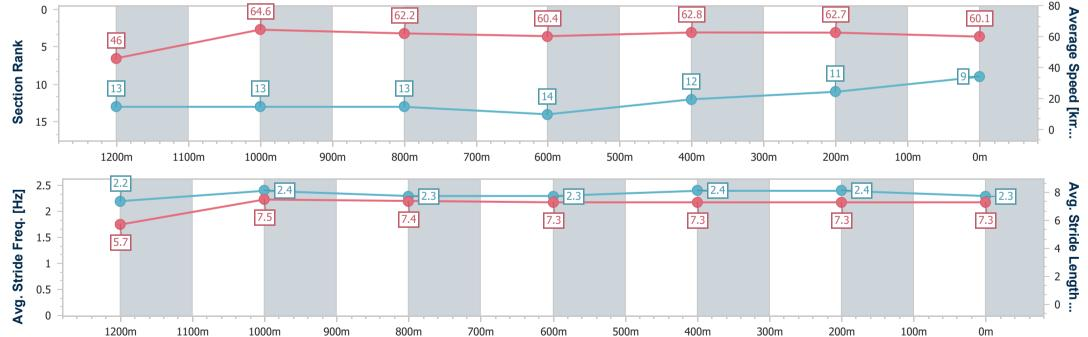
Race 6: GREAT NORTHERN Fillies and Mares BM65 Handicap - 1350m



15 May 2024 - 15:28

Track Rating: Good 4, Weather: Overcast, Rail Position: +4m Entire

Section	Overall	1200m	1000m	800m	600m	400m	200m			
Section Times	1:21.54 [9] (0:11.80)	1:09.74 [13] (0:11.14)	0:58.60 [13] (0:11.64)	0:46.96 [13] (0:11.93)	0:35.03 [14] (0:11.50)	0:23.53 [12] (0:11.59)	0:11.94 [11] (0:11.94)			
Average Speed [km/h]	46.0	64.6	62.2	60.4	62.8	62.7	60.1			
Top Speed [km/h]	63.2	66.3	63.6	61.5	63.9	63.1	61.8			
Avg. Dist. to Rail [m]	2.4	1.0	1.4	0.4	0.9	3.5	6.3			
Avg. Stride Freq. [Hz]	2.2	2.4	2.3	2.3	2.4	2.4	2.3			
Avg. Stride Length [m]	5.7	7.5	7.4	7.3	7.3	7.3	7.3			
0		212								



Report Created: Wed 15 May 2024 15:58 GMT+10

[] Ranking at each section and finish

-:--- No data available at this section





Horse/Jockey Name Grecian Lass Final Rank 10 Fastest Section Time (Section) 0:11.06 (Overall) Top Speed [km/h] (Section) 66.5 (1200m) Race State Finished



Ipswich QLD Professional

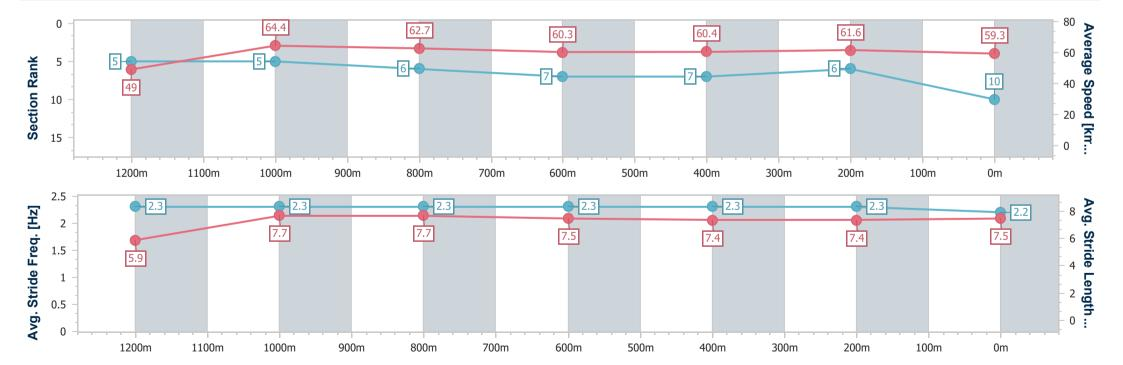
Race 6: GREAT NORTHERN Fillies and Mares BM65 Handicap - 1350m



15 May 2024 - 15:28

Track Rating: Good 4, Weather: Overcast, Rail Position: +4m Entire

Section	Overall	1200m	1000m	800m	600m	400m	200m
Section Times	1:21.54 [10] (0:11.06)	1:10.48 [5] (0:11.17)	0:59.31 [5] (0:11.58)	0:47.73 [6] (0:11.95)	0:35.78 [7] (0:11.93)	0:23.85 [7] (0:11.74)	0:12.11 [6] (0:12.11)
Average Speed [km/h]	49.0	64.4	62.7	60.3	60.4	61.6	59.3
Top Speed [km/h]	65.5	66.5	64.0	62.5	62.4	62.5	61.7
Avg. Dist. to Rail [m]	8.2	3.0	2.2	0.8	0.4	1.9	3.7
Avg. Stride Freq. [Hz]	2.3	2.3	2.3	2.3	2.3	2.3	2.2
Avg. Stride Length [m]	5.9	7.7	7.7	7.5	7.4	7.4	7.5



Report Created: Wed 15 May 2024 15:58 GMT+10

[] Ranking at each section and finish

-:--.- No data available at this section







Ipswich QLD Professional

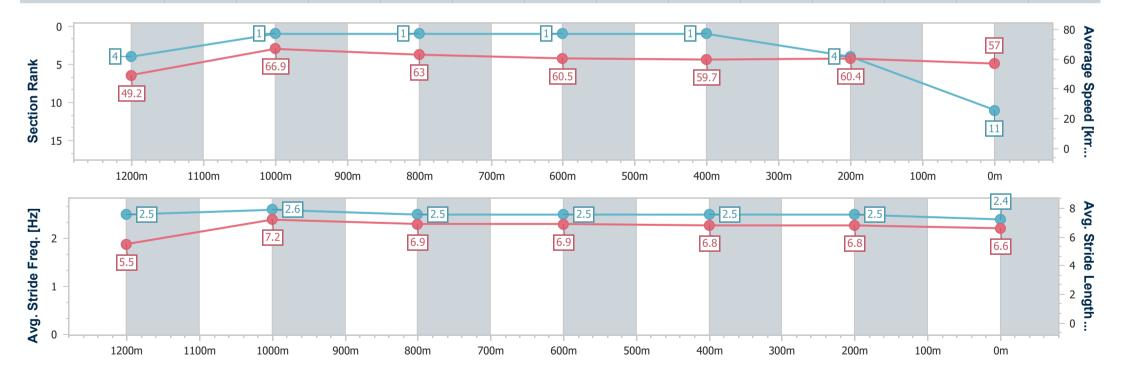
Race 6: GREAT NORTHERN Fillies and Mares BM65 Handicap - 1350m



15 May 2024 - 15:28

Track Rating: Good 4, Weather: Overcast, Rail Position: +4m Entire

Section	Overall	1200m	1000m	800m	600m	400m	200m
Section Times	1:21.56 [11] (0:10.94)	1:10.62 [4] (0:10.81)	0:59.81 [1] (0:11.39)	0:48.42 [1] (0:11.89)	0:36.53 [1] (0:12.01)	0:24.52 [1] (0:11.85)	0:12.67 [4] (0:12.67)
Average Speed [km/h]	49.2	66.9	63.0	60.5	59.7	60.4	57.0
Top Speed [km/h]	69.1	69.4	64.8	62.7	61.3	61.5	59.3
Avg. Dist. to Rail [m]	9.0	1.6	0.2	0.7	1.0	1.0	0.5
Avg. Stride Freq. [Hz]	2.5	2.6	2.5	2.5	2.5	2.5	2.4
Avg. Stride Length [m]	5.5	7.2	6.9	6.9	6.8	6.8	6.6



Report Created: Wed 15 May 2024 15:58 GMT+10

[] Ranking at each section and finish

-:--- No data available at this section

NA No data available



Page 15/20



Horse/Jockey Name Chayse 'N' Adam Final Rank 12 Fastest Section Time (Section) 0:11.25 (Overall) Top Speed [km/h] (Section) 66.4 (1200m) Race State Finished



Ipswich QLD Professional

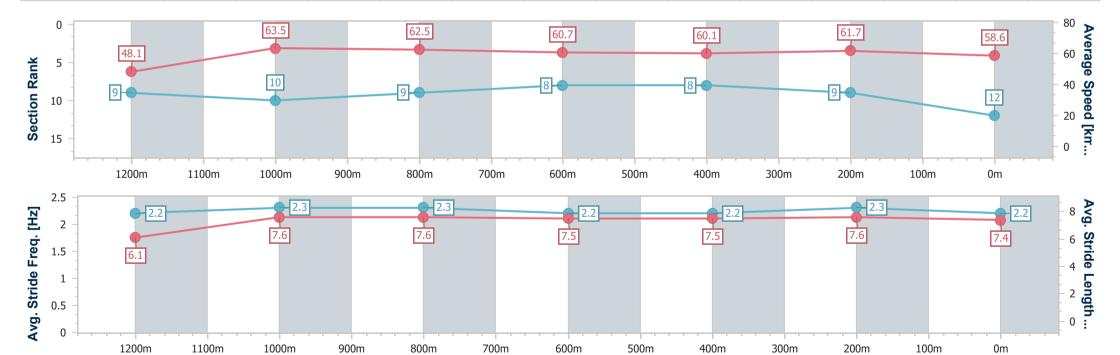
Race 6: GREAT NORTHERN Fillies and Mares BM65 Handicap - 1350m



15 May 2024 - 15:28

Track Rating: Good 4, Weather: Overcast, Rail Position: +4m Entire

Section	Overall	1200m	1000m	800m	600m	400m	200m
Section Times	1:21.70 [12] (0:11.25)	1:10.45 [9] (0:11.30)	0:59.15 [10] (0:11.54)	0:47.61 [9] (0:11.82)	0:35.79 [8] (0:11.92)	0:23.87 [8] (0:11.63)	0:12.24 [9] (0:12.24)
Average Speed [km/h]	48.1	63.5	62.5	60.7	60.1	61.7	58.6
Top Speed [km/h]	63.8	66.4	63.6	62.2	61.5	62.0	61.7
Avg. Dist. to Rail [m]	0.8	0.3	0.3	0.6	0.9	0.8	0.6
Avg. Stride Freq. [Hz]	2.2	2.3	2.3	2.2	2.2	2.3	2.2
Avg. Stride Length [m]	6.1	7.6	7.6	7.5	7.5	7.6	7.4



Report Created: Wed 15 May 2024 15:58 GMT+10

[] Ranking at each section and finish

-:--- No data available at this section

NA No data available



Page 16/20



Horse/Jockey Name	Bremerhaven
Final Rank	13
Fastest Section Time (Section)	0:10.86 (1200m)
Top Speed [km/h] (Section)	68.7 (1200m)
Race State	Finished



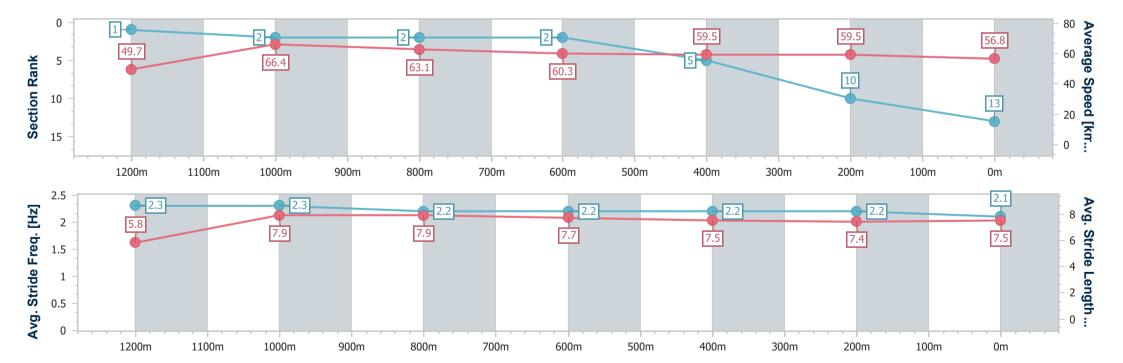
Race 6: GREAT NORTHERN Fillies and Mares BM65 Handicap - 1350m



15 May 2024 - 15:28

Track Rating: Good 4, Weather: Overcast, Rail Position: +4m Entire

Section	Overall	1200m	1000m	800m	600m	400m	200m
Section Times	1:22.14 [13] (0:10.90)	1:11.24 [1] (0:10.86)	1:00.38 [2] (0:11.47)	0:48.91 [2] (0:11.95)	0:36.96 [2] (0:12.11)	0:24.85 [5] (0:12.19)	0:12.66 [10] (0:12.66)
Average Speed [km/h]	49.7	66.4	63.1	60.3	59.5	59.5	56.8
Top Speed [km/h]	67.9	68.7	64.6	61.9	60.5	60.3	60.3
Avg. Dist. to Rail [m]	12.4	3.9	1.1	0.2	0.4	2.3	3.5
Avg. Stride Freq. [Hz]	2.3	2.3	2.2	2.2	2.2	2.2	2.1
Avg. Stride Length [m]	5.8	7.9	7.9	7.7	7.5	7.4	7.5



Report Created: Wed 15 May 2024 15:58 GMT+10

[] Ranking at each section and finish

-:--- No data available at this section

NA No data available



Page 17/20



Horse/Jockey Name	Final Selection
Final Rank	14
Fastest Section Time (Section)	0:11.08 (1200m)
Top Speed [km/h] (Section)	66.4 (1200m)
Race State	Finished

900m



Ipswich QLD Professional

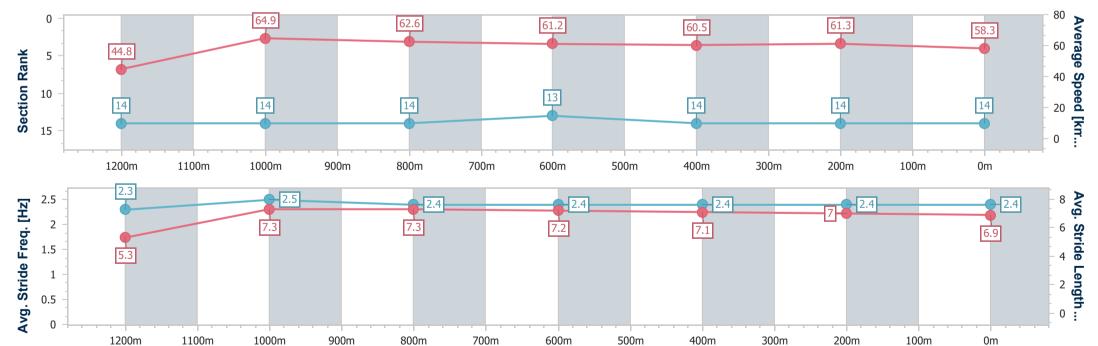
Race 6: GREAT NORTHERN Fillies and Mares BM65 Handicap -1350m



15 May 2024 - 15:28

Track Rating: Good 4, Weather: Overcast, Rail Position: +4m Entire

Section	Overall	1200m	1000m	800m	600m	400m	200m	
Section Times	1:22.28 [14] (0:12.06)	1:10.22 [14] (0:11.08)	0:59.14 [14] (0:11.51)	0:47.63 [14] (0:11.74)	0:35.89 [13] (0:11.87)	0:24.02 [14] (0:11.70)	0:12.32 [14] (0:12.32)	
Average Speed [km/h]	44.8	64.9	62.6	61.2	60.5	61.3	58.3	
Top Speed [km/h]	63.8	66.4	64.6	63.0	61.8	62.4	60.6	
Avg. Dist. to Rail [m]	2.9	0.3	0.3	0.9	0.8	1.1	0.3	
Avg. Stride Freq. [Hz]	2.3	2.5	2.4	2.4	2.4	2.4	2.4	
Avg. Stride Length [m]	5.3	7.3	7.3	7.2	7.1	7.0	6.9	



Report Created: Wed 15 May 2024 15:58 GMT+10

Ranking at each section and finish []

No data available at this section -:----

No data available NA



0m



Horse/Jockey Name Yes To Excess Final Rank 2147483647 Fastest Section Time (Section) Top Speed [km/h] (Section) Race State Pinal Rank 2147483647 0:22.76 (Overall) DidNotFinish



500m

400m

300m

200m


Ipswich QLD Professional

Race 6: GREAT NORTHERN Fillies and Mares BM65 Handicap - 1350m



15 May 2024 - 15:28

Track Rating: Good 4, Weather: Overcast, Rail Position: +4m Entire



600m

700m

800m

Report Created: Wed 15 May 2024 15:58 GMT+10

1100m

1000m

900m

[] Ranking at each section and finish

-:--- No data available at this section

1200m

No data available

NA



0m

Page 19/20

100m

Report Created: Wed 15 May 2024 15:58 GMT+10

Page 20/20

Ranking at each section and finish [] No data available at this section

No data available NA

-:--.--

